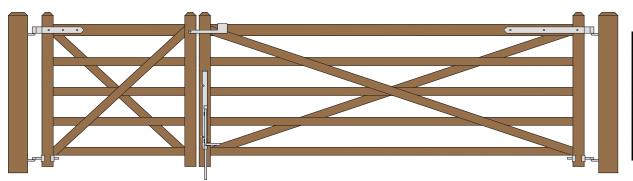


X RAIL GATE PLAN Double Gate Configuration

4' & 10' wide by 48" tall gates - hung between the posts - using Central Eye Hinges (Product Code #8312).

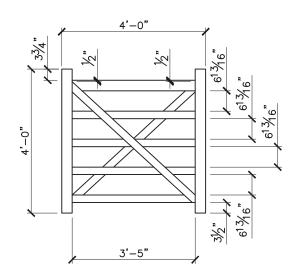


Distance between gate and hinge post	Α
Width of Left Gate	В
Distance between gates	С
Width of Right Gate	D
Distance between gate and hinge post	Е
Total distance between posts	F

HARDWARE REQUIRED											
Finish Options Available	Galvanized Finish	Black Powder Coat over Galvanized Finish									
Plan Specified Required Hardware						Control Frontings Advantages					
	1 of 8312-\$122 and 1 of 8312-\$242	1 of 8312-S12P and 1 of 8312-S24P		Central Eye Hinge Advantages Opens both ways 100 degrees.							
Both Sets Include: All fasteners are included with	(0012 042 01 0012 0401)					Incredible amount of adjustment. Easy operation. Very strong.					
hardware	two adjustable bottom gate fitting (82	250-002 or 8250-00P)	very shorig.								
	four 12" adjustable gate pin (8801-122 or 8801-12P)										
Vertical Cane Bolt(s)	1 of 5000-242	1 of 5000-24SP	0	Dimensions (feet and inches)							
Central Latch Options			Α	В	С	D	Е	F			
Throw Over Gate Loop(shown)	4200-032	4200-03SP	4.5"	4'	1"	10'	4.5"	14' - 10"			
Slide Bolt Latch	5002-L122	5002-L12SP	4.5"	4'	1"	10'	4.5"	14' - 10"			
Lumber Required											
Posts	2 of 8' x 6" x 6" (usually dressed out a	t 5.5" x 5.5")									
Rails	3 of 8' x 1" x 5.5" and 5 of 10' x 1" x 5.5"			Rails, Stiles (uprights) and Diagonals							
Stiles	4 of 8' x 1" x 5.5"		made from full 1" thick lumber (commonly sold as decking lumber)								
Diagonals	1 of 8' x 1" x 5.5" and 1 of 12' x 1" x 5.5"			or 1" rough cut lumber (4/4).							
Filler Blocks	use off cuts from above										
Fasteners Required for Gate Construction											
2 of FP-X Rail - Fastener Pack for "X" Rail Gate Build (Each pack includes 40 of 1.75" wood screws, 16 of 3.5" and 6 of 2.5" HDG carriage bolts, nuts and washers)											



4' 'X' RAIL GATE



GATE DIMENSIONS

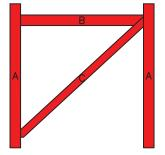
PROPERTY OF:



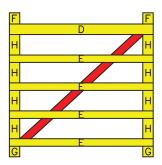
PRODUCT DESCRIPTION:

4' 'X' RAIL GATE

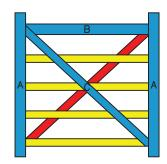
ALL DIMENSIONS ±0.125"



FIRST LAYER

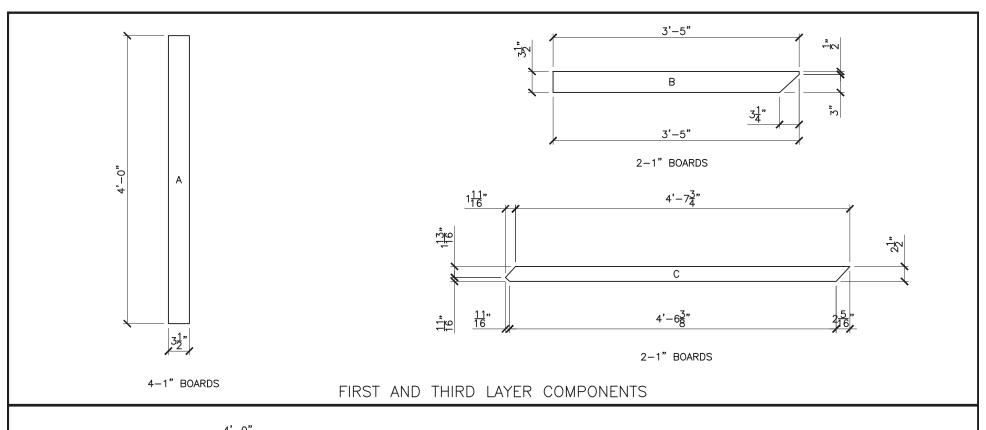


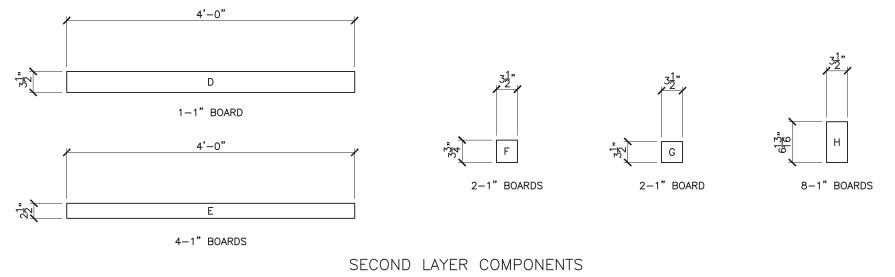
SECOND LAYER



THIRD LAYER

BUILDING STEPS





SNUG COTTAGE

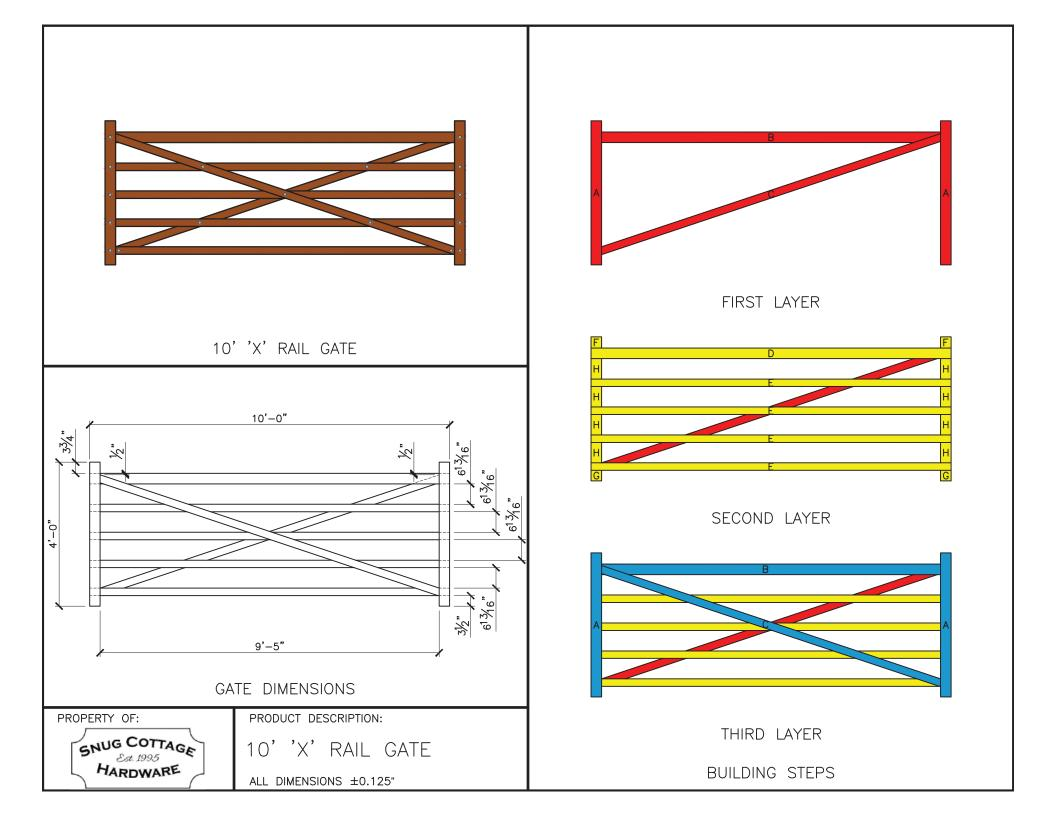
SAL 1995

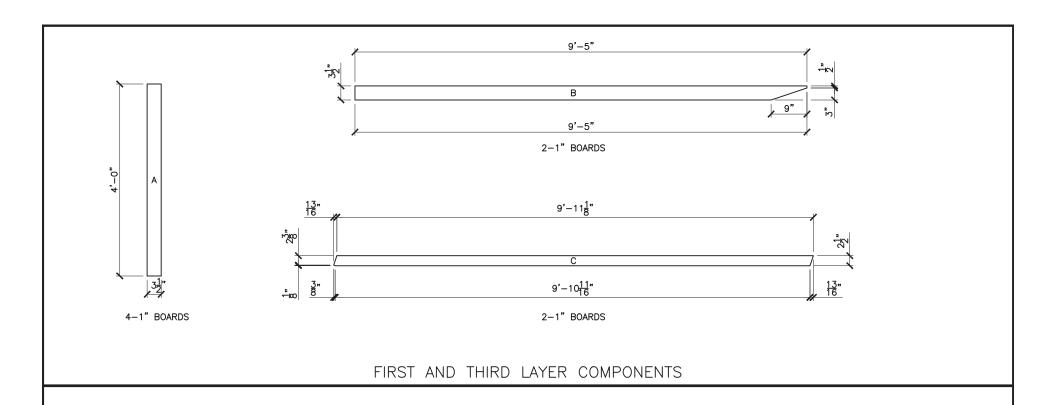
HARDWARE

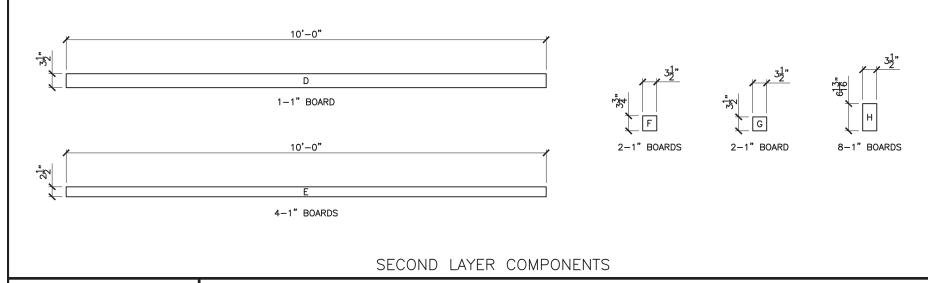
PRODUCT DESCRIPTION:

4' 'X' RAIL GATE COMPONENTS

ALL DIMENSIONS ±0.125"







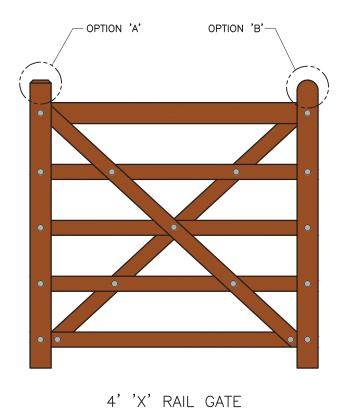
PROPERTY OF:

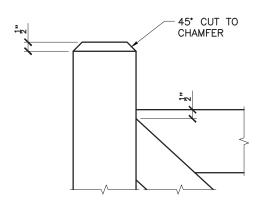


PRODUCT DESCRIPTION:

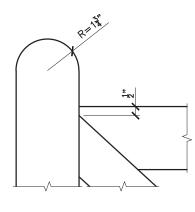
10' 'X' RAIL GATE COMPONENTS

ALL DIMENSIONS ±0.125"





OPTION 'A'



OPTION 'B'

PROPERTY OF:



PRODUCT DESCRIPTION:

TOP RAIL AND STILE DETAIL

ALL DIMENSIONS ±0.125"