


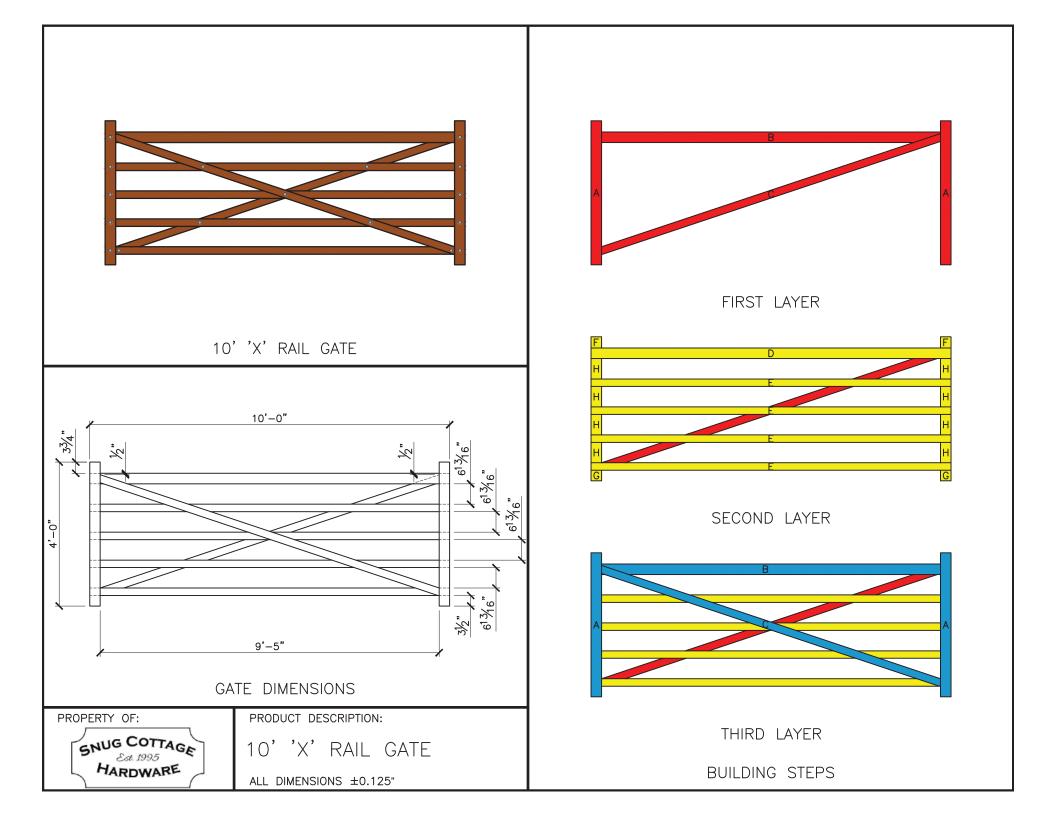
X RAIL GATE PLAN Single Gate Configuration

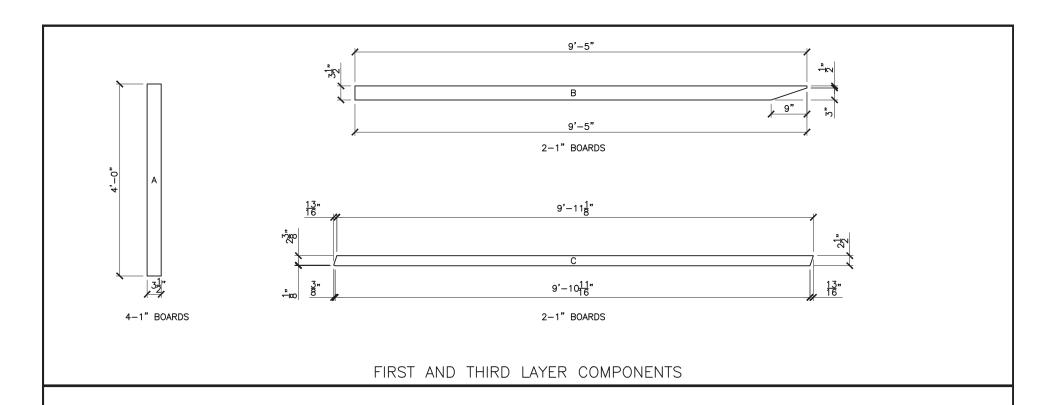
10' wide by 48" tall gate - hung between the posts - using Central Eye Hinges (Product Code #8312).

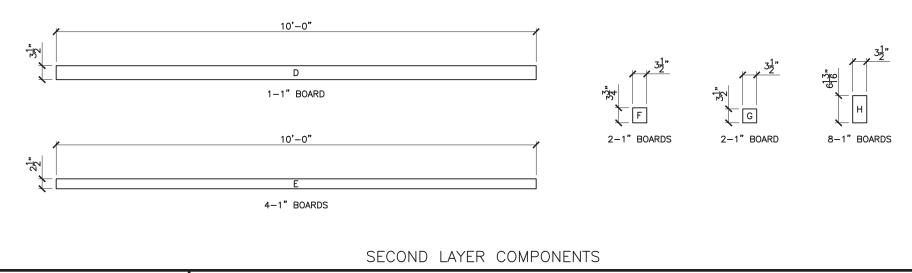


Distance between latch post and gate	Α
Width of Gate	В
Distance between gate and hinge post	С
Total distance between posts	D

		HARDWARE REQUIRED					
Finish Options Available	Galvanized Finish	Black Powder Coat over Galvanized Finish					
Plan Specified Hinge Set				Central Eye Hinge Advantages Opens both ways 100 degrees.			
Each Set Includes:	8312-\$242	8312-S24P		Incredible amount of adjustment.			
	one 24 inch double strap (8312-542 or 8312-54SP)			Easy operation. Very strong.			
(All fasteners are included with	one adjustable bottom gate fitting (8250-002 or 8250-00P)		. Gry sirerigi				
hardware)	two 12" adjustable gate pins (88	01-122 or 8801-12P)	Dimensions (feet and inches)				
		Latch Options	А	В	С	D	
Irish Gate Latch (shown)	8328-002	8328-00SP	1"	10'	4.5"	10' - 5.5"	
Quick Catch	4100-3\$\$	4100-3BSS	1.5"	10'	4.5"	10'-6"	
Spring Latch	8327-002	8327-00P	4''	10'	4.5''	10' - 8.5''	
Slide Bolt Latch	5002-L122	5002-L12SP	1"	10'	4.5"	10' - 5.5"	
		Optional Gate Holdback	A may	ans of ke	oning o	ata anan	
Heavy Duty Cabin Hook	4270-122	4270-12SP	Ame	A means of keeping gate oper			
		Lumber Required					
Posts	2 of 8' x 6" x 6" (usually dressed out at 5.5" x 5.5")			Rails, Stiles (uprights) and Diagonals made from full 1" thick by 5.5" wide lumber (commonly sold as decking lumber) or 1"			
Rails	5 of 10' x 1" x 5.5"						
Stiles	2 of 8' x 1" x 5.5"						
Diagonals	1 of 12' x 1" x 5.5"		rough cut lumber (4/4).				
Filler Blocks	use off cuts from above						
	Fasteners	Required for Gate Construction					
FP-X Rail- Fastener Pack for "X" R	ail Gate Build (Includes 40 of 1.75" w	ood screws, 16 of 3.5" and 6 of 2.5" HDG carriage bo	lts, nuts and	l washer	rs)		







PROPERTY OF:

SNUG COTTAGE

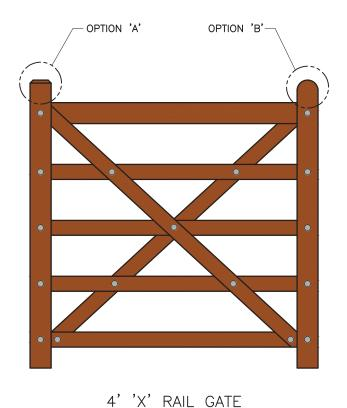
Est 1995

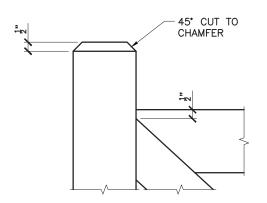
HARDWARE

PRODUCT DESCRIPTION:

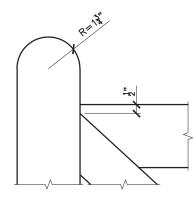
10' 'X' RAIL GATE COMPONENTS

ALL DIMENSIONS ±0.125"





OPTION 'A'



OPTION 'B'

PROPERTY OF:

SNUG COTTAGE Sat 1995 HARDWARE PRODUCT DESCRIPTION:

TOP RAIL AND STILE DETAIL

ALL DIMENSIONS ±0.125"