# Bufftech®

**Molded and Extruded Fence Products** 



# Bufftech®



	Page 4
Residential - Est. Cost per Lineal Foot Worksheet	Pages 5-7
Privacy Molded (6 ft. & 8 ft. wide)	
Allegheny® (4 ft. high x 8 ft. wide)	Dage 0
Allegheny (6 ft. high x 6 ft. wide)	
Allegheny (8 ft. high x 8 ft. wide)	-
Sherwood (4 ft. high x 8 ft. wide)	-
Sherwood (4 ft. high x 6 ft. wide)	-
Sherwood (8 ft. high x 8 ft. wide)	-
Fence Components and Accessories Molded	Pages 14-15
Privacy Extruded (6 ft. wide)	
Brookline Smooth (4 ft. high)	Page 16
Brookline Smooth (5 ft. high)	Page 17
Brookline Smooth (6 ft. high)	-
Brookline with CertaGrain Texture (4 ft. high)	-
Brookline with CertaGrain Texture (5 ft. high)	-
Brookline with CertaGrain Texture (6 ft. high)	Page 21
Privacy Extruded (8 ft. wide)	
Chesterfield (4 ft. high)	Page 22
Chesterfield with Lattice Accent (5 ft. high)	Page 23
Chesterfield (5 ft. high)	-
Chesterfield (6 ft. high)	
Chesterfield S Curve (6 ft. high)	-
Chesterfield Swoop (6 ft. high)	
Chesterfield Decorative Gates	-
Chesterfield with Lattice Accent (6 ft. high)	-
Chesterfield with Huntington Accent (6 ft. high)	-
Chesterfield with Victorian Accent (6 ft. high)	_
Chesterfield with Westminster Accent (6 ft. high)	-
Chesterfield with CertaGrain Texture (4 ft. high)	-
Chesterfield with CertaGrain Texture (5 ft. high)	
Chesterfield with CertaGrain Texture (6 ft. high)	
Chesterfield with CertaGrain Texture Concave	Page 36
Chesterfield with CertaGrain Texture Convex	Daga 77
(5-1/2-6 ft. high) Chesterfield with CertaGrain Texture Convex	Page 37
(6-6-1/2 ft. high)	Pago 78
Chesterfield with CertaGrain Texture S-Curve	-
Chesterfield with CertaGrain Texture Swoop	-
Chesterfield with CertaGrain Texture Gates	
Chesterfield with CertaGrain Texture and Spindle	
Accent (6 ft. high)	Page 42
Chesterfield with CertaGrain Texture with Victorian	Ŭ.
Accent (6 ft. high)	Page 43
Galveston (7 ft. high)	Page 44
Galveston (8 ft. high)	-
Galveston with Lattice Accent (8 ft. high)	_
Galveston with Victorian Accent (8 ft. high)	-
Galveston with CertaGrain Texture (7 ft. high)	
Galveston with CertaGrain Texture (8 ft. high)	-
New Lexington (48" high)	_
New Levington (60" high)	
New Lexington (60" high)	
New Lexington (72" high)	-
New Lexington (72" high)	Page 53
New Lexington (72" high) New Lexington S Curve (72" high) New Lexington Swoop (72"high)	Page 53 Page 54
New Lexington (72" high)	Page 53Page 54Page 55
New Lexington (72" high)  New Lexington S Curve (72" high)  New Lexington Swoop (72"high)  New Lexington with Lattice Accent (72" high)  New Lexington with Victorian Accent (72" high)	Page 53Page 54Page 55
New Lexington (72" high)	Page 53 Page 54 Page 55 Page 56
New Lexington (72" high)	Page 53 Page 54 Page 55 Page 56 Page 57
New Lexington (72" high)	Page 53 Page 54 Page 55 Page 56 Page 57 Page 57
New Lexington (72" high)	Page 53 Page 54 Page 55 Page 56 Page 57 Page 57 Page 58 Page 59
New Lexington (72" high)	Page 53 Page 54 Page 55 Page 56 Page 57 Page 57 Page 58 Page 59
New Lexington (72" high)	Page 53 Page 54 Page 55 Page 56 Page 57 Page 58 Page 59 Page 60 Page 61
New Lexington (72" high)	Page 53 Page 54 Page 55 Page 56 Page 57 Page 58 Page 59 Page 60 Page 61 Page 62
New Lexington (72" high)	Page 53 Page 54 Page 55 Page 56 Page 57 Page 58 Page 59 Page 60 Page 61 Page 62 Page 63
New Lexington (72" high)	Page 53 Page 54 Page 55 Page 56 Page 57 Page 58 Page 59 Page 60 Page 61 Page 62 Page 63 Page 64
New Lexington (72" high)	Page 53 Page 54 Page 55 Page 56 Page 57 Page 58 Page 59 Page 60 Page 61 Page 62 Page 63 Page 64 Page 65
New Lexington (72" high)	Page 53 Page 54 Page 55 Page 56 Page 57 Page 58 Page 59 Page 60 Page 61 Page 62 Page 63 Page 64 Page 65 Page 66
New Lexington (72" high)	Page 53 Page 54 Page 55 Page 56 Page 57 Page 58 Page 59 Page 60 Page 61 Page 62 Page 63 Page 64 Page 65 Page 66

	porary Extruded (8 ft. wide)	Dage (
	aron (4 ft. high)	_
	aron (5 ft. high) aron (6 ft. high)	_
	aron with Select Cedar Texture (4 ft. high)	_
	aron with Select Cedar Texture (5 ft. high)	
	aron with Select Cedar Texture (6 ft. high)	
С	ountess (4 ft. high)	Page 7
С	ountess (5 ft. high)	Page 7
С	ountess (6 ft. high)	Page 7
Pi	inceton (4 ft. high)	Page 7
	inceton (5 ft. high)	-
	inceton (6 ft. high)	-
	ctorian (4 ft. high)	-
	ctorian (5 ft. high)	-
	ctorian (6 ft. high)	Page 8
	<b>Extruded</b> (8 ft. wide) anchester (3 ft. high)	Dago 9
	anchester (3 ft. high)anchester (4 ft. high)	_
	anchester Concave (3 ft. high)	_
	anchester Concave (4 ft. high)	_
	nal Extruded	
	t (6 ft. wide)	
	ape Cod (3 ft. high)	Page 8
	ape Cod (4 ft. high)	_
	ape Cod Concave (3 ft. high)	_
C	ape Cod Concave (4 ft. high)	Page
Picke	t (8 ft. wide)	
	anbury (4 ft. high)	Page 9
	anbury Concave (4 ft. high)	-
D	anbury with Select Cedar Texture (4 ft. high)	Page S
D	anbury Concave with Select Cedar Texture (4 ft. high)	Page 9
R	othbury (4 ft. high)	Page 9
R	othbury Concave (4 ft. high)	Page 9
ate Ap	plications Extruded	Page 9
ost & I	Rail Extruded	
2	Rail Fence	Page 9
3	Rail Fence	Page 10
4	Rail Fence	Page 10
С	rossbuck	Page 10
2	Rail Fence with CertaGrain Texture	Page 10
	Rail Fence with CertaGrain Texture	_
	Rail Fence with CertaGrain Texture	
	Rail Fence with CertaGrain Texture White	
	Rail Fence with CertaGrain Texture White	_
	Rail Fence with CertaGrain Texture White	_
P	ost & Rail Truckload Calculations	Page 10
ence C	components and Accessories Extruded	Pages 110-1
М	ounting Brackets	Page 1
ulk Co	mponents - Pallet Quantities Extruded	Pages 1
ost Ro	uting Template Kits	Pages 115-1
	(6, 8 and 10 ft. wide)	
-	, ,	Dage 1
	efore You Beginngston Flat (3 ft. high)	_
	9 ,	_
K		raye 1
K	ngston Stair/Step (3 ft. high)	
K K K	ngston Flat (3.5 ft. high)	Page 12
K K K	ngston Flat (3.5 ft. high) ngston Stair/Step (3.5 ft. high)	Page 12 Page 1
Ki Ki Ki	ngston Flat (3.5 ft. high) ngston Stair/Step (3.5 ft. high) xford Flat (3 ft. high)	Page 12 Page 1 Page 12
Ki Ki Ki O	ngston Flat (3.5 ft. high) ngston Stair/Step (3.5 ft. high) xford Flat (3 ft. high) xford Stair/Step (3 ft. high)	Page 12 Page 1 Page 12 Page 12
K K K O O	ngston Flat (3.5 ft. high) ngston Stair/Step (3.5 ft. high) xford Flat (3 ft. high) xford Stair/Step (3 ft. high) xford Flat (3.5 ft. high)	Page 12 Page 1 Page 12 Page 12 Page 12
K K K O O	ngston Flat (3.5 ft. high)	Page 12 Page 1 Page 12 Page 12 Page 12
K K K O O O O	ngston Flat (3.5 ft. high)	Page 12Page 1Page 12Page 12Page 12Page 12
K K K O O O O	ngston Flat (3.5 ft. high)	Page 12Page 1Page 12Page 12Page 12Page 12
K K K O O O orch P	ngston Flat (3.5 ft. high)	Page 12
K K K O O O orch P andrai	ngston Flat (3.5 ft. high)	Page 12
K K K O O Orch F andrai	ngston Flat (3.5 ft. high)	Page 12

## Estimated Material Cost Per Lineal Foot Worksheet

#### You Should Know

This is a guideline only. It should be used as a reference and as an aid in selling Bufftech fence.

#### Formula

- For Residential fence styles, select post installation method.
   Estimate lineal footage cost of that installation method = A.
- A x total length of fence needed (include gate area if using kit).
  Round lineal footage up to the nearest full section based upon either
  6' or 8' centers (center depends on style of fence) = B.

  Example: 100' (13 full sections plus 2' 6" remains) on 8' center is rounded to 105'
  (14 full sections).
- 3. B + cost of gate(s) = C.
- C = Estimated cost of material.
   Be sure to add an ending post and any gate posts required.

#### Post & Rail Fence Estimated Price Per Foot

The following is a guide for approximate MATERIAL COST per lineal foot of Bufftech Fence.

(Based on rails, 5 in. x 5 in. posts, internal post caps and lock rings needed to build fence on 8 ft. centers — 6 ft. centers for blend colors — you will need to add an ending post and any gates required.)

	2 Rail (68 in. Post)	<u> 3 Rail (84 in. Post)</u>	<u>4 Rail (96 in. Post)</u>
Top Rail Height:	36"	54"	60"
1-1/2" x 5-1/2" Ribbed Rails	\$ per ft.	\$ per ft.	\$ per ft.
2" x 6" Ribbed Rails 2" x 6" with CertaGrain Texture	-	\$ per ft.	\$ per ft.
(Arctic Blend, Brazilian Blend,			
Sierra Blend, Weathered Blend)	\$ per ft.	\$ per ft.	\$ per ft.
1-1/2" x 5-1/2" with CertaGrain Texture	\$ per ft.	\$ per ft.	\$ per ft.
	C	crossbuck (84 in. Pos	c+)
Top Rail Height:	<u>S</u>	54"	<u>31)</u>
1-1/2" x 5-1/2" Ribbed Top & Bottom Rails			
1-1/2" x 5-1/2" Ribbed Cross Rails		\$ per ft.	
Gate Kits (Large or Small Rail):	2 Rail	3 Rail	4 Rail
8 ft. Width	\$	\$	\$
Small Rail with CertaGrain Texture Large Rail with CertaGrain Texture	\$ \$	\$	\$ \$
Large Nan With Certa Grain Texture	Ψ	Ψ	Ψ
		<u>Crossbuck</u>	
8 ft. Width		\$	

Look for these icons throughout the brochure on products that meet special performance requirements.



#### WINDZONE<sup>™</sup> PERFORMANCE

Miami-Dade County-approved NOA for exceptional performance in high wind conditions. To comply with Windzone Performance, additional items are needed for installation.

NOA # 20-0303.02 expires 03/13/2024 NOA # 20-0303.01 expires 04/04/2023 (molded)



#### MEETS POOL CODE

Styles that meet most local building codes for use around pools (applies to 4', 5' and 6' heights only). Check with your local building code official as local codes may vary.

#### Residential Fence Estimated Price Per Foot Worksheet

THE FOLLOWING IS A GUIDE FOR APPROXIMATE MATERIAL COST PER LINEAL FOOT OF BUFFTECH FENCE. ESTIMATED PRICE PER FOOT - BASED ON (1) IN-GROUND POST, (1) UNASSEMBLED FENCE SECTION, (1) FLAT CAP (GOTHIC CAP USED WHERE NOTED). DIVIDED BY 8 FOR 8' CENTER SECTIONS & DIVIDED BY 6 FOR 6' CENTER SECTIONS.

RESIDENTIAL FENCE STYLE	FENCE HEIGHT					
_	3′	4′	5′	6′	7'	8′
PRIVACY (6' CENTERS)						
ALLEGHENY*						
BEIGE GRANITE, BLACK GRANITE, BROWN GRANITE, DARK BROWN GRANITE, GRAY GRANITE)	-	_	_	\$	_	_
HERWOOD						
BLACK OAK, GOLD CEDAR, NANTUCKET GRAY, ED CEDAR, WALNUT BROWN)	_	_	_	\$	_	_
ROOKLINE ALMOND, CLAY, WHITE)	_	\$	\$	\$	_	_
BROOKLINE WITH CERTAGRAIN TEXTURE		¢.	¢.	r.		
ARCTIC BLEND, BRAZILIAN BLEND, SIERRA BLEND, VEATHERED BLEND)	_	\$	\$	\$	_	
RIVACY (8' CENTERS)						
ALLEGHENY						
BEIGE GRANITE, BLACK GRANITE, BROWN GRANITE, ARK BROWN GRANITE, GRAY GRANITE)	_	\$	_	_	_	\$
SHERWOOD		<b>.</b>				<b>.</b>
BLACK OAK, GOLD CEDAR, NANTUCKET GRAY, ED CEDAR, WALNUT BROWN)		\$	_	_	_	\$
HESTERFIELD			_			
ALMOND, CLAY, GREY, WHITE - 4' WHITE AND ALMOND ONLY, GREY 'ONLY)	_	\$	\$	\$	_	_
HESTERFIELD WITH LATTICE ACCENT ALMOND, WHITE)	_	_	\$	\$	_	_
CHESTERFIELD WITH HUNTINGTON ACCENT ALMOND, WHITE)	_	_	_	\$	_	_
CHESTERFIELD WITH VICTORIAN ACCENT						
ALMOND, WHITE)	_	_	_	\$	_	_
CHESTERFIELD WITH WESTMINSTER ACCENT WHITE)	_	_	_	\$	_	_
CHESTERFIELD WITH CERTAGRAIN TEXTURE						
ALMOND, ARBOR BLEND, ARCTIC BLEND, BRAZILIAN BLEND, CLAY, FRONTIER BLEND, SIERRA BLEND, TIMBER BLEND, WEATHERED BLEND, WHITE)	_	\$	\$	\$	-	-
CHESTERFIELD WITH CERTAGRAIN TEXTURE - CONCAVE						
ARCTIC BLEND, BRAZILIAN BLEND, SIERRA BLEND, VEATHERED BLEND)	-	_	_	\$	_	_
CHESTERFIELD WITH CERTAGRAIN TEXTURE - CONVEX						
ARCTIC BLEND, BRAZILIAN BLEND, SIERRA BLEND, VEATHERED BLEND)	_	_	_	\$	_	_
CHESTERFIELD WITH CERTAGRAIN TEXTURE VICTORIAN ACCENT				<b>d</b>		
ALMOND, ARCTIC BLEND, BRAZILIAN BLEND, CLAY, SIERRA BLEND, WEATHERED BLEND, WHITE)	_	_	_	\$	_	_
CHESTERFIELD WITH CERTAGRAIN TEXTURE AND SPINDLE ACCENT						
ARCTIC BLEND, BRAZILIAN BLEND, CLAY, SIERRA BLEND, WEATHERED BLEND, WHITE)	_	_	_	\$	_	_
SALVESTON	_	_	_	_	\$	\$_
ALMOND, WHITE)						
SALVESTON WITH LATTICE ACCENT	_	_	_	_	_	\$
ALMOND, WHITE)						

#### Residential Fence Estimated Price Per Foot Worksheet

THE FOLLOWING IS A GUIDE FOR APPROXIMATE MATERIAL COST PER LINEAL FOOT OF BUFFTECH FENCE. ESTIMATED PRICE PER FOOT - BASED ON (1) IN-GROUND POST, (1) UNASSEMBLED FENCE SECTION, (1) FLAT CAP (GOTHIC CAP USED WHERE NOTED). DIVIDED BY 8 FOR 8' CENTER SECTIONS & DIVIDED BY 6 FOR 6' CENTER SECTIONS.

RESIDENTIAL FENCE STYLE	FENCE HEIGHT					
	3′	4′	5′	6′	7'	8′
PRIVACY (8' CENTERS)						
GALVESTON WITH VICTORIAN ACCENT (ALMOND, WHITE)	-	_	_	_	_	\$
GALVESTON WITH CERTAGRAIN TEXTURE  (ARBOR BLEND, ARCTIC BLEND, BRAZILIAN BLEND, CLAY, FRONTIER BLEND, SIERRA BLEND, WEATHERED BLEND)	_	_	_	_	\$	\$
NEW LEXINGTON (ALMOND, WHITE)	-	\$	\$	\$	_	_
NEW LEXINGTON WITH LATTICE ACCENT (ALMOND, WHITE)	_	_	_	\$	_	_
NEW LEXINGTON WITH VICTORIAN ACCENT (ALMOND, WHITE)	_	_	_	\$	_	_
SEMI-PRIVACY (8' CENTERS)						
BREEZEWOOD WITH SELECT CEDAR TEXTURE (ALMOND, ARCTIC BLEND, BRAZILIAN BLEND, CLAY, SIERRA BLEND, WEATHERED BLEND, WHITE)	_	\$	\$	\$	_	_
COLUMBIA (WHITE)	-	_	_	\$	_	_
IMPERIAL (ALMOND, CLAY, WHITE)	_	\$	\$	\$	_	_
IMPERIAL WITH SELECT CEDAR TEXTURE  (ALMOND, ARBOR BLEND, ARCTIC BLEND, BRAZILIAN BLEND, CLAY, FRONTIER BLEND, SIERRA BLEND, TIMBER BLEND, WEATHERED BLEND, WHITE)	_	\$	\$	\$	-	_
MILLBROOK (WHITE)	_	_	\$	\$	_	_
CONTEMPORARY (8' CENTERS)						
BARON (ALMOND, CLAY, WHITE)	-	\$	\$	\$	_	-
BARON WITH SELECT CEDAR TEXTURE  (ALMOND, ARBOR BLEND, ARCTIC BLEND, BRAZILIAN BLEND, CLAY FRONTIER BLEND, SIERRA BLEND, TIMBER BLEND, WEATHERED BLEND, WHITE)	_	\$	\$	\$	_	_
COUNTESS (ALMOND, WHITE)	_	\$	\$	\$	_	_
PRINCETON (ALMOND, WHITE)	_	\$	\$	\$	_	_
VICTORIAN (ALMOND, WHITE)	_	\$	\$	\$	_	_

## Residential Fence Estimated Price Per Foot Worksheet

THE FOLLOWING IS A GUIDE FOR APPROXIMATE MATERIAL COST PER LINEAL FOOT OF BUFFTECH FENCE. ESTIMATED PRICE PER FOOT - BASED ON (1) IN-GROUND POST, (1) UNASSEMBLED FENCE SECTION, (1) FLAT CAP (GOTHIC CAP USED WHERE NOTED). DIVIDED BY 8 FOR 8' CENTER SECTIONS & DIVIDED BY 6 FOR 6' CENTER SECTIONS.

RESIDENTIAL FENCE STYLE	FENCE HEIGHT					
	3′	4′	5′	6′	7′	
CLASSIC (8' CENTERS)						
MANCHESTER (ALMOND, WHITE)	\$	\$	_	_	_	
MANCHESTER CONCAVE (ALMOND, WHITE)	\$	\$	_	_	_	
TRADITIONAL (6' CENTERS)						
12 PICKET CAPE COD (WHITE)	\$	\$	_	-	_	
12 PICKET CAPE COD CONCAVE (WHITE)	\$	\$	_	-	-	
TRADITIONAL (8' CENTERS)						
15 PICKET DANBURY, ROTHBURY (8' CENTER) (ALMOND, CLAY*, WHITE)	_	\$	_	-	_	
15 PICKET CONCAVE DANBURY, ROTHBURY (ALMOND, CLAY*, WHITE)	_	\$	_	_	_	
15 PICKET DANBURY WITH SELECT CEDAR TEXTURE (ALMOND, ARBOR BLEND, ARCTIC BLEND, CLAY, SIERRA BLEND, WEATHERED BLEND, WHITE)	_	\$	_	_	_	
IS PICKET CONCAVE DANBURY WITH SELECT CEDAR TEXTURE (ALMOND, ARBOR BLEND, ARCTIC BLEND, CLAY, SIERRA BLEND, WEATHERED BLEND, WHITE)	_	\$	-	_	-	
* Rothbury not available in Clay						

#### PORCH RAILING SYSTEM (PRICE PER FOOT USING BLANK POST & RAIL MOUNT BRACKET KIT)

STYLE	RAILING HEIGHT: PICKET STYLE:	3′ ALUM.	3-1/2′ ALUM.	3' 1-1/2" SQ.	3′ 1-1/2″ SQ.	3' BALUSTER	3-1/2' 1-1/2" SQ.
KINGSTON							
(ALMOND, CLAY, WHITE)							
6' CENTERS		\$	\$	\$	\$	\$	_
8' CENTERS		\$	\$	\$	\$	\$	_
10' CENTERS				\$	\$	_	_

#### RAILING SYSTEM (PRICE PER FOOT USING ABOVE-GROUND POSTS & POST MOUNTING KITS)

	RAILING HEIGHT:	3′	3-1/2′	3′	3′	3-1/2′	3-1/2′	CLEAR
STYLE	PICKET STYLE:	ALUM.	ALUM.	1-1/4" SQ.	BALUSTER	1-1/4" SQ.	BALUSTER	GLASS
OXFORD								
(ALMOND, CLAY, WHITE)								
6' CENTERS		\$	\$	\$	\$	\$	\$	\$
8' CENTERS		\$	\$	\$	\$	\$	\$	_
10' CENTERS (WHITE ONLY)				\$	_	\$	_	_

#### Privacy Allegheny

#### 4 ft. High / 8 ft. Wide

Select one of the available colors
■ Beige Granite
■ Black Granite / Black Oak

■ Brown Granite
■ Dark Brown Granite / Walnut Brown
■ Gray Granite / Nantucket Gray

For colors, add color letters to item number: Beige Granite (BEG), Black Granite (BLK), Brown Granite (BRN), Dark Brown Granite (DBR), Gray Granite (GRY).

	DDODLIGT	Granite (DBR), Gray Granite (GRY).
QUANTITY	PRODUCT NUMBER	DESCRIPTION
FENCE SECTI		DESCRIPTION
FENCE SECTI	ALG48X96	Allegheny Fence Panel 48 in. H x 96 in. W (For 96 in. Height order (2) 48 in. H Panel)
Note: Fence s		panel with steel reinforcement
5 IN. X 5 IN. P		and with steer removement
	LP102	Line Post with Hardware 5 x 5 x 102 in.
	EP102	End Post with Hardware $5 \times 5 \times 102$ in.
	CP102	Corner Post with Hardware 5 x 5 x 102 in.
Note: Posts in		port brackets and screws. (LP) = two brackets and two 1.5 in. screws. (CP) = two brackets,
		n. screws. (EP) and (GP) = one bracket, one 1.25 in. screw and two 3 in. screws.
POST CAPS A		
	PC5X5	Post Cap Square 5 in. x 5 in.
	PC5X10	Post Cap 45 Degree
	PC5X10G	Post Cap Double Inline
	SKIRTLP	Line Post Skirt
	SKIRTCP	Corner Post Skirt
	SKIRTEG	End Post / Gate Post Skirt
GATES (include	des hinge and lat	•
	ALGT48X48	Allegheny Gate 48 in. high x 48 in. wide with Hardware
	GP102	Gate Post with Hardware $5 \times 5 \times 102$ in.
	DRG36	Drop Rod Gate Hardware
OPTIONAL/E	XTRA MATERIAL	
	CPSB48X96	Cut Panel Support Bracket 4 ft. X 8 ft. Panels
	GF1X42	Gap Filler 1 in. Corner/Gate Post
	GF2X42	Gap Filler 2 in. Line/End Post
	FPB	Fence Panel Bracket-Zinc
	CMBLP6	Concrete Mounting Bracket 24 in. Line Post 6H 8x5 Base Plate
	CMBEP6	Concrete Mounting Bracket 24 in. End Post 6H 6.5x5 Base Plate
	CMBCP6	Concrete Mounting Bracket 24 in. Corner Post 6H 7x7 Base Plate
	CMBGP6	Concrete Mounting Bracket 24 in. Gate Post 6H 8x5 Base Plate
	801401	Self Close Hinge Set Black
	LATCH	Combo Latch / Striker Rod Set
	SCREW125	SCREW 1.25 in. (14X1.25)



PALLET QUANTITY = 20 48" x 96"

Includes steel channel

in top and bottom rail

B POST

PALLET QUANTITY

Line Post = 24

End Post = 16

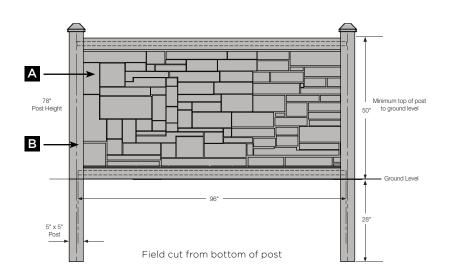
Corner Post = 16

5" x 5" x 102"

SUPPLIED: 5" x 5" x 102"

FIELD CUT: 5" x 5" x 78"





Privacy Allegheny |

#### 6 ft. High / 6 ft. Wide

Select one of the available colors

■ Beige Granite■ Black Granite / Black Oak

■ Brown Granite

■ Dark Brown Granite / Walnut Brown■ Gray Granite / Nantucket Gray

For colors, add color letters to item number: Beige Granite (BEG), Black Granite (BLK), Brown Granite (BRN), Dark Brown

Granite (DBR), Gray Granite (GRY). **PRODUCT** QUANTITY **DESCRIPTION** NUMBER **FENCE SECTIONS** ALG72X72 Allegheny Fence Panel 72 in. H x 72 in. W Note: Fence section includes panel with steel reinforcement 5 IN. X 5 IN. POSTS Line Post with Hardware 5 x 5 x 102 in. LP102 EP102 End Post with Hardware 5 x 5 x 102 in. CP102 Corner Post with Hardware 5 x 5 x 102 in. Note: Posts include panel support brackets and screws. (LP) = two brackets and two 1.5 in, screws, (CP) = two brackets. two 1.5 in. screws and four 3 in. screws. (EP) and (GP) = one bracket, one 1.25 in. screw and two 3 in. screws. POST CAPS AND SKIRTS Post Cap Square 5 in. x 5 in. PC5X5 PC5X10 Post Cap 45 Degree PC5X10G Post Cap Double Inline SKIRTLP Line Post Skirt SKIRTCP Corner Post Skirt SKIRTEG End Post / Gate Post Skirt GATES (includes hinge and latch set) Allegheny Gate 70 in. high x 36 in. wide with Hardware ALGT72X36 ALGT72X48 Allegheny Gate 70 in. high x 48 in. wide with Hardware ALGT72X60 Allegheny Gate 70 in. high x 60 in. wide with Hardware Allegheny Gate 70 in. high x 71 in. wide with Hardware ALGT72X72 GP102 Gate Post with Hardware 5 x 5 x 102 in. Drop Rod Gate Hardware DRG36 OPTIONAL/EXTRA MATERIAL GF1X42 Gap Filler 1 in. Corner/Gate Post Gap Filler 2 in. Line/End Post GF2X42 Cut Panel Support Bracket 6 ft. X 6 ft. Panels CPSB72X72 **FPR** Fence Panel Bracket-Zinc CMBLP6 Concrete Mounting Bracket 24 in. Line Post 6H 8x5 Base Plate Concrete Mounting Bracket 24 in. End Post 6H 6.5x5 Base Plate CMBEP6 CMBCP6 Concrete Mounting Bracket 24 in. Corner Post 6H 7x7 Base Plate CMBGP6 Concrete Mounting Bracket 24 in. Gate Post 6H 8x5 Base Plate 801401 Self Close Hinge Set Black Combo Latch / Striker Rod Set LATCH SCREW 1.25 in. (14X1.25) SCREW125 A FENCE PANEL PALLET QUANTITY = 22 Α 72" x 72" Includes steel channel in top and bottom rail POST 102" Minimum top of post PALLET QUANTITY Post Height to ground level Line Post = 24 End Post = 16 Corner Post = 16 5" x 5" x 102" В End Post Corner Post 102 in. Gate Post Ground Level **MEETS FEATURING** 72" -WINDZONE. POOL CODE **TECHNOLOGY NEW POST CENTERS** 28 5" x 5" Post

# Privacy Allegheny

#### 8 ft. High / 8 ft. Wide

Select one of the available colors

- Beige Granite

  Black Granite / Black Oak

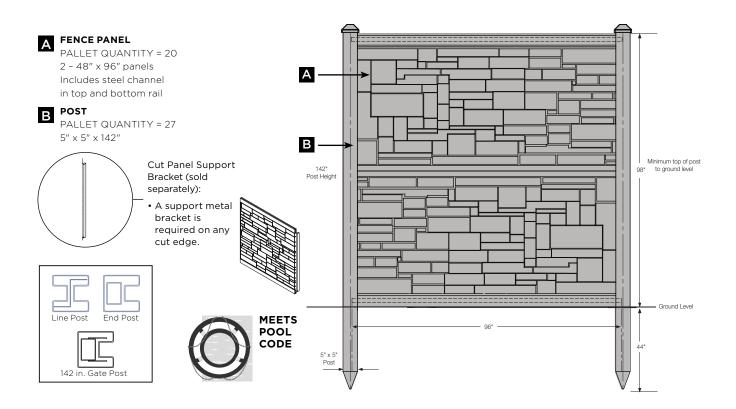
  Brown Granite

  Dark Brown Granite / Walnut Brown

  Gray Granite / Nantucket Gray

For colors, add color letters to item number: Beige Granite (BEG), Black Granite (BLK), Brown Granite (BRN), Dark Brown Granite (DBR), Gray Granite (GRY).

		Graffite (DDN), Gray Graffite (GNT).
	PRODUCT	
QUANTITY	NUMBER	DESCRIPTION
FENCE SECTI	ONS	
	ALG48X96	Allegheny Fence Panel 48 in. H x 96 in. W (For 96 in. Height order (2) 48 in. H Panel)
		panel with steel reinforcement
5 IN. X 5 IN. P		
	LP142	Line Post with Hardware $5 \times 5 \times 142$ in.
	EP142	End Post with Hardware $5 \times 5 \times 142$ in.
		port brackets and screws. (LP) = two brackets and two 1.5 in. screws. (EP) and (GP) = one
		t two 3 in. screws.
POST CAPS A		
	PC5X5	Post Cap Square 5 in. x 5 in.
	PC5X10	Post Cap 45 Degree
	PC5X10G	Post Cap Double Inline
	SKIRTLP	Line Post Skirt
	SKIRTEG	End Post / Gate Post Skirt
GATES (include	des hinge and lat	tch set)
	ALGT96X48	Allegheny Gate 96 in. high x 48 in. wide with Hardware
	GP142	Gate Post with Hardware 5 x 5 x 142 in.
	DRG36	Drop Rod Gate Hardware
OPTIONAL/EX	XTRA MATERIAL	
	GF1X42	Gap Filler 1 in. Corner/Gate Post
	GF2X42	Gap Filler 2 in. Line/End Post
	CPSB48X96	Cut Panel Support Bracket 4 ft. X 8 ft. Panels
	FPB	Fence Panel Bracket-Zinc
	CMBLP8	Concrete Mounting Bracket 24 in. Line Post 8H 8x5 Base Plate
	CMBEP8	Concrete Mounting Bracket 24 in. End Post 8H 8x5 Base Plate
	801401	Self Close Hinge Set Black
	LATCH	Combo Latch / Striker Rod Set
	SCREW125	SCREW 1.25 in. (14X1.25)



#### Privacy Sherwood

#### 4 ft. High / 8 ft. Wide

Select one of the available colors

■ Black Granite / Black Oak
■ Dark Brown Granite / Walnut Brown
■ Gold Cedar
■ Gray Granite / Nantucket Gray
■ Red Cedar

For colors, add color letters to item number: Black Oak (BLK), Walnut Brown (DBR), Gold Cedar (GLD), Nantucket Gray (GRY), Red Cedar (RCD).

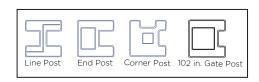
	DDODLIGT	(GRY), Red Cedar (RCD).
QUANTITY	PRODUCT NUMBER	DESCRIPTION
FENCE SEC		DESCRIPTION .
T LIVEL SEC	SWP48X96	Sherwood Fence Panel 48 in. H x 96 in. W (For 96 in. Height order (2) 48 in. H Panel)
Note: Fence s		panel with steel reinforcement
5 IN. X 5 IN.		
	LP102	Line Post with Hardware $5 \times 5 \times 102$ in.
	EP102	End Post with Hardware 5 $\times$ 5 $\times$ 102 in.
	CP102	Corner Post with Hardware $5 \times 5 \times 102$ in.
		port brackets and screws. (LP) = two brackets and two 1.5 in. screws. (CP) = two brackets,
		n. screws. (EP) and (GP) = one bracket, one 1.25 in. screw and two 3 in. screws.
POST CAPS	AND SKIRTS	Det Con Con an Etha Etha
	PC5X5	Post Cap Square 5 in. x 5 in.
	PC5X10	Post Cap 45 Degree
	PC5X10G	Post Cap Double Inline
	SKIRTLP	Line Post Skirt
	SKIRTCP	Corner Post Skirt
	SKIRTEG	End Post / Gate Post Skirt
GATES (incl	udes hinge an	
	SWGT48X48	Sherwood Gate 48 in. high x 48 in. wide with Hardware
	GP102	Gate Post with Hardware 5 x 5 x 102 in.
	DRG36	Drop Rod Gate Hardware
OPTIONAL/	EXTRA MATER	
	GF1X42	Gap Filler 1 in. Corner/Gate Post
	GF2X42	Gap Filler 2 in. Line/End Post
	CPSB48X96	Cut Panel Support Bracket 4 ft. X 8 ft. Panels
	FPB	Fence Panel Bracket-Zinc
	CMBLP6	Concrete Mounting Bracket 24 in. Line Post 6H 8x5 Base Plate
	CMBEP6	Concrete Mounting Bracket 24 in. End Post 6H 6.5x5 Base Plate
	CMBCP6	Concrete Mounting Bracket 24 in. Corner Post 6H 7x7 Base Plate
	CMBGP6	Concrete Mounting Bracket 24 in. Gate Post 6H 8x5 Base Plate
	801401	Self Close Hinge Set Black
	LATCH	Combo Latch / Striker Rod Set
	SCREW125	SCREW 1.25 in. (14X1.25)

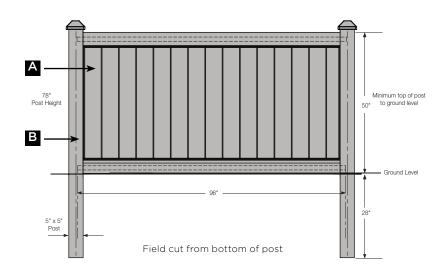


PALLET QUANTITY = 20 48" x 96" Includes steel channel in top and bottom rail

## B POST

PALLET QUANTITY Line Post = 24 End Post = 16 Corner Post = 16 5" x 5" x 102" SUPPLIED: 5" x 5" x 102" FIELD CUT:  $5" \times 5" \times 78"$ 





Privacy Sherwood

#### 6 ft. High / 6 ft. Wide

Select one of the available colors

Black Granite / Black Oak
Dark Brown Granite / Walnut Brown
Gold Cedar
Gray Granite / Nantucket Gray
Red Cedar

For colors, add color letters to item number: Black Oak (BLK), Walnut Brown (DBR), Gold Cedar (GLD), Nantucket Gray (GRY), Red Cedar (RCD).

	,	(GRY), Red Cedar (RCD).	
OLIANITITY	PRODUCT	DECCRIPTION	
QUANTITY FENCE SECT	NUMBER TIONS	DESCRIPTION	
I LIVEL SECT	SWP72X72	Sherwood Fence Panel 72 in. H x 72 in. W	
Note: Fence s	ection includes p	anel with steel reinforcement	
5 IN. X 5 IN.			
	LP102	Line Post with Hardware 5 x 5 x 102 in.	
	EP102	End Post with Hardware 5 x 5 x 102 in.	
N - 1 - D 1 - 1 -	CP102	Corner Post with Hardware 5 x 5 x 102 in.	
		oort brackets and screws. (LP) = two brackets and two 1.5 in. screws. (CP) = two brackets, . screws. (EP) and (GP) = one bracket, one 1.25 in. screw and two 3 in. screws.	
	AND SKIRTS	solens. (Er ) und (or ) one bracket, one nee number und two o nin solens.	
	PC5X5	Post Cap Square 5 in. x 5 in.	
	PC5X10	Post Cap 45 Degree	
	PC5X10G	Post Cap Double Inline	
	SKIRTLP	Line Post Skirt	
	SKIRTCP	Corner Post Skirt	
	SKIRTEG	End Post / Gate Post Skirt	
GATES (incl	udes hinge an		
	SWGT72X36	Sherwood Gate 70 in. high x 36 in. wide with Hardware	
	SWGT72X48 SWGT72X60	Sherwood Gate 70 in. high x 48 in. wide with Hardware Sherwood Gate 70 in. high x 60 in. wide with Hardware	
	SWGT72X60 SWGT72X72	Sherwood Gate 70 in. high x 71 in. wide with Hardware	
	GP102	Gate Post with Hardware 5 x 5 x 102 in.	
	DRG36	Drop Rod Gate Hardware	
OPTIONAL/E	EXTRA MATER		
,	GF1X42	Gap Filler 1 in. Corner/Gate Post	
	GF2X42	Gap Filler 2 in. Line/End Post	
	CPSB72X72	Cut Panel Support Bracket 6 ft. X 6 ft. Panels	
	FPB	Fence Panel Bracket-Zinc	
	CMBLP6	Concrete Mounting Bracket 24 in. Line Post 6H 8x5 Base Plate	
	CMBEP6	Concrete Mounting Bracket 24 in. End Post 6H 6.5x5 Base Plate	
	CMBCP6	Concrete Mounting Bracket 24 in. Corner Post 6H 7x7 Base Plate	
	CMBGP6	Concrete Mounting Bracket 24 in. Gate Post 6H 8x5 Base Plate	
	801401	Self Close Hinge Set Black	
	LATCH	Combo Latch / Striker Rod Set	
	SCREW125	SCREW 1.25 in. (14X1.25)	
EENCE DAN	ıeı		
A FENCE PAN	IEL IANTITY = 22		
72" x 72"	ANTITT - ZZ	A ————————————————————————————————————	
Includes ste	el channel		
in top and b	ottom rail		
P POST			
B POST PALLET QU	IANTITY	102"   Minimum top o Post Height   74" to ground le	1
Line Post = 2		Post Height 74" to ground le	/el
End Post = 1	16		
Corner Post	: = 16		
5" x 5" x 102		B ————————————————————————————————————	
Line Post End	Post Corner Post 1	22 in. Gate Post Ground Le	vel
		MEETS POOL	
		CODE	
		NEW POST CENTERS 28"	
		5" x 5"	
		$\mathbb{V}$	
		- <del></del>	

#### Privacy Sherwood

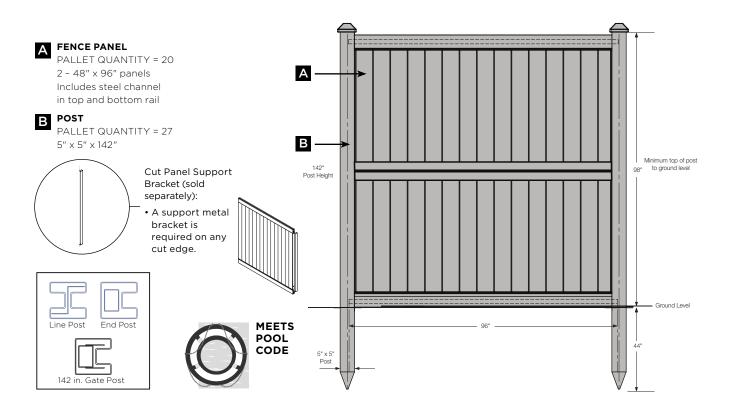
#### 8 ft. High / 8 ft. Wide

Select one of the available colors

■ Black Granite / Black Oak
■ Dark Brown Granite / Walnut Brown
■ Gold Cedar
■ Gray Granite / Nantucket Gray
■ Red Cedar

For colors, add color letters to item number: Black Oak (BLK), Walnut Brown (DBR), Gold Cedar (GLD), Nantucket Gray (GRY), Red Cedar (RCD).

		(ONT), Ned Cedal (NCD).
	PRODUCT	
QUANTITY	NUMBER	DESCRIPTION
FENCE SECT	TIONS	
	SWP48X96	Sherwood Fence Panel 48 in. H x 96 in. W (For 96 in. Height order (2) 48 in. H Panel)
		panel with steel reinforcement
5 IN. X 5 IN.		
	LP142	Line Post with Hardware 5 x 5 x 142 in.
	EP142	End Post with Hardware 5 x 5 x 142 in.
Note: Posts in	nclude panel supp	port brackets and screws. (LP) = two brackets and two 1.5 in. screws. (EP) and (GP) = one
		t two 3 in. screws.
POST CAPS	AND SKIRTS	
	PC5X5	Post Cap Square 5 in. x 5 in.
	PC5X10	Post Cap 45 Degree
	PC5X10G	Post Cap Double Inline
	SKIRTLP	Line Post Skirt
	SKIRTEG	End Post / Gate Post Skirt
GATES (incl	udes hinge and	d latch set)
	SWGT96X48	Sherwood Gate 96 in. high x 48 in. wide with Hardware
	GP142	Gate Post with Hardware 5 x 5 x 142 in.
	DRG36	Drop Rod Gate Hardware
OPTIONAL/I	EXTRA MATER	IAL
	GF1X42	Gap Filler 1 in. Corner/Gate Post
	GF2X42	Gap Filler 2 in. Line/End Post
	CPSB48X96	Cut Panel Support Bracket 4 ft. X 8 ft. Panels
	FPB	Fence Panel Bracket-Zinc
	CMBLP8	Concrete Mounting Bracket 24 in. Line Post 8H 8x5 Base Plate
	CMBEP8	Concrete Mounting Bracket 24 in. End Post 8H 8x5 Base Plate
	801401	Self Close Hinge Set Black
	LATCH	Combo Latch / Striker Rod Set
	SCREW125	SCREW 1.25 in. (14X1.25)



#### **Fence Components**

#### Molded

Select one of the available colors

Beige Granite
Black Granite / Black Oak
Brown Granite
Dark Brown Granite / Walnut Brown
Gold Cedar
Gray Granite / Nantucket Gray
Red Cedar

For colors, add color letters to item number: Beige Granite (BEG), Black Granite/Black Oak (BLK), Brown Granite (BRN), Dark Brown Granite/Walnut Brown (DBR), Gold Cedar (GLD), Gray Granite/Nantucket Gray (GRY), Red Cedar (RCD). PRODUCT NUMBER

	PRODUCT	
QUANTITY	NUMBER	DESCRIPTION
CONCRETE M	OUNTING BRAC	
	CMBLP6	Concrete Mounting Bracket 24 in. Line Post 6H 8x5 Base Plate
	CMBEP6	Concrete Mounting Bracket 24 in. End Post 6H 6.5x5 Base Plate
	CMBCP6	Concrete Mounting Bracket 24 in. Corner Post 6H 7x7 Base Plate
	CMBGP6	Concrete Mounting Bracket 24 in. Gate Post 6H 8x5 Base Plate
	CMBLP8	Concrete Mounting Bracket 24 in. Line Post 8H 8x5 Base Plate
	CMBEP8	Concrete Mounting Bracket 24 in. End Post 8H 8x5 Base Plate
POST CAP AN	ND SKIRTS	
	PC5X5	Post Cap Square 5 in. x 5 in.
	PC5X10	Post Cap 45 Degree
	PC5X10G	Post Cap Double Inline
	SKIRTLP	Line Post Skirt
	SKIRTCP	Corner Post Skirt
	SKIRTEG	End Post / Gate Post Skirt
GAP FILLERS		
	GF1X42	Gap Filler 1 in. Corner/Gate Post
	GF2X42	Gap Filler 2 in. Line/End Post
Note: Gap Fill	lers can be used	to fill open channels on posts.
BRACKETS		
	FPB	Fence Panel Bracket-Zinc
	SCB	Slip Cover Bracket
	CPSB48X96	Cut Panel Support Bracket 4 ft. X 8 ft. Panels
	CPSB72X72	Cut Panel Support Bracket 6 ft. X 6 ft. Panels
	nel Support Braci	ket is required on cut ends of 8'h panels.
HARDWARE		
	SCREW125	SCREW 1.25 in. (14X1.25)

#### Molded: Use with Allegheny or Sherwood

#### **Posts**







102 in. and 142 in. End Post



102 in. Corner Post

#### **Post Caps**







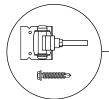
#### **Gate Hardware**





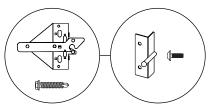


142 in. Gate Post



Hinge Set (included with gate):

- 2 Hinges
- 8 Self-tapping Screws
- 1 Allen Wrench



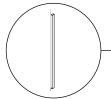
Latch and Striker Rod Set (included with gate):

- 1 Latch, Striker Rod
- 2 Button Head Screws
- 6 Self-tapping Screws



Drop Rod Set (sold separately):

- 1 Bracket
- 5 Screws
- 1 Pin



Cut Panel Support Bracket (sold separately):

• Available for 4 ft. and 6 ft. high fence panels.





#### **Inside-to-Inside Post Spacing for Gates**

GATE WIDTH	SINGLE OPENING	DOUBLE DRIVE WITH 3' GATE	DOUBLE DRIVE WITH 4' GATE	DOUBLE DRIVE WITH 5' GATE	DOUBLE DRIVE WITH 6' GATE
3 ft. Wide Gate	38.5"	76.0"	88.0"	100.0"	111.0"
4 ft. Wide Gate	50.5"	88.0"	100.0"	112.0"	123.0"
5 ft. Wide Gate	62.5"	100.0"	112.0"	124.0"	135.0"
6 ft. Wide Gate	73.5"	111.0"	123.0"	135.0"	146.0"

For colors, add color letters to item number: Almond (AL), Clay (C).
Note: Mixed color sections must be ordered as components; pricing will be higher than standard sections.

QUANTITY	NUMBER	DESCRIPTION
FENCE SEC		
	211048	Brookline Fence Section (4 ft. x 6 ft.)
Note: Fence s	section includes A	A, B, C, D and section hardware. Post and caps sold separately. POST CENTERS ARE 6 FT.
5 IN. X 5 IN.		
	67541	Brookline Corner Post 5 in. x 5 in. x 84 in.
	67542	Brookline Line Post 5 in. x 5 in. x 84 in.
	67543	Brookline End Post 5 in. x 5 in. x 84 in.
	539084	Blank Post 5 in. x 5 in. x 84 in.
POST CAPS		
	70493	Ball Cap 5 in. x 5 in.
	70416	Gothic Cap Ext 5 in. x 5 in.
	70418	Flat Cap Ext 5 in. x 5 in.
	70427	New England Cap Ext 5 in. x 5 in.
GATES (har	dware ordered	1
	42787	Brookline Gate Kit (builds up to 50-1/2 in. wide gate)
	70027	Gate Extension Kit (builds up to 70 in. gate) gate kit must also be ordered
	437187	Brookline Preassembled Gate 50-1/2 in. wide
	70095	Aluminum 5 in. x 5 in. x 94 in. Gate Post Stiffener
	27635	Drop Pin Kit
	27742	5 ft. to 6 ft. Height Gate Hardware (self-closing hinges and latch)
	27745	Deluxe Key Entry Nylon Gate Hardware (5 ft. and 6 ft. height fence)
	27752	Plus Key Entry Nylon Gate Hardware (5 ft. and 6 ft. height fence)
	27747	LokkLatch Magnetic Gate Hardware (5 ft. and 6 ft. height fence)
	27731	Standard Stainless Steel Gate Hardware Pebble Black Finish
		/2 in. x 4 in. up-rights, caps and screws. Rails and pickets ordered separately.
OPTIONAL/	EXTRA MATER	
	70070	Optional Steel Reinforcement Channel x 71 in. for 2 in. x 6 in. Rail
	619071	Brookline Deco Top Rail 2 in. x 6 in. x 71 in.
	614871	Brookline Deco Top/Bottom Rail with Steel 2 in. x 6 in. x 71 in.
	60783P	Lock Rings (order 2 per rail) Qty: 24
	469067	Brookline 7/8 in. x 7 in. x 66-1/2 in. Tongue and Groove Picket
	71414	2 in. EZ Set Post Brackets (pair with hardware - optional)
	70169	Aluminum End Channel 1 in. x 1-1/2 in. x 60-1/2 in.

## A TOP RAIL

PALLET QUANTITY = 84 2" x 6" x 71" Deco Rail Ribbed. Note: Clay color includes steel in top rail

Note: End channels must be attached to posts.

B PICKETS

PALLET QUANTITY = 162 5 pickets per section of 7/8" x 7" x 66-1/2"

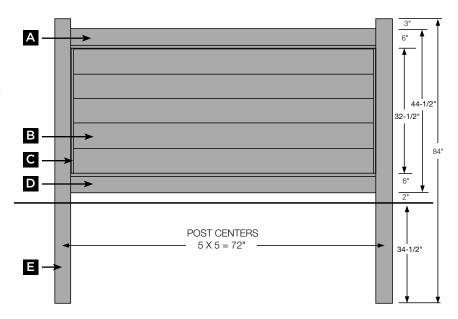
C END CHANNEL

SUPPLIED: 1" x 1-1/2" x 60-1/2" FIELD CUT: 1" x 1-1/2" x 32-1/2"

D BOTTOM RAIL

PALLET QUANTITY = 84 2" x 6" x 71" Deco Rail Ribbed. Includes steel channel.

POST PALLET QUANTITY = 48 5" x 5" x 84"



Select one of the available colors
■ Almond ■ Clay ■ White

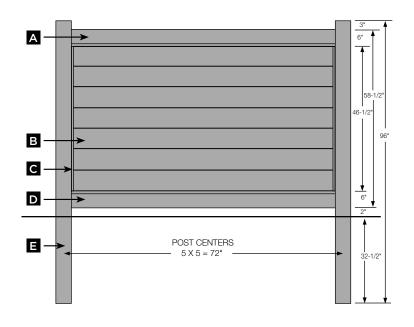
For colors, add color letters to item number: Almond (AL), Clay (C). Note: Mixed color sections must be ordered as components; pricing will be higher than standard sections. PRODUCT

OLIANITITY	PRODUCT	DESCRIPTION
QUANTITY FENCE SEC	NUMBER	DESCRIPTION
FENCE SEC	211060	Brookline Fence Section (5 ft. x 6 ft.)
Note: Fence s		A, B, C, D and section hardware. Post and caps sold separately. POST CENTERS ARE 6 FT.
5 IN. X 5 IN.		4, b, c, b and section hardware. Fost and caps sold separately. Fost centers ARE of the
	67551	Brookline Corner Post 5 in. x 5 in. x 96 in.
	67552	Brookline Line Post 5 in. x 5 in. x 96 in.
	67553	Brookline End Post 5 in, x 5 in, x 96 in.
	679096	Blank Post Heavy Wall 5 in. x 5 in. x 96 in.
POST CAPS		
	70493	Ball Cap 5 in. x 5 in.
	70416	Gothic Cap Ext 5 in. x 5 in.
	70418	Flat Cap Ext 5 in. x 5 in.
	70427	New England Cap Ext 5 in. x 5 in.
GATES (har	dware ordered	- ·
	42788	Brookline Gate Kit (builds up to 50-1/2 in. wide gate)
	70027	Gate Extension Kit (builds up to 70 in. gate) gate kit must also be ordered
	437188	Brookline Preassembled Gate 50-1/2 in. wide
	70095	Aluminum 5 in. x 5 in. x 94 in. Gate Post Stiffener
	27635	Drop Pin Kit
	27742	5 ft. to 6 ft. Height Gate Hardware (self-closing hinges and latch)
	27745	Deluxe Key Entry Nylon Gate Hardware (5 ft. and 6 ft. height fence)
	27752	Plus Key Entry Nylon Gate Hardware (5 ft. and 6 ft. height fence)
	27747	LokkLatch Magnetic Gate Hardware (5 ft. and 6 ft. height fence)
	27731	Standard Stainless Steel Gate Hardware Pebble Black Finish
Note: Gate kit	s include (2) 2-1/	/2 in. x 4 in. up-rights, caps and screws. Rails and pickets ordered separately.
OPTIONAL/I	EXTRA MATER	
	70070	Optional Steel Reinforcement Channel x 71 in. for 2 in. x 6 in. Rail
	619071	Brookline Deco Top Rail 2 in. x 6 in. x 71 in.
	614871	Brookline Deco Top/Bottom Rail with Steel 2 in. x 6 in. x 71 in.
	60783P	Lock Rings (order 2 per rail) Qty: 24
	469067	Brookline 7/8 in. x 7 in. x 66-1/2 in. Tongue and Groove Picket
	71414	2 in. EZ Set Post Brackets (pair with hardware - optional)
	70169	Aluminum End Channel 1 in. x 1-1/2 in. x 60-1/2 in.
Note: End cha	annels must be a	ttached to posts.

TOP RAIL PALLET QUANTITY = 84
2" x 6" x 71" Deco rail ribbed.
Note: Clay color includes steel in top rail

- **PICKETS** PALLET QUANTITY = 162 7 pickets per section of 7/8" x 7" x 66-1/2"
- END CHANNEL SUPPLIED: 1" x 1-1/2" x 60-1/2" FIELD CUT: 1" x 1-1/2" x 46-1/2"
- **D BOTTOM RAIL** PALLET QUANTITY = 84 2" x 6" x 71" Deco rail ribbed. Includes steel channel.
- **POST** PALLET QUANTITY = 48 5" x 5" x 96"





For colors, add color letters to item number: Almond (AL), Clay (C). Note: Mixed color sections must be ordered as components; pricing will be higher than standard sections.

	PRODUCT	color sections must be ordered as components, pricing will be ingrier than standard sections.
QUANTITY	NUMBER	DESCRIPTION
FENCE SEC	TIONS	
	211072	Brookline Fence Section (6 ft. x 6 ft.)
		A, B, C, D and section hardware. Post and caps sold separately. POST CENTERS ARE 6 FT.
5 IN. X 5 IN.		
	67561	Brookline Corner Post 5 in. x 5 in. x 107 in.
	67562	Brookline Line Post 5 in. x 5 in. x 107 in.
	71106	Aluminum 5 in. x 5 in. x 106 in. Line Post Stiffener
	67563	Brookline End Post 5 in. x 5 in. x 107 in.
	679108	Blank Post Heavy Wall 5 in. x 5 in. x 107 in.
POST CAPS	70407	Dall Can Fig. 11 Fig.
	70493	Ball Cap 5 in. x 5 in.
	70416	Gothic Cap Ext 5 in. x 5 in.
	70418	Flat Cap Ext 5 in. x 5 in.
CATECOL	70427	New England Cap Ext 5 in. x 5 in.
GATES (nar	dware ordered 42789	Brookline Gate Kit (builds up to 50-1/2 in. wide gate)
	70027	
		Gate Extension Kit (builds up to 70 in. gate) gate kit must also be ordered
	70106	Aluminum 5 in. x 5 in. x 106 in. Gate Post Stiffener
	437189	Brookline Preassembled Gate 50-1/2 in. wide
	27635	Drop Pin Kit
	27742	5 ft. to 6 ft. Height Gate Hardware (self-closing hinges and latch)
	27745	Deluxe Key Entry Nylon Gate Hardware (5 ft. and 6 ft. height fence)
	27752	Plus Key Entry Nylon Gate Hardware (5 ft. and 6 ft. height fence)
	27747	LokkLatch Magnetic Gate Hardware (5 ft. and 6 ft. height fence)
	27731	Standard Stainless Steel Gate Hardware Pebble Black Finish
	is include (2) 2-1/ EXTRA MATER	/2 in. x 4 in. up-rights, caps and screws. Rails and pickets ordered separately.
•	70070	Optional Steel Reinforcement Channel x 71 in. for 2 in. x 6 in. Rail
	619071	Brookline Deco Top Rail 2 in. x 6 in. x 71 in.
	614871	Brookline Deco Top/Bottom Rail with Steel 2 in. x 6 in. x 71 in.
	60783P	Lock Rings (order 2 per rail) Qty: 24
	469067	Brookline 7/8 in. x 7 in. x 66-1/2 in. Tongue and Groove Picket
	71414	2 in. EZ Set Post Brackets (pair with hardware - optional)
	70169	Aluminum End Channel 1 in. x 1-1/2 in. x 60-1/2 in.
Note: End cha		ttached to posts.

TOP RAIL PALLET QUANTITY = 84
2" x 6" x 71" Deco rail ribbed.
Note: Clay color includes steel in top rail

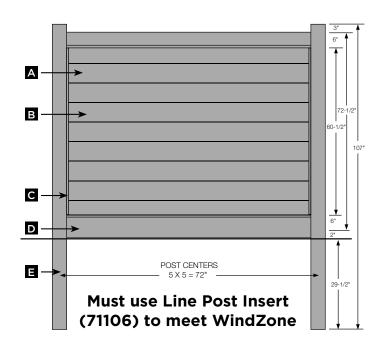
- **B** PICKETS PALLET QUANTITY = 162 9 pickets per section of 7/8" x 7" x 66-1/2"
- **END CHANNEL** 1" × 1-1/2" × 60-1/2"
- **D BOTTOM RAIL** PALLET QUANTITY = 84 2" x 6" x 71" Deco rail ribbed. Includes steel channel.
- **POST** PALLET QUANTITY = 48 5" x 5" x 107"



FEATURING WINDZONE TECHNOLOGY



MEETS POOL CODE



Select one of the available colors
■ Arctic Blend ■ Brazilian Blend
■ Sierra Blend ■ Weathered Blend

For colors, add color letters to item number: Arctic Blend (AC4), Brazilian Blend (BR4), Sierra Blend (SB4), Weathered Blend (WB4).

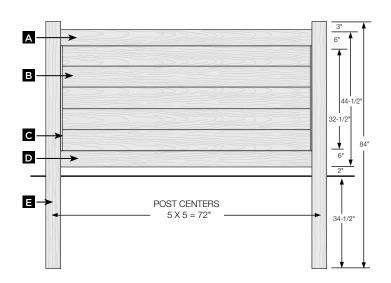
Note: Mixed color sections must be ordered as components; pricing will be higher than standard sections. PRODUCT

QUANTITY	NUMBER	DESCRIPTION
FENCE SEC	TIONS	
	31148	Brookline Fence Section with CertaGrain Texture (4 ft. x 6 ft.)
		A, B, C, D and section hardware. Post and caps sold separately. POST CENTERS ARE 6 FT.
5 IN. X 5 IN.		Conta Circle Connean Doot Elin vi Elin vi OA in
	75841	CertaGrain Corner Post 5 in. x 5 in. x 84 in.
	75842	CertaGrain Line Post 5 in. x 5 in. x 84 in. CertaGrain End Post 5 in. x 5 in. x 84 in.
	75843	
DOCT CARC	759084	CertaGrain Blank Post 5 in. x 5 in. x 84 in.
POST CAPS	70444	CertaGrain Flat Top Cap Ext 5 in. x 5 in.
	70444	Textured New England Cap 5 in. x 5 in.
GATES (har	dware ordered	9 ,
OATES (Hall	31887	Brookline CertaGrain Gate Kit (builds up to 50-1/2 in. wide gate)
	70027	Gate Extension Kit (builds up to 70 in. gate) gate kit must also be ordered
	328087	Brookline CertaGrain Preassembled Gate 50-1/2 in. wide
	70095	Aluminum 5 in. x 5 in. x 94 in. Gate Post Stiffener
	27635	Drop Pin Kit
	27742	5 ft. to 6 ft. Height Gate Hardware (self-closing hinges and latch)
	27745	Deluxe Key Entry Nylon Gate Hardware (5 ft. and 6 ft. height fence)
	27752	Plus Key Entry Nylon Gate Hardware (5 ft. and 6 ft. height fence)
	27747	LokkLatch Magnetic Gate Hardware (5 ft. and 6 ft. height fence)
	27731	Standard Stainless Steel Gate Hardware Pebble Black Finish
Note: Gate kit	ts include (2) 2-1/	/2 in. x 4 in. up-rights, caps and screws. Rails and pickets ordered separately.
	EXTRA MATER	IAL
	70070	Optional Steel Reinforcement Channel x 71 in. for 2 in. x 6 in. Rail
	744071	Brookline CertaGrain Top/Bottom Rail with Steel 2 in. x 6 in. x 71 in.
	60783P	Lock Rings (order 2 per rail) Qty: 24
	769067	Brookline CertaGrain 7/8 in. x 7 in. x 66-1/2 in. Tongue and Groove Picket
	71414	2 in. EZ Set Post Brackets (pair with hardware - optional)
	70169	Aluminum End Channel 1 in. x 1-1/2 in. x 60-1/2 in.
Note: End cha	annels must be a	ttached to posts.

A TOP RAIL PALLET QUANTITY = 84 2" x 6" x 71" rail ribbed.

Note: Arctic Blend, Brazilian Blend, Sierra Blend, and Weathered Blend colors include steel in top rail.

- **B PICKETS** PALLET QUANTITY = 162 5 pickets per section of 7/8" x 7" x 66-1/2"
- C END CHANNEL SUPPLIED: 1" x 1-1/2" x 60-1/2" FIELD CUT: 1" x 1-1/2" x 32-1/2"
- **BOTTOM RAIL** PALLET QUANTITY = 84 2" x 6" x 71" rail ribbed. Includes steel channel.
- **POST** PALLET QUANTITY = 48 5" x 5" x 84"



Select one of the available colors
■ Arctic Blend ■ Brazilian Blend
■ Sierra Blend ■ Weathered Blend

For colors, add color letters to item number: Arctic Blend (AC4), Brazilian Blend (BR4), Sierra Blend (SB4), Weathered Blend (WB4).

Note: Mixed color sections must be ordered as components; pricing will be higher than standard sections. PRODUCT

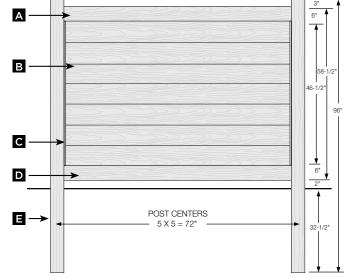
QUANTITY	NUMBER	DESCRIPTION
FENCE SEC	TIONS	
	31160	Brookline Fence Section with CeratGrain Texture (5 ft. x 6 ft.)
		A, B, C, D and section hardware. Post and caps sold separately. POST CENTERS ARE 6 FT.
5 IN. X 5 IN.		
	75851	CertaGrain Corner Post 5 in. x 5 in. x 96 in.
	75852	CertaGrain Line Post 5 in. x 5 in. x 96 in.
	75853	CertaGrain End Post 5 in. x 5 in. x 96 in.
	759096	CertaGrain Blank Post Heavy Wall 5 in. x 5 in. x 96 in.
POST CAPS		Control of the Transport Fundamental Control of the
	70444	CertaGrain Flat Top Cap Ext 5 in. x 5 in.
CATEC	70459	Textured New England Cap 5 in. x 5 in.
GATES (nar	dware ordered 31888	• • •
		Brookline CertaGrain Gate Kit (builds up to 50-1/2 in. wide gate)
	70027	Gate Extension Kit (builds up to 70 in. gate) gate kit must also be ordered
	328088	Brookline CertaGrain Preassembled Gate 50-1/2 in. wide
	70095	Aluminum 5 in. x 5 in. x 94 in. Gate Post Stiffener
	27635	Drop Pin Kit
	27742	5 ft. to 6 ft. Height Gate Hardware (self-closing hinges and latch)
	27745	Deluxe Key Entry Nylon Gate Hardware (5 ft. and 6 ft. height fence)
	27752	Plus Key Entry Nylon Gate Hardware (5 ft. and 6 ft. height fence)
	27747	LokkLatch Magnetic Gate Hardware (5 ft. and 6 ft. height fence)
	27731	Standard Stainless Steel Gate Hardware Pebble Black Finish
	ts include (2) 2-1, EXTRA MATER	/2 in. x 4 in. up-rights, caps and screws. Rails and pickets ordered separately.
,	70070	Optional Steel Reinforcement Channel x 71 in. for 2 in. x 6 in. Rail
	744071	Brookline CertaGrain Top/Bottom Rail with Steel 2 in. x 6 in. x 71 in.
	60783P	Lock Rings (order 2 per rail) Qty: 24
	769067	Brookline CertaGrain 7/8 in. x 7 in. x 66-1/2 in. Tongue and Groove Picket
	71414	2 in. EZ Set Post Brackets (pair with hardware - optional)
	70169	Aluminum End Channel 1 in. x 1-1/2 in. x 60-1/2 in.
Note: End cha	annels must be a	ttached to posts.

TOP RAIL PALLET QUANTITY = 84
2" x 6" x 71" rail ribbed.

Note: Arctic Blend, Brazilian Blend, Sierra Blend, and Weathered Blend colors include steel in top rail.

- PICKETS PALLET QUANTITY = 162 7 pickets per section of 7/8" x 7" x 66-1/2"
- END CHANNEL SUPPLIED: 1" x 1-1/2" x 60-1/2" FIELD CUT: 1" x 1-1/2" x 46-1/2"
- BOTTOM RAIL
  PALLET QUANTITY = 84
  2" x 6" x 71" rail ribbed.
  Includes steel channel.
- **POST** PALLET QUANTITY = 48 5" x 5" x 96"





Select one of the available colors

■ Arctic Blend ■ Brazilian Blend
■ Sierra Blend ■ Weathered Blend

For colors, add color letters to item number: Arctic Blend (AC4), Brazilian Blend (BR4), Sierra Blend (SB4), Weathered Blend (WB4).

Note: Mixed color sections must be ordered as components; pricing will be higher than standard sections. **PRODUCT** 

QUANTITY	NUMBER	DESCRIPTION
FENCE SECT	TIONS	
	31172	Brookline Fence Section with CertaGrain Texture (6 ft. x 6 ft.)
	Section Includes A	A, B, C and D and section hardware. Post and Caps sold separately. POST CENTERS ARE 6
FT.	DOCTC	
5 IN. X 5 IN.	75861	CertaGrain Corner Post 5 in. x 5 in. x 107 in.
	75862	CertaGrain Line Post 5 in. x 5 in. x 107 in.
	71106	Aluminum 5 in. x 5 in. x 106 in. Line Post Stiffener
	75863	CertaGrain End Post 5 in. x 5 in. x 100 in.
	759108	CertaGrain Blank Post Heavy Wall 5 in. x 5 in. x 107 in.
POST CAPS	759106	Certaordin Bidnik Post neavy Wali S III. X S III. X 107 III.
1031 CAIS	70444	CertaGrain Flat Top Cap Ext 5 in. x 5 in.
	70459	Textured New England Cap 5 in. x 5 in.
GATES (Har	dware ordered	9 1
•	31889	Brookline CertaGrain Gate Kit (builds up to 50-1/2 in. wide gate)
	70027	Gate Extension Kit (builds up to 70 in. gate) gate kit must also be ordered
	328089	Brookline CertaGrain Preassembled Gate 50-1/2 in. wide
	70106	Aluminum 5 in. x 5 in. x 106 in. Gate Post Stiffener
	27635	Drop Pin Kit
	27742	5 ft. to 6 ft. Height Gate Hardware (self-closing hinges and latch)
	27745	Deluxe Key Entry Nylon Gate Hardware (5 ft. and 6 ft. height fence)
	27752	Plus Key Entry Nylon Gate Hardware (5 ft. and 6 ft. height fence)
	27747	LokkLatch Magnetic Gate Hardware (5 ft. and 6 ft. height fence)
	27731	Standard Stainless Steel Gate Hardware Pebble Black Finish
Note: Gate kit	rs include (2) 2-1/	2 x 4 up-rights, caps, and screws. Rails and pickets ordered separately.
OPTIONAL/I	EXTRA MATER	
	70070	Optional Steel Reinforcement Channel x 71 in. for 2 in. x 6 in. Rail
	744071	Brookline CertaGrain Top/Bottom Rail with Steel 2 in. x 6 in. x 71 in.
	60783P	Lock Rings (order 2 per rail) Qty: 24
	769067	Brookline CertaGrain 7/8 in. x 7 in. x 66-1/2 in. Tongue and Groove Picket
	71414	2 in. EZ Set Post Brackets (pair with hardware - optional)
	70169	Aluminum End Channel 1 in. x 1-1/2 in. x 60-1/2 in.

Note: End channels must be attached to posts.

A TOP RAIL PALLET QUANTITY = 84

 $2" \times 6" \times 71"$  rail ribbed.

Note: Arctic Blend, Brazilian Blend, Sierra Blend and Weathered Blend colors include steel in top rail.

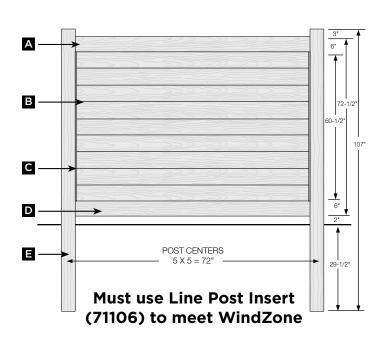
- B PICKETS PALLET QUANTITY = 162 9 pickets per section of 7/8" x 7" x 66-1/2"
- C END CHANNEL 1" x 1-1/2" x 60-1/2"
- D BOTTOM RAIL PALLET QUANTITY = 84  $2" \times 6" \times 71"$  rail ribbed. Includes steel channel.
- **POST** PALLET QUANTITY = 48 5" x 5" x 107"



**FEATURING** WINDZONE-**TECHNOLOGY** 



**MEETS POOL** CODE



Note: Mixed color sections must be ordered as components; pricing will be higher than standard sections.
PRODUCT
Y NUMBER DESCRIPTION

QUANTITY	NUMBER	DESCRIPTION
FENCE SECT	TIONS	
	210479	Chesterfield Fence Section (4 ft. x 8 ft.)
		A, B, C, D and section hardware. Post and caps sold separately.
5 IN. X 5 IN.		0 0 15: 5: 04:
	642715	Corner Post 5 in. x 5 in. x 84 in.
	642725	Line Post 5 in. x 5 in. x 84 in.
	642735	End Post 5 in. x 5 in. x 84 in.
	539084	Blank Post 5 in. x 5 in. x 84 in.
POST CAPS		Flat Con lat F in v F in
	70417	Flat Cap Int 5 in. x 5 in.
	70493	Ball Cap 5 in. x 5 in.
	70416	Gothic Cap Ext 5 in. x 5 in.
	70418	Flat Cap Ext 5 in. x 5 in.
	70427	New England Cap Ext 5 in. x 5 in.
GATES (har	dware ordered	
	42721	Gate Kit (builds up to 50-1/2 in. wide gate)
	70027	Gate Extension Kit (builds up to 70 in. gate) gate kit must also be ordered
	437052	Preassembled Gate 50-1/2 in. Wide
	70095	Aluminum 5 in. x 5 in. x 94 in. Gate Post Stiffener
	27635	Drop Pin Kit
	27742	5 ft. to 6 ft. Height Gate Hardware (self-closing hinges and latch)
	27745	Deluxe Key Entry Nylon Gate Hardware (5 ft. and 6 ft. height fence)
	27752	Plus Key Entry Nylon Gate Hardware (5 ft. and 6 ft. height fence)
	27747	LokkLatch Magnetic Gate Hardware (5 ft. and 6 ft. height fence)
	27731	Standard Stainless Steel Gate Hardware Pebble Black Finish
		/2 in. x 4 in. up-rights, caps and screws. Rails and pickets ordered separately.
OPTIONAL/I	EXTRA MATER 70090	Steel Reinforcement Channel x 92 in, for 2 in, x 6 in, Rail
	619095	Chesterfield Deco Channeled Top Rail 2 in. x 6 in. x 95 in.
	614895	2 in. x 6 in. x 95 in. Deco Top/Bottom Rail with Steel
		·
	60783P	Lock Rings (order 2 per rail) Qty: 24
	469040F	Fence Fill Kit 7/8 in. x 7 in. x 39-1/4 in. Tongue and Groove (13 pc)

2 in. EZ Set Post Brackets (pair with hardware - optional)

End Channel 7/8 in. x 1 in. x 59-7/8 in.

Note: End channels must be attached to posts.

469040F 71414

16959



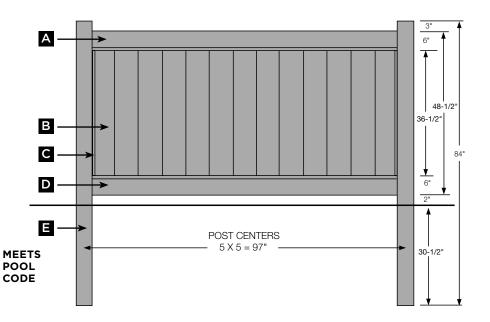
END CHANNEL
SUPPLIED: 7/8" x 1" x 59-7/8"
FIELD CUT: 7/8" x 1" x 36-3/8"

BOTTOM RAIL
PALLET QUANTITY = 84
2" x 6" x 95" Deco Rail Ribbed.
Includes steel channel.

POST PALLET QUANTITY = 48 5" x 5" x 84"

> Racks up to 10 degrees





Note: Mixed color sections must be ordered as components; pricing will be higher than standard sections.

PRODUCT
NUMBER
DESCRIPTION

OLIANITITY	PRODUCT	DESCRIPTION
QUANTITY FENCE SEC	NUMBER	DESCRIPTION
FENCE SEC	22055	Chesterfield Fence Section with Lattice Accent (5 ft. x 8 ft.)
Note: Fence s		A, B, C, D, E, F, G, H and section hardware. Post and caps sold separately.
5 IN. X 5 IN.		1, b, c, b, E, F, G, Franciscettori naraware. Fost and caps sold separately.
	68011	Corner Post 5 in. x 5 in. x 96 in.
	68012	Line Post 5 in. x 5 in. x 96 in.
	71106	Aluminum 5 in. x 5 in. x 106 in. Line Post Stiffener
	68013	End Post 5 in. x 5 in. x 96 in.
	679096	Blank Post Heavy Wall 5 in. x 5 in. x 96 in.
POST CAPS		
	70493	Ball Cap 5 in. x 5 in.
	70416	Gothic Cap Ext 5 in. x 5 in.
	70418	Flat Cap Ext 5 in. x 5 in.
	70427	New England Cap Ext 5 in. x 5 in.
GATES (har	dware ordered	
	42722	Gate Kit with Accent (builds up to 50-1/2 in. wide gate)
	70027	Gate Extension Kit (builds up to 70 in. gate) gate kit must also be ordered
	437053	Preassembled Gate with Lattice Accent 50-1/2 in. Wide
	70095	Aluminum 5 in. x 5 in. x 94 in. Gate Post Stiffener
	27635	Drop Pin Kit
	27742	5 ft. to 6 ft. Height Gate Hardware (self-closing hinges and latch)
	27745	Deluxe Key Entry Nylon Gate Hardware (5 ft. and 6 ft. height fence)
	27752	Plus Key Entry Nylon Gate Hardware (5 ft. and 6 ft. height fence)
	27747	LokkLatch Magnetic Gate Hardware (5 ft. and 6 ft. height fence)
	27731	Standard Stainless Steel Gate Hardware Pebble Black Finish
		/2 in. x 4 in. up-rights, caps and screws. Rails and pickets ordered separately.
OPTIONAL/	EXTRA MATER 70090	Steel Reinforcement Channel x 92 in, for 2 in, x 6 in, Rail
	619095	Chesterfield Deco Channeled Top Rail 2 in. x 6 in. x 95 in.
	614895	·
		2 in. x 6 in. x 95 in. Deco Top/Bottom Rail with Steel
	290095	2 in. x 3-1/2 in. x 95 in. Accent Rail
	60783P	Lock Rings (order 2 per rail) Qty: 24
	469034F	Fence Fill Kit 7/8 in. x 7 in. x 33 1/2 in. Tongue and Groove (13 pc)
	444129	13 in. x 91-1/2 in. Lattice Insert (diagonal)
	17991	Horizontal Channel for Lattice 5/8 in. x 1 in. x 90-3/4 in.
	17913	Vertical Channel for Lattice 5/8 in. x 1 in. x 13-1/8 in.
	71414	2 in. EZ Set Post Brackets (pair with hardware - optional)
	16959	End Channel 7/8 in. x 1 in. x 59-7/8 in.

Note: End channels must be attached to posts.

- TOP ACCENT RAIL

  PALLET QUANTITY = 120

  2" x 3-1/2" x 95"
- B LATTICE PANEL
  1 piece of 13" x 91-1/2"
  1-1/4" x 1/4" strips
- **VERTICAL CHANNEL**2 pieces of 5/8" x 1" x 13-1/8"
- HORIZONTAL CHANNEL
  2 pieces of 5/8" x 1" x 90-3/4"
- TOP RAIL PALLET
  QUANTITY = 84
  2" x 6" x 95" Deco rail ribbed.
- PICKETS PALLET QUANTITY =
  12 Fill Kits 7/8" x 7" x 33-1/2"
  Section includes 13 pickets.

**G END CHANNEL** SUPPLIED:

7/8" x 1" x 59-7/8" FIELD CUT: 7/8" x 1" x 31"

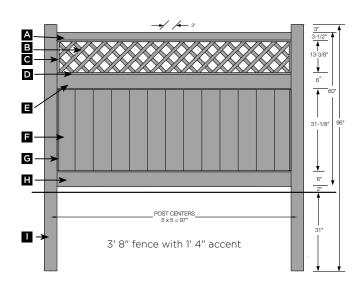
BOTTOM RAIL

PALLET QUANTITY = 84 2" x 6" x 95" Deco rail ribbed. Includes steel channel.

POST
PALLET QUANTITY = 48

 $5'' \times 5'' \times 96''$ 

Racks up to 10 degrees\*
\*Accents will reduce the degree of rack



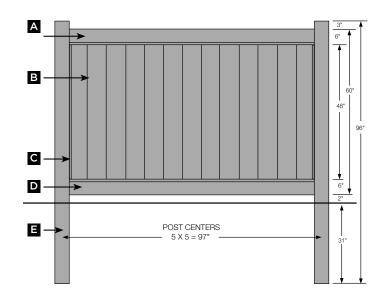
For colors, add color letters to item number: Almond (AL), Clay (C). Note: Mixed color sections must be ordered as components; pricing will be higher than standard sections. PRODUCT

QUANTITY	NUMBER	DESCRIPTION		
FENCE SECTIONS				
	206459	Chesterfield Fence Section (5 ft. x 8 ft.)		
		A, B, C, D and section hardware. Post and caps sold separately.		
5 IN. X 5 IN.		Covery Doct E in v. E in v. OC in		
	673315	Corner Post 5 in. x 5 in. x 96 in.		
	673325	Line Post 5 in. x 5 in. x 96 in.		
	673335	End Post 5 in. x 5 in. x 96 in.		
DOCT CARC	679096	Blank Post Heavy Wall 5 in. x 5 in. x 96 in.		
POST CAPS	70493	Ball Cap 5 in. x 5 in.		
	70493 70416	Gothic Cap Ext 5 in. x 5 in.		
	70416 70418	Flat Cap Ext 5 in. x 5 in.		
		·		
GATES (har	70427 dware ordered	New England Cap Ext 5 in. x 5 in.		
OATES (IIdi)	42723	Gate Kit (builds up to 50-1/2 in. wide gate)		
	70027	Gate Extension Kit (builds up to 70 in. gate) gate kit must also be ordered		
	427054	Preassembled Gate 36-1/2 in. Wide		
	437054	Preassembled Gate 50-1/2 in. Wide		
	447054	Preassembled Gate 64-3/4 in. Wide		
	70095	Aluminum 5 in. x 5 in. x 94 in. Gate Post Stiffener		
	27635	Drop Pin Kit		
	27742	5 ft. to 6 ft. Height Gate Hardware (self-closing hinges and latch)		
	27745	Deluxe Key Entry Nylon Gate Hardware (5 ft. and 6 ft. height fence)		
	27752	Plus Key Entry Nylon Gate Hardware (5 ft. and 6 ft. height fence)		
	27747	LokkLatch Magnetic Gate Hardware (5 ft. and 6 ft. height fence)		
	27747	Standard Stainless Steel Gate Hardware Pebble Black Finish		
Note: Gato kit		/2 in. x 4 in. up-rights, caps and screws. Rails and pickets ordered separately.		
	EXTRA MATER			
	70090	Steel Reinforcement Channel x 92 in. for 2 in. x 6 in. Rail		
	619095	Chesterfield Deco Channeled Top Rail 2 in. x 6 in. x 95 in.		
	614895	2 in. x 6 in. x 95 in. Deco Top/Bottom Rail with Steel		
	60783P	Lock Rings (order 2 per rail) Qty: 24		
	469050F	Chesterfield Fence Fill Kit 7/8 in. x 7 in. x 50-3/4 in. Tongue and Groove (13 pc)		
	71414	2 in. EZ Set Post Brackets (pair with hardware - optional)		
	16959	End Channel 7/8 in. x 1 in. x 59-7/8 in.		
Note: End cha		ttached to posts.		

- TOP RAIL PALLET QUANTITY = 84
  2" x 6" x 95" Deco rail ribbed.
  Note: Clay color includes steel in top rail
- **PICKETS** PALLET QUANTITY = 12 Fill Kits Section includes 13 pickets of 7/8" x 7" x 50-3/4"
- C END CHANNEL SUPPLIED: 7/8" x 1" x 59-7/8" FIELD CUT: 7/8" x 1" x 47-7/8"
- **D BOTTOM RAIL** PALLET QUANTITY = 84 2" x 6" x 95" Deco rail ribbed. Includes steel channel.
- POST PALLET QUANTITY = 48
  5" x 5" x 96"

Racks up to 10 degrees





For colors, add color letters to item number: Almond (AL), Clay (C), Grey (G).

Note: Mixed color sections must be ordered as components; pricing will be higher than standard sections.

PRODUCT

OLIANITITY	PRODUCT	DESCRIPTION
QUANTITY	NUMBER	DESCRIPTION
FENCE SECT		Charterfield Force Castion (C ft v 0 ft)
Nota, Fance	206469	Chesterfield Fence Section (6 ft. x 8 ft.)
5 IN. X 5 IN.		A, B, C, D and section hardware. Post and caps sold separately.
3 III. X 3 III.	673415	Corner Post 5 in. x 5 in. x 107 in.
	673425	Line Post 5 in. x 5 in. x 107 in.
	71106	Aluminum 5 in. x 5 in. x 106 in. Line Post Stiffener
	673435	End Post 5 in. x 5 in. x 107 in.
	679108	Blank Post Heavy Wall 5 in. x 5 in. x 107 in.
	70148	Aluminum 5 in. x 5 in. x 48 in. Line Post Stiffener Kit (required for WindZone system)
POST CAPS	70140	Administration with a second control of the control
	70493	Ball Cap 5 in. x 5 in.
	70416	Gothic Cap Ext 5 in. x 5 in.
	70418	Flat Cap Ext 5 in. x 5 in.
	70427	New England Cap Ext 5 in. x 5 in.
GATES (har	dware ordered	<del>-</del> ·
	42724	Gate Kit (builds up to 50-1/2 in. wide gate)
	70027	Gate Extension Kit (builds up to 70 in. gate) gate kit must also be ordered
	427055	Preassembled Gate 36-1/2 in. Wide
	437055	Preassembled Gate 50-1/2 in. Wide
	447055	Preassembled Gate 64-3/4 in. Wide
	70106	Aluminum 5 in. x 5 in. x 106 in. Gate Post Stiffener
	27635	Drop Pin Kit
	27742	5 ft. to 6 ft. Height Gate Hardware (self-closing hinges and latch)
	27745	Deluxe Key Entry Nylon Gate Hardware (5 ft. and 6 ft. height fence)
	27752	Plus Key Entry Nylon Gate Hardware (5 ft. and 6 ft. height fence)
	27747	LokkLatch Magnetic Gate Hardware (5 ft. and 6 ft. height fence)
	27731	Standard Stainless Steel Gate Hardware Pebble Black Finish
Note: Gate kit	s include (2) 2-1/	2 in. x 4 in. up-rights, caps and screws. Rails and pickets ordered separately.
OPTIONAL/I	EXTRA MATER	
	70090	Steel Reinforcement Channel x 92 in. for 2 in. x 6 in. Rail
	619095	Chesterfield Deco Channeled Top Rail 2 in. x 6 in. x 95 in.
	614895	2 in. x 6 in. x 95 in. Deco Top/Bottom Rail with Steel
	60783P	Lock Rings (order 2 per rail) Qty: 24
	469062F	Chesterfield Fence Fill Kit 7/8 in. x 7 in. x 62-3/4 in. Tongue and Groove (13 pc)
	71414	2 in. EZ Set Post Brackets (pair with hardware - optional)
	16959	End Channel 7/8 in. x 1 in. x 59-7/8 in.

A TOP RAIL PALLET QUANTITY = 84 2" x 6" x 95" Deco rail ribbed.

Note: Clay color includes steel in top rail.

Note: End channels must be attached to posts.

- **B PICKETS** PALLET QUANTITY = 12 Fill Kits Section includes 13 pickets of 7/8" x 7" x 62-3/4".
- **END CHANNEL** 7/8" × 1" × 59-7/8"
- **BOTTOM RAIL** PALLET QUANTITY = 84 2" x 6" x 95" Deco rail ribbed. Includes steel channel.
- POST PALLET QUANTITY = 48 5" x 5" x 107"

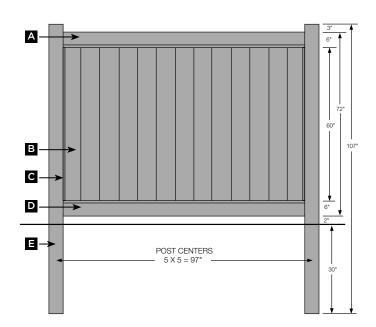
#### Racks up to 10 degrees



FEATURING WINDZONE-TECHNOLOGY



MEETS POOL CODE



Note: Mixed color sections must be ordered as components; pricing will be higher than standard sections.

For Almond, add (AL) to item number.

PRODUCT NUMBER DESCRIPTION

FENCE	SECTION

QUANTITY

207319 Chesterfield Fence Section with S Curve (6 ft. x 8 ft. with 24 in. drop)

Note: Fence section includes A, B, C, D and section hardware. Post and caps sold separately. Curved rail pre-cut for 8 ft. panel; pickets must be field cut. Post for S Curve is standard Chesterfield post.

5 IN. X 5 IN. POSTS - 6 FT FND

Э	IN. X 5 IN.	PUSIS - 6 FT.	END
		673415	Corner Post 5 in. x 5 in. x 107
		673425	Line Post 5 in. x 5 in. x 107 in.

71106 Aluminum 5 in. x 5 in. x 106 in. Line Post Stiffener

\_\_\_\_\_ 673435 End Post 5 in. x 5 in. x 107 in.

679108 Blank Post Heavy Wall 5 in. x 5 in. x 107 in.

#### 5 IN. X 5 IN. POSTS - 4 FT. END

#### POST CAPS

\_\_\_\_\_ 70493 Ball Cap 5 in. x 5 in.

70416 Gothic Cap Ext 5 in. x 5 in.

70418 Flat Cap Ext 5 in. x 5 in.

70427 New England Cap Ext 5 in. x 5 in.

#### OPTIONAL/EXTRA MATERIAL

Note: End channels must be attached to posts. Pickets require field cutting.

## A TOP RAIL

2" x 6" x 108" S Curve Deco rail ribbed.

#### B PICKETS

Section includes 13 pickets of  $7/8" \times 7" \times 62-3/4"$ 

#### C END CHANNEL

7/8" × 1" × 59-7/8"

#### D BOTTOM RAIL

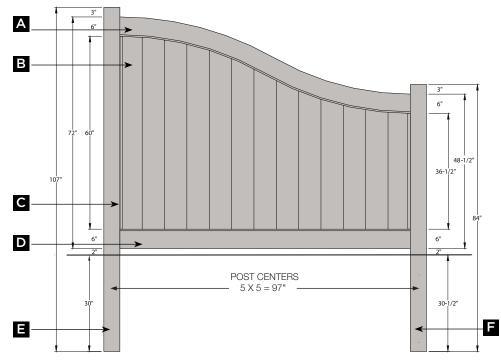
2" x 6" x 95" Deco rail ribbed. Includes steel channel.

#### POST

5" × 5" × 107"

#### POST

5" x 5" x 84"



## 6 ft. High / 8 ft. Wide / 24 in. Drop

Select one of the available colors
■ Almond ■ White

For Almond, add (AL) to item number.

Note: Mixed color sections must be ordered as components; pricing will be higher than standard sections.

	PRODUCT	
QUANTITY	NUMBER	DESCRIPTION
FENCE SECT	ΓΙΟΝ	
	207309	Chesterfield Fence Section with Swoop Top Rail (6 ft. x 8 ft. with 24 in. drop)
		A, B, C, D and section hardware. Post and caps sold separately. Curved rail pre-cut for 8 ft. It. Swoop posts are routed special; see top view illustrations.
5 IN. X 5 IN.	POSTS - 6 FT	. END
	673801L	Transition Left Corner Post 5 in. x 5 in. x 107 in.
	673801R	Transition Right Corner Post 5 in. x 5 in. x 107 in.
	673802	Transition Line Post 5 in. x 5 in. x 107 in.
	673803	End Post for Swoop 5 in. x 5 in. x 107 in.
	679108	Blank Post Heavy Wall 5 in. x 5 in. x 107 in.
5 IN. X 5 IN.	POSTS - 4 FT	. END
	642715	Corner Post 5 in. x 5 in. x 84 in.
	642725	Line Post 5 in. x 5 in. x 84 in.
	642735	End Post 5 in. x 5 in. x 84 in.
	539084	Blank Post 5 in. x 5 in. x 84 in.
POST CAPS		
	70493	Ball Cap 5 in. x 5 in.
- <u></u> -	70416	Gothic Cap Ext 5 in. x 5 in.
	70417	Flat Cap Int 5 in. x 5 in.
	70418	Flat Cap Ext 5 in. x 5 in.
	70427	New England Cap Ext 5 in. x 5 in.
OPTIONAL/E	EXTRA MATER	IAL
	70090	Steel Reinforcement Channel x 92 in. for 2 in. x 6 in. Rail
	619301	Chesterfield 2 in. x 6 in. x 108 in. Deco Swoop Top Rail

2 in. x 6 in. x 95 in. Deco Top/Bottom Rail with Steel

2 in. EZ Set Post Brackets (pair with hardware - optional)

Chesterfield Fence Fill Kit 7/8 in. x 7 in. x 62-3/4 in. Tongue and Groove (13 pc)

Lock Rings (order 2 per rail) Qty: 24

\_\_\_\_\_ 16959 End Channel 7/8 in. x 1 in. x 59-7/8 in. Note: End channels must be attached to posts. Pickets require field cutting.

A TOP RAIL 2" × 6" × 108"

Deco rail ribbed.

B PICKETS
Section includes 13 pickets of 7/8" x 7" x 62-3/4"

614895 60783P

71414

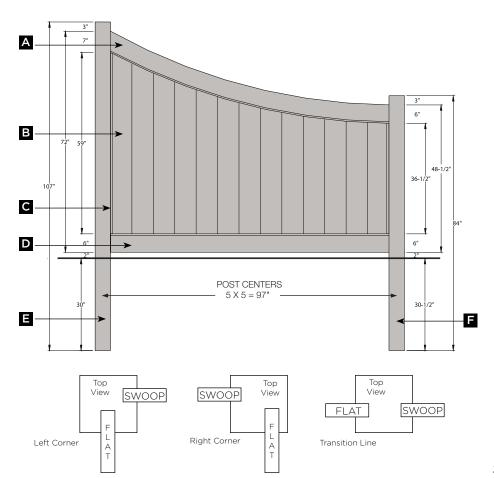
469062F

END CHANNEL
SUPPLIED: 7/8" x 1" x 59-7/8"
FIELD CUT: 7/8" x 1" x 58-7/8"

**D BOTTOM RAIL** 2" x 6" x 95" Deco rail ribbed. Includes steel channel.

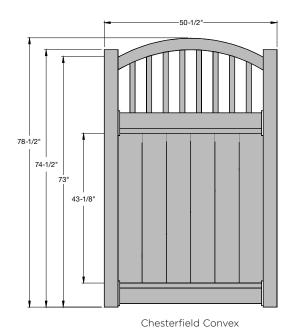
POST 5" × 5" × 107"

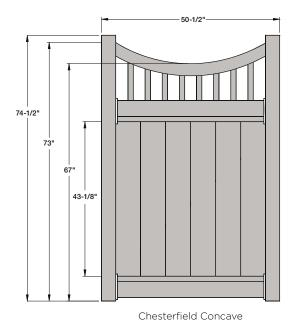
**POST** 5" × 5" × 84"



#### **Decorative Gates**

	QUANTITY	PRODUCT NUMBER	DESCRIPTION
_	QUANTITY	NUMBER	
		42727	Convex Victorian Preassembled Gate 50-1/2 in. Wide
		437060	Concave Victorian Preassembled Gate 50-1/2 in. Wide
		27742	5 ft. to 6 ft. Height Gate Hardware (self-closing hinges and latch)
		27745	Deluxe Key Entry Nylon Gate Hardware (5 ft. and 6 ft. height fence)
		27752	Plus Key Entry Nylon Gate Hardware (5 ft. and 6 ft. height fence)
		27747	LokkLatch Magnetic Gate Hardware (5 ft. and 6 ft. height fence)
		27731	Standard Stainless Steel Gate Hardware Pebble Black Finish
		70106	Aluminum 5 in. x 5 in. x 106 in. Gate Post Stiffener
		27635	Drop Pin Kit





Note: Mixed color sections must be ordered as components; pricing will be higher than standard sections. **PRODUCT** 

QUANTITY	NUMBER	DESCRIPTION
FENCE SECT	TIONS	
	22056	Chesterfield Fence Section with Lattice Accent (6 ft. x 8 ft.)
		A, B, C, D, E, F, G, H and section hardware. Post and caps sold separately.
5 IN. X 5 IN.		Corpor Part F in v F in v 107 in
	68021	Corner Post 5 in. x 5 in. x 107 in.
	68022	Line Post 5 in. x 5 in. x 107 in.  Aluminum 5 in. x 5 in. x 106 in. Line Post Stiffener
	71106 68023	End Post 5 in. x 5 in. x 107 in.
	679108	Blank Post Heavy Wall 5 in. x 5 in. x 107 in.
POST CAPS	70148	Aluminum 5 in. x 5 in. x 48 in. Line Post Stiffener Kit (required for WindZone system)
FOST CAFS	70493	Ball Cap 5 in. x 5 in.
	70416	Gothic Cap Ext 5 in. x 5 in.
	70418	Flat Cap Ext 5 in. x 5 in.
	70427	New England Cap Ext 5 in. x 5 in.
GATES (har	dware ordered	-
	42725	Gate Kit with Accent (builds up to 50-1/2 in. wide gate)
	70027	Gate Extension Kit (builds up to 70 in. gate) gate kit must also be ordered
	427056	Preassembled Gate with Lattice Accent 36-1/2 in. Wide
	437056	Preassembled Gate with Lattice Accent 50-1/2 in. Wide
	447056	Preassembled Gate with Lattice Accent 64-3/4 in. Wide
	70106	Aluminum 5 in. x 5 in. x 106 in. Gate Post Stiffener
	27635	Drop Pin Kit
	27742	5 ft. to 6 ft. Height Gate Hardware (self-closing hinges and latch)
	27745	Deluxe Key Entry Nylon Gate Hardware (5 ft. and 6 ft. height fence)
	27752	Plus Key Entry Nylon Gate Hardware (5 ft. and 6 ft. height fence)
	27747	LokkLatch Magnetic Gate Hardware (5 ft. and 6 ft. height fence)
	27731	Standard Stainless Steel Gate Hardware Pebble Black Finish
	s include (2) 2-1/. EXTRA MATERI	2 in. x 4 in. up-rights, caps and screws. Rails and pickets ordered separately.  AL
	70090	Steel Reinforcement Channel x 92 in. for 2 in. x 6 in. Rail
	619095	Chesterfield Deco Channeled Top Rail 2 in. x 6 in. x 95 in.
	614895	2 in. x 6 in. x 95 in. Deco Top/Bottom Rail with Steel
	290095	2 in. x 3-1/2 in. x 95 in. Accent Rail
	60783P	Lock Rings (order 2 per rail) Qty: 24
	469046F	Chesterfield Fence Fill Kit 7/8 in. x 7 in. x 45-3/4 in. Tongue and Groove (13 pc)
	444129	13 in. x 91-1/2 in. Lattice Insert (diagonal)
	17991	Horizontal Channel for Lattice 5/8 in. x 1 in. x 90-3/4 in.
	17913	Vertical Channel for Lattice 5/8 in. x 1 in. x 13-1/8 in.
	71414	2 in. EZ Set Post Brackets (pair with hardware - optional)
	16959	End Channel 7/8 in. x 1 in. x 59-7/8 in.

Note: End channels must be attached to posts.

# A TOP ACCENT RAIL PALLET QUANTITY = 120

2" x 3-1/2" x 95"

### B LATTICE PANEL

1 piece of 13" x 91-1/2" 1-1/4" x 1/4" strips

#### C HORIZONTAL CHANNEL

2 Pieces of 5/8" x 1" x 90 -3/4"

#### D VERTICAL CHANNEL

2 Pieces of 5/8" x 1" x 13-1/8"

#### **TOP RAIL**

PALLET QUANTITY = 84 2" × 6" × 95" Deco rail ribbed.

#### F PICKETS

PALLET QUANTITY = 12 Fill Kits Section includes 13 pickets of 7/8" x 7" x 45-3/4"

## G END CHANNEL

Supplied: 7/8" x 1" x 59-7/8" Field cut: 7/8" x 1" x 43"

#### BOTTOM RAIL

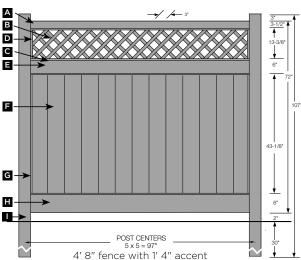
PALLET QUANTITY = 84 2" x 6" x 95" Deco rail ribbed. Includes steel channel.

#### POST

PALLET QUANTITY = 48 5" x 5" x 107"

#### Racks up to 10 degrees\*

\*Accents will reduce the degree of rack.





**FEATURING** WINDZONE» **TECHNOLOGY** 



**MEETS POOL** CODE

Note: Mixed color sections must be ordered as components; pricing will be higher than standard sections. PRODUCT

QUANTITY	NUMBER	DESCRIPTION			
	FENCE SECTIONS				
	22096	Chesterfield Fence Section with Huntington Accent (6 ft. x 8 ft.)			
		A, B, C, D, E, F and section hardware. Post and caps sold separately.			
5 IN. X 5 IN		Hadisələr Assaul Carres Best Eisa Eisa 107's			
	68051	Huntington Accent Corner Post 5 in. x 5 in. x 107 in.			
	68052	Huntington Accent Line Post 5 in. x 5 in. x 107 in.			
	71106	Aluminum 5 in. x 5 in. x 106 in. Line Post Stiffener			
	68053	Huntington Accent End Post 5 in. x 5 in. x 107 in.			
	679108	Blank Post Heavy Wall 5 in. x 5 in. x 107 in.			
POST CAPS		Pall Can Fig. v. Fig.			
	70493	Ball Cap 5 in. x 5 in.			
	70416	Gothic Cap Ext 5 in. x 5 in.			
	70418	Flat Cap Ext 5 in. x 5 in.			
CATEC (har	70427	New England Cap Ext 5 in. x 5 in.			
GATES (Har	dware ordered 42726	Huntington Accent Gate Kit (builds up to 50-1/2 in. wide gate)			
	70027	Gate Extension Kit (builds up to 70 in. gate) gate kit must also be ordered			
	427059	Preassembled Gate with Huntington Accent 36-1/2 in. Wide			
	437059	Preassembled Gate with Huntington Accent 50-1/2 in. Wide			
	447059	Preassembled Gate with Huntington Accent 50-1/2 in. Wide  Preassembled Gate with Huntington Accent 64-3/4 in. Wide			
	70106	Aluminum 5 in. x 5 in. x 106 in. Gate Post Stiffener			
	27635				
	27635 27742	Drop Pin Kit			
		5 ft. to 6 ft. Height Gate Hardware (self-closing hinges and latch)			
	27745	Deluxe Key Entry Nylon Gate Hardware (5 ft. and 6 ft. height fence)			
	27752	Plus Key Entry Nylon Gate Hardware (5 ft. and 6 ft. height fence)			
	27747	LokkLatch Magnetic Gate Hardware (5 ft. and 6 ft. height fence)			
Nista Cata I	27731	Standard Stainless Steel Gate Hardware Pebble Black Finish			
OPTIONAL /	EXTRA MATER	/2 in. x 4 in. up-rights, caps and screws. Rails and pickets ordered separately.			
OI HOIWIL	70090	Steel Reinforcement Channel x 92 in. for 2 in. x 6 in. Rail			
	61495	Chesterfield Huntington 2 in. x 6 in. x 95 in. Deco Top Rail Routed			
	614895	2 in. x 6 in. x 95 in. Deco Top/Bottom Rail with Steel			
	290564	2 in. x 3-1/2 in. x 95 in. Routed Mid Rail			
	60783P	Lock Rings (order 2 per rail) Qty: 24			
	469046F	Chesterfield Fence Fill Kit 7/8 in. x 7 in. x 45-3/4 in. Tongue and Groove (13 pc)			
	388017	Accent Picket 1-1/2 in. x 1-1/2 in. x 16-1/2 in. with Pointed Cap			
	388020	Chesterfield Huntington Accent Picket 1-1/2 in. x 1-1/2 in. x 19-1/2 in. with Pointed Cap			
	71414	2 in. EZ Set Post Brackets (pair with hardware - optional)			
	16959	End Channel 7/8 in. x 1 in. x 59-7/8 in.			
	10333	Little Chairlier 7/0 III. X 1 III. X 33-7/0 III.			

Note: End channels must be attached to posts.

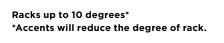
- **TOP ACCENT RAIL** PALLET QUANTITY = 120 2" × 3-1/2" × 95"
- B PICKETS

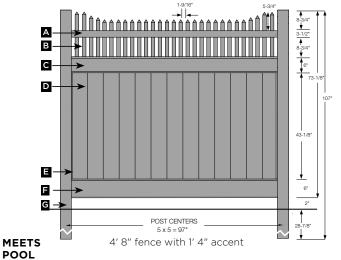
8 pieces of 1-1/2" x 1-1/2" x 19-1/2" (field cut to achieve desired scallop) 21 pieces of 1-1/2" x 1-1/2" x 16-1/2"

- **TOP RAIL** PALLET QUANTITY = 84 2" x 6" x 95" Deco rail ribbed.
- **PICKETS** PALLET QUANTITY = 12 Fill Kits Section includes 13 pickets of 7/8" x 7" x 45-3/4"
- **E** END CHANNEL

SUPPLIED: 7/8" x 1" x 59-7/8" FIELD CUT: 7/8" x 1" x 43"

- **BOTTOM RAIL** PALLET QUANTITY = 84 2" x 6" x 95" Deco rail ribbed. Includes steel channel.
- **POST** PALLET QUANTITY = 48 5" × 5" × 107"





Note: Mixed color sections must be ordered as components; pricing will be higher than standard sections. PRODUCT

QUANTITY	NUMBER	DESCRIPTION
FENCE SECT	TIONS	
	22076	Chesterfield Fence Section with Victorian Accent (6 ft. x 8 ft.)
		A, B, C, D, E, F and section hardware. Post and caps sold separately.
5 IN. X 5 IN.	68021	Corner Post 5 in. x 5 in. x 107 in.
	68022	Line Post 5 in. x 5 in. x 107 in.
		Aluminum 5 in. x 5 in. x 107 in.
	71106	End Post 5 in. x 5 in. x 100 in.
	68023	
POST CAPS	679108	Blank Post Heavy Wall 5 in. x 5 in. x 107 in.
PUST CAPS	70493	Ball Cap 5 in. x 5 in.
-	70493	Gothic Cap Ext 5 in. x 5 in.
	70418	Flat Cap Ext 5 in. x 5 in.
	70418	New England Cap Ext 5 in. x 5 in.
GATES (har	dware ordered	<del>-</del>
OATES (Hall	42725	Gate Kit with Accent (builds up to 50-1/2 in. wide gate)
	70027	Gate Extension Kit (builds up to 70 in. gate) gate kit must also be ordered
	427057	Preassembled Gate with Victorian Accent 36-1/2 in. Wide
	437057	Preassembled Gate with Victorian Accent 50-1/2 in. Wide
	447057	Preassembled Gate with Victorian Accent 64-3/4 in. Wide
	70106	Aluminum 5 in. x 5 in. x 106 in. Gate Post Stiffener
	27635	Drop Pin Kit
	27742	5 ft. to 6 ft. Height Gate Hardware (self-closing hinges and latch)
	27745	Deluxe Key Entry Nylon Gate Hardware (5 ft. and 6 ft. height fence)
	27752	Plus Key Entry Nylon Gate Hardware (5 ft. and 6 ft. height fence)
	27747	LokkLatch Magnetic Gate Hardware (5 ft. and 6 ft. height fence)
	27731	Standard Stainless Steel Gate Hardware Pebble Black Finish
Note: Gate kit		/2 in. x 4 in. up-rights, caps and screws. Rails and pickets ordered separately.
OPTIONAL/I	EXTRA MATER	TAL
	70090	Steel Reinforcement Channel x 92 in. for 2 in. x 6 in. Rail
	61997	2 in. x 6 in. x 95 in. Deco Top Rail - Victorian Accent
	614895	2 in. x 6 in. x 95 in. Deco Top/Bottom Rail with Steel
	60783P	Lock Rings (order 2 per rail) Qty: 24
	469046F	Chesterfield Fence Fill Kit 7/8 in. x 7 in. x 45-3/4 in. Tongue and Groove (13 pc)
	319017	7/8 in. x 1-1/2 in. x 17-3/4 in. Accent Picket
	290565	2 in. x 3-1/2 in. x 95 in. Routed Rail Victorian Accent
	71414	2 in. EZ Set Post Brackets (pair with hardware - optional)
	16959	End Channel 7/8 in. x 1 in. x 59-7/8 in.

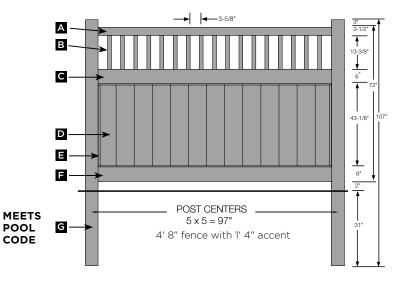
Note: End channels must be attached to posts.

- **TOP ACCENT RAIL** PALLET QUANTITY = 120 2" × 3-1/2" × 95"
- **ACCENT PICKET**17 pieces of 7/8" x 1-1/2" x 17-3/4"
- TOP RAIL PALLET QUANTITY = 84
  2" x 6" x 95" Deco rail ribbed.
- PICKETS PALLET QUANTITY = 12 Fill Kits 7/8" x 7" x 45-3/4" Section includes 13 pickets.
- END CHANNEL

  SUPPLIED: 7/8" x 1" x 59-7/8"

  FIELD CUT: 7/8" x 1" x 43"
- **BOTTOM RAIL** PALLET QUANTITY = 84 2" x 6" x 95" Deco rail ribbed. Includes steel channel
- **POST** PALLET QUANTITY = 48 5" x 5" x 107"

Racks up to 10 degrees\*
\*Accents will reduce the degree of rack.



QUANTITY	PRODUCT NUMBER	DESCRIPTION			
	FENCE SECTIONS				
	22006	Chesterfield Fence Section with Westminster Accent (6 ft. x 8 ft.)			
		A, B, C, D, E, F, G, H and section hardware. Post and caps sold separately.			
5 IN. X 5 IN.	POSTS 68021	Corner Post 5 in. x 5 in. x 107 in.			
	68022	Line Post 5 in. x 5 in. x 107 in.  Aluminum 5 in. x 5 in. x 106 in. Line Post Stiffener			
	71106	End Post 5 in. x 5 in. x 107 in.			
	68023 679108	Blank Post Heavy Wall 5 in. x 5 in. x 107 in.			
POST CAPS	679108	Bidrik Post Heavy Wall 5 III. X 5 III. X 107 III.			
FOST CAFS	70493	Ball Cap 5 in. x 5 in.			
	70416	Gothic Cap Ext 5 in. x 5 in.			
	70418	Flat Cap Ext 5 in. x 5 in.			
	70427	New England Cap Ext 5 in. x 5 in.			
GATES (har	dware ordered	-			
	42725	Gate Kit with Accent (builds up to 50-1/2 in. wide gate)			
	70027	Gate Extension Kit (builds up to 70 in. gate) gate kit must also be ordered			
	427058	Preassembled Gate with Westminster Accent 36-1/2 in. Wide			
	437058	Preassembled Gate with Westminster Accent 50-1/2 in. Wide			
	447058	Preassembled Gate with Westminster Accent 64-3/4 in. Wide			
	70106	Aluminum 5 in. x 5 in. x 106 in. Gate Post Stiffener			
	27635	Drop Pin Kit			
	27742	5 ft. to 6 ft. Height Gate Hardware (self-closing hinges and latch)			
	27745	Deluxe Key Entry Nylon Gate Hardware (5 ft. and 6 ft. height fence)			
	27752	Plus Key Entry Nylon Gate Hardware (5 ft. and 6 ft. height fence)			
	27747	LokkLatch Magnetic Gate Hardware (5 ft. and 6 ft. height fence)			
	27731	Standard Stainless Steel Gate Hardware Pebble Black Finish			
	s include (2) 2-1/ EXTRA MATER	/2 in. x 4 in. up-rights, caps and screws. Rails and pickets ordered separately.			
	70090	Steel Reinforcement Channel x 92 in. for 2 in. x 6 in. Rail			
	619095	Chesterfield Deco Channeled Top Rail 2 in. x 6 in. x 95 in.			
	614895	2 in. x 6 in. x 95 in. Deco Top/Bottom Rail with Steel			
	290095	2 in. x 3-1/2 in. x 95 in. Accent Rail			
	60783P	Lock Rings (order 2 per rail) Qty: 24			
	469046F	Chesterfield Fence Fill Kit 7/8 in. x 7 in. x 45-3/4 in. Tongue and Groove (13 pc)			
	446138	Chesterfield Westminster 13 in. x 91-1/2 in. Lattice Insert (square)			
	17913	Vertical Channel for Lattice 5/8 in. x 1 in. x 13-1/8 in.			
	17991	Horizontal Channel for Lattice 5/8 in. x 1 in. x 90-3/4 in.			
	71414	2 in. EZ Set Post Brackets (pair with hardware - optional)			
	16959	End Channel 7/8 in. x 1 in. x 59-7/8 in.			
Note: End cha	annels must be a	ttached to posts.			

# A TOP ACCENT RAIL

PALLET QUANTITY = 120 2" x 3-1/2" x 95"

#### B LATTICE PANEL

1 piece of 13" x 91-1/2" 1-1/4" x 1/4" Strips.

#### C HORIZONTAL CHANNEL 2 pieces 5/8" x 1" x 90-3/4"

# VERTICAL CHANNEL 2 pieces 5/8" x 1" x 13-1/8"

## TOP RAIL

PALLET QUANTITY = 84 2" x 6" x 95" Deco rail ribbed.

## F PICKETS

PALLET QUANTITY = 12 Fill Kits Section includes 13 pickets of 7/8" x 7" x 45-3/4"

#### G END CHANNEL

SUPPLIED: 7/8" x 1" x 59-7/8" FIELD CUT: 7/8" x 1" x 43"

#### BOTTOM RAIL

PALLET QUANTITY = 84 2" x 6" x 95" Deco rail ribbed. Includes steel channel

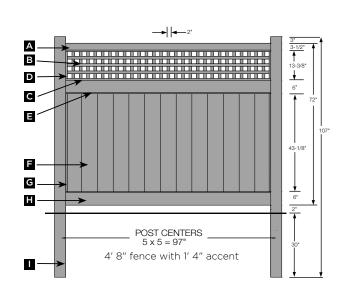
#### **POST**

PALLET QUANTITY = 48  $5'' \times 5'' \times 107''$ 

#### Racks up to 10 degrees\* \*Accents will reduce the degree of rack.



**MEETS POOL** CODE



#### Privacy Chesterfield with CertaGrain Texture

#### 4 ft. High / 8 ft. Wide

Select one of the available colors

Almond ■ Arbor Blend ■ Arctic Blend

Brazilian Blend ■ Clay

Frontier Blend ■ Sierra Blend

Timber Blend ■ Weathered Blend

White

For colors, add color letters to item number: Almond (AL), Arbor Blend (AR4), Arctic Blend (AC4), Brazilian Blend (BR4), Clay (C), Frontier Blend (FB4), Sierra Blend (SB4), Timber Blend (TB4), Weathered Blend (WB4).

Note: Mixed color sections must be ordered as components; pricing will be higher than standard sections.

PRODUCT

QUANTITY	NUMBER	DESCRIPTION		
FENCE SECTIONS				
	30644	Chesterfield Fence Section with CertaGrain Texture (4 ft. x 8 ft.)		
		A, B, C, D and section hardware. Post and caps sold separately.		
5 IN. X 5 IN.		CertaGrain Corner Post 5 in. x 5 in. x 84 in.		
	75301	CertaGrain Line Post 5 in. x 5 in. x 84 in.		
	75302	CertaGrain End Post 5 in. x 5 in. x 84 in.  CertaGrain End Post 5 in. x 5 in. x 84 in.		
	75303			
POST CAPS	759084	CertaGrain Blank Post 5 in. x 5 in. x 84 in.		
POST CAPS	70444	CertaGrain Flat Top Cap Ext 5 in. x 5 in.		
	70444	Textured New England Cap 5 in. x 5 in.		
GATES (har	dware ordered			
OATES (Hall	31841	CertaGrain Textured Gate Kit (builds up to 50-1/2 in. wide gate)		
	70027	Gate Extension Kit (builds up to 70 in. gate) gate kit must also be ordered		
	328041	CertaGrain Preassembled Gate 50-1/2 in. Wide		
	70095	Aluminum 5 in. x 5 in. x 94 in. Gate Post Stiffener		
	27635	Drop Pin Kit		
	27742	5 ft. to 6 ft. Height Gate Hardware (self-closing hinges and latch)		
	27745	Deluxe Key Entry Nylon Gate Hardware (5 ft. and 6 ft. height fence)		
	27743	Plus Key Entry Nylon Gate Hardware (5 ft. and 6 ft. height fence)		
	27747	LokkLatch Magnetic Gate Hardware (5 ft. and 6 ft. height fence)		
	27747	Standard Stainless Steel Gate Hardware Pebble Black Finish		
Note: Gato kit		/2 in. x 4 in. up-rights, caps and screws. Rails and pickets ordered separately.		
	EXTRA MATER			
	70090	Steel Reinforcement Channel x 92 in. for 2 in. x 6 in. Rail		
	749095	Chesterfield CertaGrain Top Rail 2 in. x 6 in. x 95 in.		
	744095	CertaGrain 2 in. x 6 in. x 95 in. Top/Bottom Rail with Steel		
	60783P	Lock Rings (order 2 per rail) Qty: 24		
	769040F	Chesterfield CertaGrain 7/8 in. x 7 in. x 39-1/4 in. Tongue and Groove Fill Kit (13 pc)		
	71414	2 in. EZ Set Post Brackets (pair with hardware - optional)		
	26948	End Channel 7/8 in. x 1 in. x 47-7/8 in.		
Note: End cha		ttached to posts.		

TOP RAIL PALLET QUANTITY = 84
2" x 6" x 95" rail ribbed.
Note: Arbor Blend, Arctic Blend, Brazilian Blend,
Clay, Frontier Blend, Sierra Blend, Timber Blend and
Weathered Blend colors include steel in top rail.

B PICKETS PALLET QUANTITY = 12 Fill Kits
Section includes 13 pickets of 7/8" x 7" x 39-1/4"

END CHANNEL
SUPPLIED: 7/8" x 1" x 47-7/8"

FIELD CUT: 7/8" x 1" x 36-3/8"

BOTTOM RAIL PALLET QUANTITY = 84
2" x 6" x 95" rail ribbed.

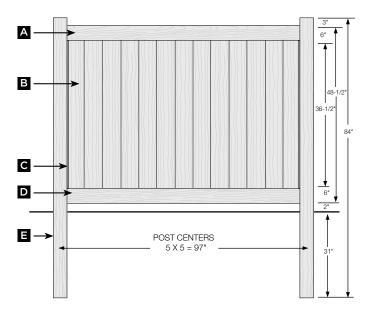
Includes steel channel.

POST PALLET QUANTITY = 48

5" x 5" x 84"

Racks up to 10 degrees





#### Privacy Chesterfield with CertaGrain Texture

#### 5 ft. High / 8 ft. Wide

Select one of the available colors

Almond ■ Arbor Blend ■ Arctic Blend

Brazilian Blend ■ Clay

Frontier Blend ■ Sierra Blend

Timber Blend ■ Weathered Blend

White

For colors, add color letters to item number: Almond (AL), Arbor Blend (AR4), Arctic Blend (AC4), Brazilian Blend (BR4), Clay (C), Frontier Blend (FB4), Sierra Blend (SB4), Timber Blend (TB4), Weathered Blend (WB4).

Note: Mixed color sections must be ordered as components; pricing will be higher than standard sections.

PRODUCT

QUANTITY	NUMBER	DESCRIPTION			
FENCE SEC	FENCE SECTIONS				
	30645	Chesterfield Fence Section with CertaGrain Texture (5 ft. x 8 ft.)			
Note: Fence s 5 IN. X 5 IN.		A, B, C, D and section hardware. Post and caps sold separately.			
S IN. A S IN.	75201	CertaGrain Corner Post 5 in. x 5 in. x 96 in.			
	75202	CertaGrain Line Post 5 in. x 5 in. x 96 in.			
	75202	CertaGrain End Post 5 in. x 5 in. x 96 in.			
	759096	CertaGrain Blank Post Heavy Wall 5 in. x 5 in. x 96 in.			
POST CAPS		Certa Grain Blank 1 65t ricavy Wali 5 III. X 5 III. X 50 III.			
	70444	CertaGrain Flat Top Cap Ext 5 in. x 5 in.			
	70459	Textured New England Cap 5 in. x 5 in.			
GATES (har	dware ordered	separately)			
	31851	CertaGrain Textured Gate Kit (builds up to 50-1/2 in. wide gate)			
	70027	Gate Extension Kit (builds up to 70 in. gate) gate kit must also be ordered			
	318051	CertaGrain Preassembled Gate 36-1/2 in. Wide			
	328051	CertaGrain Preassembled Gate 50-1/2 in. Wide			
	338051	CertaGrain Preassembled Gate 64-3/4 in. Wide			
	70095	Aluminum 5 in. x 5 in. x 94 in. Gate Post Stiffener			
	27635	Drop Pin Kit			
	27742	5 ft. to 6 ft. Height Gate Hardware (self-closing hinges and latch)			
	27745	Deluxe Key Entry Nylon Gate Hardware (5 ft. and 6 ft. height fence)			
	27752	Plus Key Entry Nylon Gate Hardware (5 ft. and 6 ft. height fence)			
	27747	LokkLatch Magnetic Gate Hardware (5 ft. and 6 ft. height fence)			
	27731	Standard Stainless Steel Gate Hardware Pebble Black Finish			
		/2 in. x 4 in. up-rights, caps and screws. Rails and pickets ordered separately.			
OPTIONAL/	EXTRA MATER 70090	Steel Reinforcement Channel x 92 in. for 2 in. x 6 in. Rail			
	749095				
	749095	Chesterfield CertaGrain Top Rail 2 in. x 6 in. x 95 in.			
		CertaGrain 2 in. x 6 in. x 95 in. Top/Bottom Rail with Steel			
	60783P	Lock Rings (order 2 per rail) Qty: 24  Chapterfield Costs Crain 7/9 in x 7 in x 50 7/4 in Tangua and Craous Fill Vit (17 no)			
	769050F	Chesterfield CertaGrain 7/8 in. x 7 in. x 50-3/4 in. Tongue and Groove Fill Kit (13 pc)			
	71414	2 in. EZ Set Post Brackets (pair with hardware - optional)			
Nota, Food -b	26948	End Channel 7/8 in. x 1 in. x 47-7/8 in.			
Note: End channels must be attached to posts.					

A TOP RAIL PALLET QUANTITY = 84

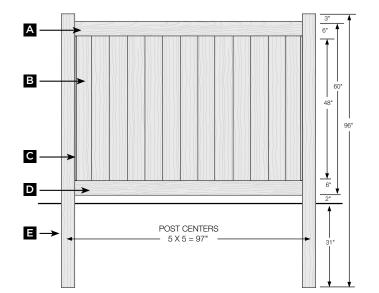
 $2" \times 6" \times 95"$  rail ribbed.

Note: Arbor Blend, Arctic Blend, Brazilian Blend, Clay, Frontier Blend, Sierra Blend, Timber Blend and Weathered Blend colors include steel in top rail.

- **PICKETS** PALLET QUANTITY = 12 Fill Kits Section includes 13 pickets 7/8" x 7" x 50-3/4"
- END CHANNEL 7/8" × 1" × 47-7/8"
- PALLET QUANTITY = 84
  2" x 6" x 95" rail ribbed.
  Includes steel channel.
- **POST** PALLET QUANTITY = 48 5" x 5" x 96"

Racks up to 10 degrees





#### Privacy Chesterfield with CertaGrain Texture

#### 6 ft. High / 8 ft. Wide

Select one of the available colors

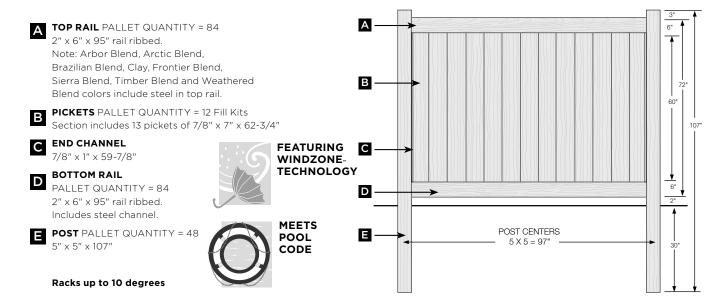
Almond ■ Arbor Blend ■ Arctic Blend
■ Brazilian Blend ■ Clay
■ Frontier Blend ■ Sierra Blend
■ Timber Blend ■ Weathered Blend
■ White

For colors, add color letters to item number: Almond (AL), Arbor Blend (AR4), Arctic Blend (AC4), Brazilian Blend (BR4), Clay (C), Frontier Blend (FB4), Sierra Blend (SB4), Timber Blend (TB4), Weathered Blend (WB4).

Note: Mixed color sections must be ordered as components; pricing will be higher than standard sections.

PRODUCT

QUANTITY	NUMBER	DESCRIPTION		
FENCE SECTIONS				
	30646	Chesterfield Fence Section with CertaGrain Texture (6 ft. x 8 ft.)		
Note: Fence section includes A, B, C, D and section hardware. Post and caps sold separately.				
5 IN. X 5 IN.	75101	CertaGrain Corner Post 5 in. x 5 in. x 107 in.		
	75101 75102	CertaGrain Line Post 5 in. x 5 in. x 107 in.		
	71106	Aluminum 5 in. x 5 in. x 106 in. Line Post Stiffener		
	75103	CertaGrain End Post 5 in. x 5 in. x 107 in.		
	75103 759108	CertaGrain Blank Post Heavy Wall 5 in. x 5 in. x 107 in.		
	70148			
POST CAPS		Aluminum 5 in. x 5 in. x 48 in. Line Post Stiffener Kit (required for WindZone system)		
FOST CAFS	70444	CertaGrain Flat Top Cap Ext 5 in. x 5 in.		
	70459	Textured New England Cap 5 in. x 5 in.		
GATES (har	dware ordered	- ·		
	31861	CertaGrain Textured Gate Kit (builds up to 50-1/2 in. wide gate)		
	70027	Gate Extension Kit (builds up to 70 in. gate) gate kit must also be ordered		
	318061	CertaGrain Preassembled Gate 36-1/2 in. Wide		
	328061	CertaGrain Preassembled Gate 50-1/2 in. Wide		
	338061	CertaGrain Preassembled Gate 64-3/4 in. Wide		
	70106	Aluminum 5 in. x 5 in. x 106 in. Gate Post Stiffener		
	27635	Drop Pin Kit		
	27742	5 ft. to 6 ft. Height Gate Hardware (self-closing hinges and latch)		
	27745	Deluxe Key Entry Nylon Gate Hardware (5 ft. and 6 ft. height fence)		
	27752	Plus Key Entry Nylon Gate Hardware (5 ft. and 6 ft. height fence)		
	27747	LokkLatch Magnetic Gate Hardware (5 ft. and 6 ft. height fence)		
	27731	Standard Stainless Steel Gate Hardware Pebble Black Finish		
		/2 in. x 4 in. up-rights, caps and screws. Rails and pickets ordered separately.		
OPTIONAL/	EXTRA MATER			
	70090	Steel Reinforcement Channel x 92 in. for 2 in. x 6 in. Rail		
	749095	Chesterfield CertaGrain Top Rail 2 in. x 6 in. x 95 in.		
	744095	CertaGrain 2 in. x 6 in. x 95 in. Top/Bottom Rail with Steel		
	60783P	Lock Rings (order 2 per rail) Qty: 24		
	769062F	Chesterfield CertaGrain 7/8 in. x 7 in. x 62-3/4 in. Tongue and Groove Fill Kit (13 pc)		
	71414	2 in. EZ Set Post Brackets (pair with hardware - optional)		
	26960	CertaGrain Textured End Channel 7/8 in. x 1 in. x 59-7/8 in.		
Note: End cha	anneis must be a	ttached to posts.		



Select one of the available colors
■ Arctic Blend ■ Brazilian Blend
■ Sierra Blend ■ Weathered Blend

For colors, add color letters to item number: Arctic Blend (AC4), Brazilian Blend (BR4), Sierra Blend (SB4), Weathered Blend (WB4).

Note: Mixed color sections must be ordered as components; pricing will be higher than standard sections.

	PRODUCI			
QUANTITY	NUMBER	DESCRIPTION		
FENCE SECTIONS				
	30666	Chesterfield Fence Section with CertaGrain Texture Concave/Swoop Top Rail		
Note: Fence s	ection includes ,	A, B, C, D and section hardware. Post and caps sold separately.		
5 IN. X 5 IN.	POSTS			
	75811	CertaGrain Concave/Convex Corner Post 5 in. x 5 in. x 107 in.		
	75812	CertaGrain Concave/Convex Line Post 5 in. x 5 in. x 107 in.		
	71106	Aluminum 5 in. x 5 in. x 106 in. Line Post Stiffener		
	75813	CertaGrain Concave/Convex End Post 5 in. x 5 in. x 107 in.		
	759108	CertaGrain Blank Post Heavy Wall 5 in. x 5 in. x 107 in.		
POST CAPS				
	70444	CertaGrain Flat Top Cap Ext 5 in. x 5 in.		
	70459	Textured New England Cap 5 in. x 5 in.		
OPTIONAL/EXTRA MATERIAL				
	70090	Steel Reinforcement Channel x 92 in. for 2 in. x 6 in. Rail		
	749301	CertaGrain 2 in. x 6 in. Swoop Top Rail		
	744095	CertaGrain 2 in. x 6 in. x 95 in. Top/Bottom Rail with Steel		
	60783P	Lock Rings (order 2 per rail) Qty: 24		
	769062F	Chesterfield CertaGrain 7/8 in. x 7 in. x 62-3/4 in. Tongue and Groove Fill Kit (13 pc)		
	71414	2 in. EZ Set Post Brackets (pair with hardware - optional)		
	26960	CertaGrain Textured End Channel 7/8 in. x 1 in. x 59-7/8 in.		
Note: End cha	annels must be a	ttached to posts. Pickets require field cutting.		

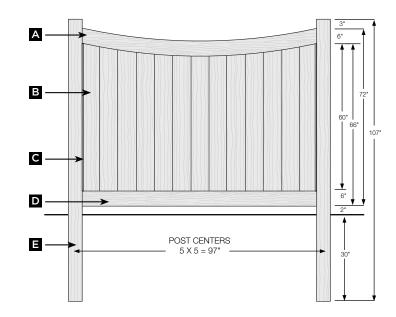
A TOP RAIL PALLET QUANTITY = 84

 $2^{\prime\prime} \times 6^{\prime\prime} \times 97\text{--}1/2^{\prime\prime}$  rail ribbed.

Note: Arctic Blend, Brazilian Blend, Sierra Blend and Weathered Blend colors include aluminum in top rail.

- **B** PICKETS PALLET QUANTITY = 12 Fill Kits Section includes 13 pickets of 7/8" x 7" x 62-3/4"
- END CHANNEL 7/8" × 1" × 59-7/8"
- **D BOTTOM RAIL**PALLET QUANTITY = 84
  2" x 6" x 95" rail ribbed.
  Includes steel channel.
- **POST** PALLET QUANTITY = 48 5" x 5" x 107"





Select one of the available colors
■ Arctic Blend ■ Brazilian Blend
■ Sierra Blend ■ Weathered Blend

For colors, add color letters to item number: Arctic Blend (AC4), Brazilian Blend (BR4), Sierra Blend (SB4), Weathered Blend (WB4).

Note: Mixed color sections must be ordered as components; pricing will be higher than standard sections.

	PRODUCT	
QUANTITY	NUMBER	DESCRIPTION
FENCE SECT	TIONS	
	30657	Chesterfield Fence Section Convex with CertaGrain Texture (5-1/2 ft. x 8 ft.)
		A, B, C, D and section hardware. Post and caps sold separately.
5 IN. x 5 IN.		
	75821	CertaGrain Convex Corner Post 5 in. x 5 in. x 107 in.
	75822	CertaGrain Convex Line Post 5 in. x 5 in. x 107 in.
	71106	Aluminum 5 in. x 5 in. x 106 in. Line Post Stiffener
	75823	CertaGrain Convex End Post 5 in. x 5 in. x 107 in.
	759108	CertaGrain Blank Post Heavy Wall 5 in. x 5 in. x 107 in.
POST CAPS		
	70444	CertaGrain Flat Top Cap Ext 5 in. x 5 in.
	70459	Textured New England Cap 5 in. x 5 in.
OPTIONAL/I	EXTRA MATE	RIAL
	70090	Steel Reinforcement Channel x 92 in. for 2 in. x 6 in. Rail
	749311	Chesterfield CertaGrain Convex Top Rail 2 in. x 6 in. x 96-1/2 in.
	744095	CertaGrain 2 in. x 6 in. x 95 in. Top/Bottom Rail with Steel
	60783P	Lock Rings (order 2 per rail) Qty: 24
	769062F	Chesterfield CertaGrain 7/8 in. x 7 in. x 62-3/4 in. Tongue and Groove Fill Kit (13 pc)
	71414	2 in. EZ Set Post Brackets (pair with hardware - optional)
	26960	CertaGrain Textured End Channel 7/8 in. x 1 in. x 59-7/8 in.
Note: End cha	annels must be a	attached to posts. Pickets require field cutting.

TOP RAIL PALLET QUANTITY = 84
2" x 6" x 96-1/2" convex rail ribbed.
Note: Arctic Blend, Brazilian Blend, Sierra Blend and
Weathered Blend colors include aluminum in top rail.

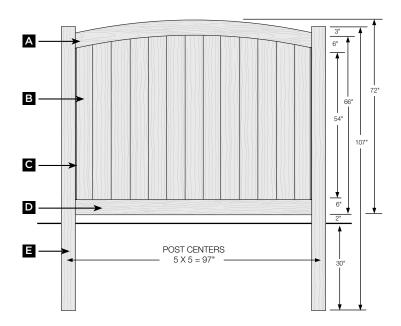
**PICKETS** PALLET QUANTITY = 12 Fill Kits Section includes 13 pickets of 7/8" x 7" x 62-3/4"

**C END CHANNEL** 7/8" × 1" × 59-7/8"

PALLET QUANTITY = 84
2" x 6" x 95" rail ribbed.
Includes steel channel.

**POST** PALLET QUANTITY = 48 5" x 5" x 107"





#### Privacy Chesterfield with CertaGrain Texture - Convex

#### 6-6-1/2 ft. High / 8 ft. Wide

Select one of the available colors
■ Arctic Blend ■ Brazilian Blend
■ Sierra Blend ■ Weathered Blend

For colors, add color letters to item number: Arctic Blend (AC4), Brazilian Blend (BR4), Sierra Blend (SB4), Weathered Blend (WB4).

Note: Mixed color sections must be ordered as components; pricing will be higher than standard sections.

	PRODUCT	a color sections mast be ordered as components, pricing will be migher than standard sections.
QUANTITY	NUMBER	DESCRIPTION
FENCE SEC	TIONS	
	30676	Chesterfield Fence Section Convex with CertaGrain Texture (6 ft. x 8 ft.)
		A, B, C, D and section hardware. Post and caps sold separately.
5 IN. x 5 IN.		
	75811	CertaGrain Concave/Convex Corner Post 5 in. x 5 in. x 107 in.
	75812	CertaGrain Concave/Convex Line Post 5 in. x 5 in. x 107 in.
	71106	Aluminum 5 in. x 5 in. x 106 in. Line Post Stiffener
	75813	CertaGrain Concave/Convex End Post 5 in. x 5 in. x 107 in.
	759108	CertaGrain Blank Post Heavy Wall 5 in. x 5 in. x 107 in.
POST CAPS		
	70444	CertaGrain Flat Top Cap Ext 5 in. x 5 in.
	70459	Textured New England Cap 5 in. x 5 in.
OPTIONAL/	EXTRA MATER	RIAL
	70090	Steel Reinforcement Channel x 92 in. for 2 in. x 6 in. Rail
	749311	Chesterfield CertaGrain Convex Top Rail 2 in. x 6 in. x 96-1/2 in.
	744095	CertaGrain 2 in. x 6 in. x 95 in. Top/Bottom Rail with Steel
	60783P	Lock Rings (order 2 per rail) Qty: 24
	769069F	Chesterfield CertaGrain 7/8 in. x 7 in. x 69 in. Tongue and Groove Fill Kit (13 pc)

2 in. EZ Set Post Brackets (pair with hardware - optional)

CertaGrain Textured End Channel 7/8 in. x 1 in. x 59-7/8 in.

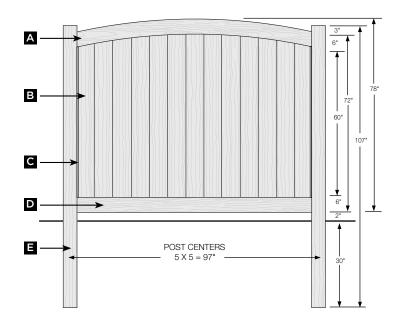
- A TOP RAIL PALLET QUANTITY = 84
  2" x 6" x 96-1/2" convex rail ribbed.
  Note: Arctic Blend, Brazilian Blend, Sierra Blend and
  Weathered Blend colors include aluminum in top rail.
- **PICKETS** PALLET QUANTITY = 12 Fill Kits Section includes 13 pickets of 7/8" x 7" x 69"

26960

- **C END CHANNEL** 7/8" × 1" × 59-7/8"
- **D BOTTOM RAIL**PALLET QUANTITY = 84
  2" × 6" × 95" rail ribbed.
  Includes steel channel.
- **POST** PALLET QUANTITY = 48 5" x 5" x 107"



Note: End channels must be attached to posts. Pickets require field cutting.



# 6 ft. High / 8 ft. Wide / 24 in. Drop

Select one of the available colors
■ Arctic Blend ■ Brazilian Blend
■ Sierra Blend ■ Weathered Blend

For colors, add color letters to item number: Arctic Blend (AC4), Brazilian Blend (BR4), Sierra Blend (SB4), Weathered Blend (WB4).

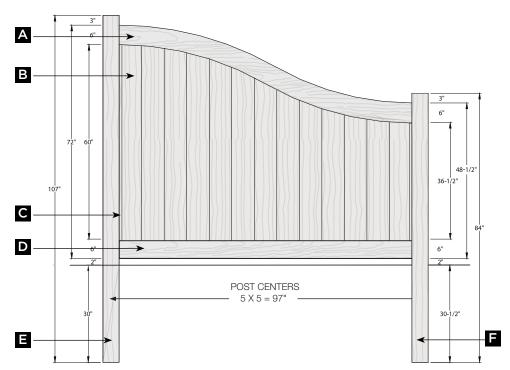
Note: Mixed color sections must be ordered as components; pricing will be higher than standard sections. PRODUCT

QUANTITY	NUMBER	DESCRIPTION
FENCE SECT		
	30696	Chesterfield Fence Section with CertaGrain Texture S-Curve (6 ft. x 8 ft. with 24 in. drop)
Note: Fence se	ection includes A	A, B, C, D and section hardware. Post and caps sold separately. Curved rail pre-cut for 8 ft.
		it. Post for S curve is standard Chesterfield post.
5 IN. x 5 IN.	POSTS - 6 FT.	
	75101	CertaGrain Corner Post 5 in. x 5 in. x 107 in.
	75102	CertaGrain Line Post 5 in. x 5 in. x 107 in.
	71106	Aluminum 5 in. x 5 in. x 106 in. Line Post Stiffener
	75103	CertaGrain End Post 5 in. x 5 in. x 107 in.
	759108	CertaGrain Blank Post Heavy Wall 5 in. x 5 in. x 107 in.
5 IN. x 5 IN.	POSTS - 4 FT.	
	75301	CertaGrain Corner Post 5 in. x 5 in. x 84 in.
	75302	CertaGrain Line Post 5 in. x 5 in. x 84 in.
	75303	CertaGrain End Post 5 in. x 5 in. x 84 in.
	759084	CertaGrain Blank Post 5 in. x 5 in. x 84 in.
POST CAPS		
	70444	CertaGrain Flat Top Cap Ext 5 in. x 5 in.
	70459	Textured New England Cap 5 in. x 5 in.
OPTIONAL/E	EXTRA MATER	
	70090	Steel Reinforcement Channel x 92 in. for 2 in. x 6 in. Rail
	749321	2 in. x 6 in. CertaGrain S-Curve Top Rail
	744095	CertaGrain 2 in. x 6 in. x 95 in. Top/Bottom Rail with Steel
	60783P	Lock Rings (order 2 per rail) Qty: 24
	769062F	Chesterfield CertaGrain 7/8 in. x 7 in. x 62-3/4 in. Tongue and Groove Fill Kit (13 pc)
	71414	2 in. EZ Set Post Brackets (pair with hardware - optional)
	26960	CertaGrain Textured End Channel 7/8 in. x 1 in. x 59-7/8 in.
Note: End cha	nnels must be at	ttached to posts. Pickets require field cutting.

## A TOP RAIL

2" x 6" S Curve Rail ribbed. Note: Arctic Blend, Brazilian Blend, Sierra Blend and Weathered Blend colors include aluminum in top rail.

- **B** PICKETS
  Section includes 13 pickets of 7/8" x 7" x 62-3/4"
- END CHANNEL
  7/8" x 1" x 59-7/8"
- **BOTTOM RAIL**2" x 6" x 95" Rail ribbed.
  Includes steel channel.
- **POST** 5" × 5" × 107"
- **POST** 5" × 5" × 84"



# 6 ft. High / 8 ft. Wide / 24 in. Drop

Select one of the available colors
■ Arctic Blend ■ Brazilian Blend
■ Sierra Blend ■ Weathered Blend

For colors, add color letters to item number. Arctic Blend (AC4), Brazilian Blend (BR4), Sierra Blend (SB4), Weathered Blend (WB4)

Note: Mixed color sections must be ordered as components; pricing will be higher than standard sections.

	PRODUCT	
QUANTITY	NUMBER	DESCRIPTION
FENCE SECT	ΓΙΟΝ	
	30666	Chesterfield Fence Section with CertaGrain Texture Concave/Swoop Top Rail
		A, B, C, D and section hardware. Post and caps sold separately. Curved rail pre cut for 8 ft. it. Swoop Posts are routed special; see top view illustrations.
5 IN. x 5 IN.	POSTS - 6 FT.	END
	753801L	CertaGrain Transition Left Corner Post 5 in. x 5 in. x 107 in.
	753801R	CertaGrain Transition Right Corner Post 5 in. x 5 in. x 107 in.
	753802	CertaGrain Transition Line Post 5 in. x 5 in. x 107 in.
	753803	CertaGrain End Post for Swoop 5 in. x 5 in. x 107 in.
	759108	CertaGrain Blank Post Heavy Wall 5 in. x 5 in. x 107 in.
5 IN. x 5 IN.	POSTS - 4 FT.	END
	75301	CertaGrain Corner Post 5 in. x 5 in. x 84 in.
	75302	CertaGrain Line Post 5 in. x 5 in. x 84 in.
	75303	CertaGrain End Post 5 in. x 5 in. x 84 in.
	759084	CertaGrain Blank Post 5 in. x 5 in. x 84 in.
POST CAPS		
	70444	CertaGrain Flat Top Cap Ext 5 in. x 5 in.
	70459	Textured New England Cap 5 in. x 5 in.
OPTIONAL/E	EXTRA MATER	
	70090	Steel Reinforcement Channel x 92 in. for 2 in. x 6 in. Rail
	749301	CertaGrain 2 in. x 6 in. Swoop Top Rail
	744095	CertaGrain 2 in. x 6 in. x 95 in. Top/Bottom Rail with Steel
	60783P	Lock Rings (order 2 per rail) Qty: 24
	769062F	Chesterfield CertaGrain 7/8 in. x 7 in. x 62-3/4 in. Tongue and Groove Fill Kit (13 pc)

2 in. EZ Set Post Brackets (pair with hardware - optional)

CertaGrain Textured End Channel 7/8 in. x 1 in. x 59-7/8 in.

# A TOP RAIL

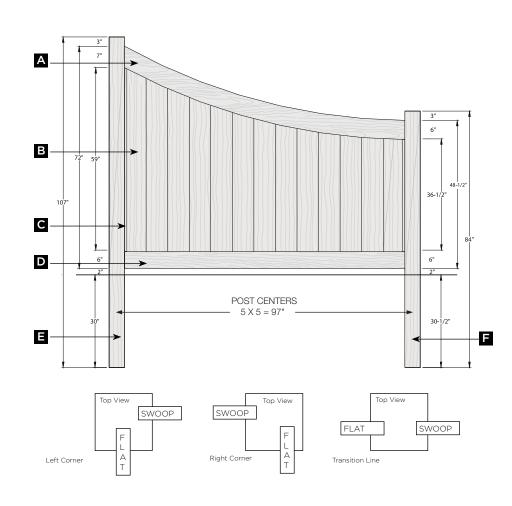
2" x 6" Swoop Rail ribbed. Note: Arctic Blend, Brazilian Blend, Sierra Blend and Weathered Blend colors include aluminum in top rail.

71414

26960

Note: End channels must be attached to posts. Pickets require field cutting.

- PICKETS
  Section includes 13 pickets
  7/8" x 7" x 62-3/4"
- END CHANNEL SUPPLIED: 7/8" x 1" x 59-7/8" FIELD CUT: 7/8" x 1" x 58-7/8"
- **D BOTTOM RAIL** 2" x 6" x 95" Rail ribbed. Includes steel channel.
- POST 5" × 5" × 107"
- **POST** 5" × 5" × 84"

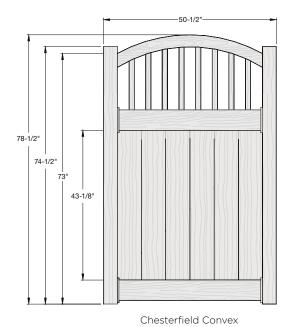


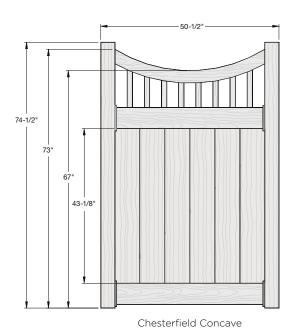
For colors, add color letters to item number: Arctic Blend (AC4), Brazilian Blend (BR4), Sierra Blend (SB4), Weathered Blend (WB4).

Note: Mixed color sections must be ordered as components; pricing will be higher than standard sections.

**PRODUCT** 

QUANTITY	NUMBER	DESCRIPTION
	437088	CertaGrain Convex Victorian Preassembled Gate 50-1/2 in. Wide
	437087	CertaGrain Concave Victorian Preassembled Gate 50-1/2 in. Wide
	27742	5 ft. to 6 ft. Height Gate Hardware (self-closing hinges and latch)
	27745	Deluxe Key Entry Nylon Gate Hardware (5 ft. and 6 ft. height fence)
	27747	LokkLatch Magnetic Gate Hardware (5 ft. and 6 ft. height fence)
	27731	Standard Stainless Steel Gate Hardware Pebble Black Finish
	70106	Aluminum 5 in. x 5 in. x 106 in. Gate Post Stiffener
	27635	Drop Pin Kit





Select one of the available colors

■ Arctic Blend ■ Brazilian Blend ■ Clay
■ Sierra Blend ■ Weathered Blend
■ White

For colors, add color letters to item number. Arctic Blend (AC4), Brazilian Blend (BR4), Clay (C), Sierra Blend (SB4), Weathered Blend (WB4). Note: Mixed color sections must be ordered as components; pricing will be higher than standard sections.

	PRODUCT		sections.
QUANTITY	NUMBER	DESCRIPTION	
FENCE SEC			
	30660	Chesterfield Fence Section with CertaGrain and Spindle Accent (6 ft. x 8 ft)	
5 IN. X 5 IN.		A, B C, D, E, F and section hardware. Post and caps sold separately.	
3 IIV. X 3 IIV.	75401	Accent CertaGrain Corner Post 5 in. x 5 in. x 107 in.	
	75402	Accent CertaGrain Line Post 5 in. x 5 in. x 107 in.	
	71106	Aluminum 5 in. x 5 in. x 106 in. Line Post Stiffener	
	75403	Accent CertaGrain End Post 5 in. x 5 in. x 107 in.	
	759108	CertaGrain Blank Post Heavy Wall 5 in. x 5 in. x 107 in.	
POST CAPS		Certaoram Blank Fost Fleavy Wall 5 III. X 5 III. X 107 III.	
	70444	CertaGrain Flat Top Cap Ext 5 in. x 5 in.	
	70459	Textured New England Cap 5 in. x 5 in.	
GATES (har	dware ordered		
	31871	Gate Kit with Accent (builds up to 50-1/2 in. wide gate)	
	70027	Gate Extension Kit (builds up to 70 in. gate) gate kit must also be ordered	
	328091	CertaGrain Preassembled Gate with Spindle Accent 50-1/2 in. Wide	
	70106	Aluminum 5 in. x 5 in. x 106 in. Gate Post Stiffener	
	27635	Drop Pin Kit	
	27742	5 ft. to 6 ft. Height Gate Hardware (self-closing hinges and latch)	
	27745	Deluxe Key Entry Nylon Gate Hardware (5 ft. and 6 ft. height fence)	
	27752	Plus Key Entry Nylon Gate Hardware (5 ft. and 6 ft. height fence)	
	27747	LokkLatch Magnetic Gate Hardware (5 ft. and 6 ft. height fence)	
	27731	Standard Stainless Steel Gate Hardware Pebble Black Finish	
Note: Gate kit	ts include (2) 2-1/	'2 in. x 4 in. up-rights, caps and screws. Rails and pickets ordered separately.	
OPTION/EX	TRA MATERIAL		
	70090	Steel Reinforcement Channel x 92 in. for 2 in. x 6 in. Rail	
	749795	CertaGrain 2 in. x 6 in. x 95 in. Top Rail - Spindle Accent	
	744095	CertaGrain 2 in. x 6 in. x 95 in. Top/Bottom Rail with Steel	
	60783P	Lock Rings (order 2 per rail) Qty: 24	
	769049F	Chesterfield CertaGrain Fence Fill Kit 7/8 in. x 7 in. x 48-1/4 in. Tongue and Groov	'e (13 pc)
	441520	3/4 in. round x 15-3/4 in. Accent Spindle Kit - Black (20 per kit)	
	729794	CertaGrain 2 in. x 3-1/2 in. x 94-1/2 in. Routed Rail - Spindle Accent	
	71414	2 in. EZ Set Post Brackets (pair with hardware - optional)	
	26948	End Channel 7/8 in. x 1 in. x 47-7/8 in.	
Note: End cha	annels must be at	ttached to posts.	

#### TOP ACCENT RAIL PALLET QUANTITY = 120

2" x 3-1/2" x 94-1/2"

Note: Arctic Blend, Brazilian Blend, Clay, Sierra Blend and Weathered Blend colors include steel in top rail.

# B ACCENT PICKET

20 pieces of 3/4" round x 15-3/4" - Black

#### TOP RAIL PALLET QUANTITY = 84

 $2^{\prime\prime}$  x  $6^{\prime\prime}$  x  $95^{\prime\prime}$  Rail ribbed.

Note: Arctic Blend, Brazilian Blend, Clay, Sierra Blend and Weathered Blend colors include steel in top rail.

- **PICKETS** PALLET QUANTITY = 12 Fill Kits Section includes 13 pickets of 7/8" x 7" x 48-1/4"
- E END CHANNEL

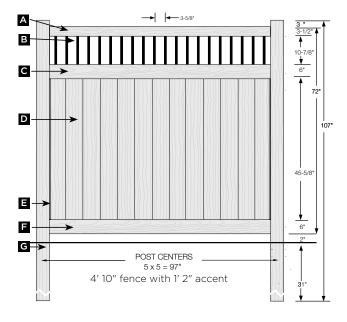
SUPPLIED: 7/8" x 1" x 47-7/8" FIELD CUT: 7/8" x 1" x 45-1/2"

**BOTTOM RAIL PALLET QUANTITY = 84** 

2" x 6" x 95" Rail ribbed. Includes steel channel.

**G POST** PALLET QUANTITY = 48 5" x 5" x 107"





Racks up to 10 degrees\*

\*Accents will reduce the degree of rack.

Select one of the available colors

Almond ■ Arctic Blend
■ Brazilian Blend ■ Clay ■ Sierra Blend
■ Weathered Blend ■ White

For colors, add color letters to item number. Almond (AL), Clay (C), Arctic Blend (AC4), Brazilian Blend (BR4), Sierra Blend (SB4), Weathered Blend (WB4). Note: Mixed color sections must be ordered as components; pricing will be higher than standard sections.

	PRODUCT	
QUANTITY	NUMBER	DESCRIPTION
FENCE SEC		
	30650	Chesterfield Fence Section with CertaGrain and Victorian Accent (6 ft. x 8 ft.)
		A, B, C, D, E, F and section hardware. Post and caps sold separately.
5 IN. X 5 IN.	75401	Accent CertaGrain Corner Post 5 in. x 5 in. x 107 in.
		Accent CertaGrain Line Post 5 in. x 5 in. x 107 in.
	75402	
	71106	Aluminum 5 in. x 5 in. x 106 in. Line Post Stiffener
	75403	Accent CertaGrain End Post 5 in. x 5 in. x 107 in.
	759108	CertaGrain Blank Post Heavy Wall 5 in. x 5 in. x 107 in.
POST CAPS		Conta Conta Flat Ton Con Fiat File on File
	70444	CertaGrain Flat Top Cap Ext 5 in. x 5 in.
C 4 TES (1	70459	Textured New England Cap 5 in. x 5 in.
GATES (nar	dware ordered 31871	Gate Kit with Accent (builds up to 50-1/2 in. wide gate)
	70027	Gate Extension Kit (builds up to 70 in. gate) gate kit must also be ordered
	318081	CertaGrain Preassembled Gate with Victorian Accent 36-1/2 in. Wide
	328081	CertaGrain Preassembled Gate with Victorian Accent 50-1/2 in. Wide
	338081	CertaGrain Preassembled Gate with Victorian Accent 64-3/4 in. Wide
	70106	Aluminum 5 in. x 5 in. x 106 in. Gate Post Stiffener
	27635	Drop Pin Kit
	27742	5 ft. to 6 ft. Height Gate Hardware (self-closing hinges and latch)
	27745	Deluxe Key Entry Nylon Gate Hardware (5 ft. and 6 ft. height fence)
	27752	Plus Key Entry Nylon Gate Hardware (5 ft. and 6 ft. height fence)
	27747	LokkLatch Magnetic Gate Hardware (5 ft. and 6 ft. height fence)
	27731	Standard Stainless Steel Gate Hardware Pebble Black Finish
Note: Gate kit	ts include (2) 2-1/	/2 in. x 4 in. up-rights, caps and screws. Rails and pickets ordered separately.
OPTIONAL/	EXTRA MATER	
	70090	Steel Reinforcement Channel x 92 in. for 2 in. x 6 in. Rail
	749695	CertaGrain 2 in. x 6 in. x 95 in. Top Rail - Victorian Accent
	744095	CertaGrain 2 in. x 6 in. x 95 in. Top/Bottom Rail with Steel
	60783P	Lock Rings (order 2 per rail) Qty: 24
	769049F	Chesterfield CertaGrain Fence Fill Kit 7/8 in. x 7 in. x 48-1/4 in. Tongue and Groove (13 pc)
	889016	1-1/2 in. x 1-1/2 in. x 15-3/4 in. Accent Picket
	729694	CertaGrain 2 in. x 3-1/2 in. x 94-1/2 in. Routed Rail Victorian Accent
	71414	2 in. EZ Set Post Brackets (pair with hardware - optional)
	26948	End Channel 7/8 in. x 1 in. x 47-7/8 in.

Note: End channels must be attached to posts.

# A TOP ACCENT RAIL PALLET QUANTITY = 120

2" x 3-1/2" x 94-1/2"

Note: Arctic Blend, Brazilian Blend, Clay, Sierra Blend and Weathered Blend colors include steel in top rail.

**ACCENT PICKET**17 pieces of 1-1/2" x 1-1/2" x 15-3/4"

TOP RAIL PALLET QUANTITY = 84

 $2" \times 6" \times 95"$  Rail ribbed.

Note: Arctic Blend, Brazilian Blend, Clay, Sierra Blend and Weathered Blend colors include steel in top rail.

**D PICKETS** PALLET QUANTITY = 12 Fill Kits Section includes 13 pickets of 7/8" x 7" x 48-1/4"

E END CHANNEL

SUPPLIED: 7/8" x 1" x 47-7/8" FIELD CUT: 7/8" x 1" x 45-1/2"

**BOTTOM RAIL PALLET QUANTITY = 84** 2" x 6" x 95" Rail ribbed.

Includes steel channel.

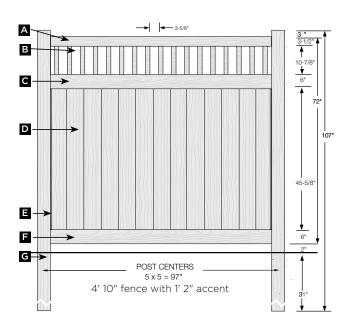
**G** POST PALLET QUANTITY = 48 5" × 5" × 107"



**MEETS POOL** CODE



\*Accents will reduce the degree of rack.



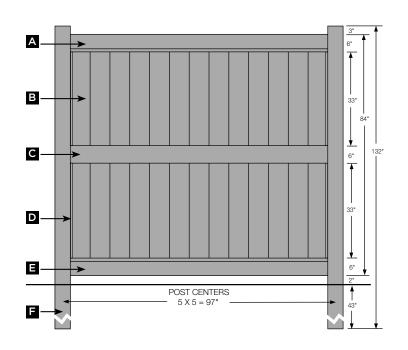
For Almond, add (AL) to item number. Note: Mixed color sections must be ordered as components; pricing will be higher than standard sections.

PRODUCT

QUANTITY	NUMBER	DESCRIPTION
FENCE SECT	TIONS	
	205584	Galveston Fence Section (7 ft. x 8 ft.)
		A, B, C, D, E and section hardware. Post and caps sold separately.
5 IN. X 5 IN.		C D
	67721	Corner Post 5 in. x 5 in. x 132 in.
	67722	Line Post 5 in. x 5 in. x 132 in.
	71106	Aluminum 5 in. x 5 in. x 106 in. Line Post Stiffener
	67723	End Post 5 in. x 5 in. x 132 in.
	679132	Blank Post Heavy Wall 5 in. x 5 in. x 132 in.
POST CAPS		Dell Con F in u.F in
	70493	Ball Cap 5 in. x 5 in.
	70416	Gothic Cap Ext 5 in. x 5 in.
	70418	Flat Cap Ext 5 in. x 5 in.
CATEC (har	70427	New England Cap Ext 5 in. x 5 in.
GATES (nar	dware ordered 42728	Gate Kit (builds up to 50-1/2 in. wide gate)
	437161	Preassembled Gate 50-1/2 in. Wide
	27635	Drop Pin Kit
	27743	Standard Nylon Gate Hardware (7 ft. and 8 ft. height fence)
	27745	
		Deluxe Key Entry Nylon Gate Hardware (7 ft. and 8 ft. height fence)
	27753 70106	Plus Key Entry Nylon Gate Hardware (7 ft. and 8 ft. height fence)  Aluminum 5 in. x 5 in. x 106 in. Gate Post Stiffener
Notal Cata Lit		
	EXTRA MATER	/2 in. x 4 in. up-rights, caps and screws. Rails and pickets ordered separately.
	70090	Steel Reinforcement Channel x 92 in. for 2 in. x 6 in. Rail
	70094	Steel Reinforcement Channel 92 in. Length for 2 in. x 6 in. Molded Galveston Mid Rail
	58597	Galveston 2 in. x 6 in. x 95 in. Molded Mid Rail with Steel
	614895	2 in. x 6 in. x 95 in. Deco Top/Bottom Rail with Steel
	60783P	Lock Rings (order 2 per rail) Qty: 24
	469036F	Galveston Fence Fill Kit 7/8 in. x 7 in. x 35-7/8 in. Tongue and Groove (13 pc) order 2 per section
	16959	End Channel 7/8 in. x 1 in. x 59-7/8 in.

Note: All posts require reinforcement. Refer to the Bufftech Installation Manual. End channels must be attached to posts.

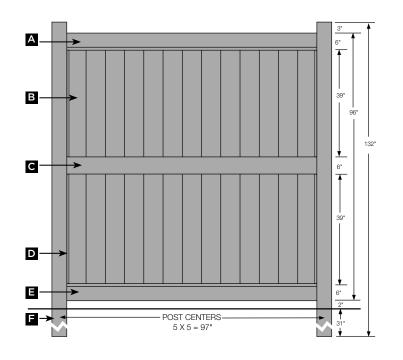
- A TOP RAIL PALLET QUANTITY = 84 2" x 6" x 95" Deco rail ribbed. Includes steel channel.
- **B** PICKETS PALLET QUANTITY = 12 Fill Kits Section includes 26 pickets of 7/8" x 7" x 35-7/8"
- MIDDLE RAIL PALLET QUANTITY = 84
  2" x 6" x 95" molded rail ribbed.
  Includes steel channel.
- END CHANNEL
  SUPPLIED: 7/8" x 1" x 59-7/8"
  FIELD CUT: 7/8" x 1" x 32-7/8"
- BOTTOM RAIL PALLET QUANTITY = 84
  2" x 6" x 95" Deco rail ribbed.
  Includes steel channel.
- **POST** PALLET QUANTITY = 48 5" x 5" x 132"



Note: Mixed color sections must be order	ered as components; pricing will be higher than standard sections.
PRODUCT	

QUANTITY	NUMBER	DESCRIPTION
FENCE SEC		
	205596	Galveston Fence Section (8 ft. x 8 ft.)
Note: Fence s	ection includes A	A, B, C, D, E and section hardware. Post and caps sold separately.
5 IN. X 5 IN		
	67731	Corner Post 5 in. x 5 in. x 132 in.
	67732	Line Post 5 in. x 5 in. x 132 in.
	71106	Aluminum 5 in. x 5 in. x 106 in. Line Post Stiffener
	67733	End Post 5 in. x 5 in. x 132 in.
	679132	Blank Post Heavy Wall 5 in. x 5 in. x 132 in.
POST CAPS		
	70493	Ball Cap 5 in. x 5 in.
	70416	Gothic Cap Ext 5 in. x 5 in.
	70418	Flat Cap Ext 5 in. x 5 in.
	70427	New England Cap Ext 5 in. x 5 in.
GATES (har	dware ordered	
	42729	Gate Kit (builds up to 50-1/2 in. wide gate)
	437162	Preassembled Gate 50-1/2 in. Wide
	27635	Drop Pin Kit
	27743	Standard Nylon Gate Hardware (7 ft. and 8 ft. height fence)
	27746	Deluxe Key Entry Nylon Gate Hardware (7 ft. and 8 ft. height fence)
	27753	Plus Key Entry Nylon Gate Hardware (7 ft. and 8 ft. height fence)
	70106	Aluminum 5 in. x 5 in. x 106 in. Gate Post Stiffener
		/2 in. x 4 in. up-rights, caps and screws. Rails and pickets ordered separately.
OPTIONAL/	EXTRA MATER	
	70090	Steel Reinforcement Channel x 92 in. for 2 in. x 6 in. Rail
	70094	Steel Reinforcement Channel 92 in. Length for 2 in. x 6 in. Molded Galveston Mid Rail
	58597	Galveston 2 in. x 6 in. x 95 in. Molded Mid Rail with Steel
	614895	2 in. x 6 in. x 95 in. Deco Top/Bottom Rail with Steel
	60783P	Lock Rings (order 2 per rail) Qty: 24
	469042F	Galveston Fence Fill Kit 7/8 in. x 7 in. x 41-7/8 in. Tongue and Groove (13 pc) order 2 per section
	16959	End Channel 7/8 in. x 1 in. x 59-7/8 in.
Note: All post	s require reinford	cement. Refer to the Bufftech Installation Manual. End channels must be attached to posts.

- TOP RAIL PALLET QUANTITY = 84
  2" x 6" x 95" Deco rail ribbed.
  Includes steel channel.
- **B PICKETS** PALLET QUANTITY = 12 Fill Kits Section includes 26 pickets of 7/8" x 7" x 41-7/8"
- MIDDLE RAIL PALLET QUANTITY = 84 2" x 6" x 95" molded rail ribbed. Includes steel channel.
- **END CHANNEL**SUPPLIED: 7/8" x 1" x 59-7/8"
  FIELD CUT: 7/8" x 1" x 38-7/8"
- **E BOTTOM RAIL** PALLET QUANTITY = 84 2" x 6" x 95" Deco rail ribbed. Includes steel channel.
- POST PALLET QUANTITY = 48 5" x 5" x 132



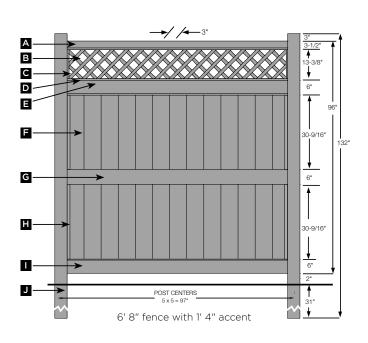
For Almond, add (AL) to item number. Note: Mixed color sections must be ordered as components; pricing will be higher than standard sections.

**PRODUCT** DESCRIPTION QUANTITY NUMBER FENCE SECTIONS 220196 Galveston Fence Section with Lattice Accent (8 ft. x 8 ft.) Note: Fence section includes A, B, C, D, E, F, G, H, I and section hardware. Post and caps sold separately. 5 IN. X 5 IN. POSTS 67741 Corner Post 5 in. x 5 in. x 132 in. Line Post 5 in. x 5 in. x 132 in. 67742 71106 Aluminum 5 in. x 5 in. x 106 in. Line Post Stiffener End Post 5 in. x 5 in. x 132 in. 67743 679132 Blank Post Heavy Wall 5 in. x 5 in. x 132 in. POST CAPS 70493 Ball Cap 5 in. x 5 in. 70416 Gothic Cap Ext 5 in. x 5 in. 70418 Flat Cap Ext 5 in. x 5 in. 70427 New England Cap Ext 5 in. x 5 in. GATES (hardware ordered separately) 42730 Gate Kit with Accent (builds up to 50-1/2 in. wide gate) 437163 Preassembled Gate with Lattice Accent 50-1/2 in. Wide 27635 Drop Pin Kit 27743 Standard Nylon Gate Hardware (7 ft. and 8 ft. height fence) 27746 Deluxe Key Entry Nylon Gate Hardware (7 ft. and 8 ft. height fence) 27753 Plus Key Entry Nylon Gate Hardware (7 ft. and 8 ft. height fence) 70106 Aluminum 5 in. x 5 in. x 106 in. Gate Post Stiffener Note: Gate kits include (2) 2-1/2 in. x 4 in. up-rights, caps and screws. Rails and pickets ordered separately. OPTIONAL/EXTRA MATERIAL 70090 Steel Reinforcement Channel x 92 in. for 2 in. x 6 in. Rail 70094 Steel Reinforcement Channel 92 in. Length for 2 in. x 6 in. Molded Galveston Mid Rail Galveston 2 in, x 6 in, x 95 in, Molded Mid Rail with Steel 58597 614895 2 in. x 6 in. x 95 in. Deco Top/Bottom Rail with Steel 2 in. x 3-1/2 in. x 95 in. Accent Rail 290095 60783P Lock Rings (order 2 per rail) Qty: 24 17991 Horizontal Channel for Lattice 5/8 in. x 1 in. x 90-3/4 in. 17913 Vertical Channel for Lattice 5/8 in. x 1 in. x 13-1/8 in. 444129 13 in. x 91-1/2 in. Lattice Insert (diagonal) 469033F Galveston Fence Fill Kit 7/8 in. x 7 in. x 33-1/8 in. Tongue and Groove (13 pc) order 2 per section End Channel 7/8 in. x 1 in. x 59-7/8 in.

Note: All posts require reinforcement. Refer to the Bufftech Installation Manual. End channels must be attached to posts.

- TOP ACCENT RAIL PALLET QUANTITY = 120 2" × 3-1/2" × 95"
- B LATTICE PANEL
  1 piece of 13" x 91-1/2"
  1-1/4" x 1/4" Strips.
- VERTICAL CHANNEL
  2 pieces of 5/8" x 1" x 13-1/8"
- HORIZONTAL CHANNEL
  2 pieces of 5/8" x 1" x 90-3/4"
- TOP RAIL PALLET QUANTITY = 84 2" x 6" x 95" Deco rail ribbed. Includes steel channel.
- **FICKETS** PALLET QUANTITY = 12 Fill Kits Section includes 26 pickets of 7/8" x 7" x 33-1/8"
- **G** MIDDLE RAIL PALLET QUANTITY = 84 2" x 6" x 95" molded rail ribbed includes steel channel.
- H END CHANNEL SUPPLIED: 7/8" x 1" x 59-7/8" FIELD CUT: 7/8" x 1" x 30-7/16"
- BOTTOM RAIL PALLET QUANTITY = 84 2" x 6" x 95" Deco rail ribbed. Includes steel channel.
- **POST** PALLET QUANTITY = 48 5" x 5" x 132"

Racks up to 5 degrees\*
\*Accents will reduce the degree of rack.

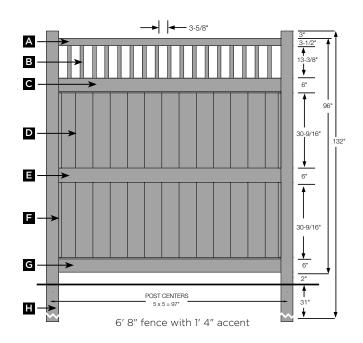


Note: Mixed color sections must be ordered as components; pricing will be higher than standard sections. PRODUCT

QUANTITY	NUMBER	DESCRIPTION
FENCE SEC		
	220296	Galveston Fence Section with Victorian Accent (8 ft. x 8 ft.)
		A, B, C, D, E, F, G and section hardware. Post and caps sold separately.
5 IN. X 5 IN.		Company Park File File 170 in
	67741	Corner Post 5 in. x 5 in. x 132 in.
	67742	Line Post 5 in. x 5 in. x 132 in.
	71106	Aluminum 5 in. x 5 in. x 106 in. Line Post Stiffener
	67743	End Post 5 in. x 5 in. x 132 in.
	679132	Blank Post Heavy Wall 5 in. x 5 in. x 132 in.
POST CAPS		Dell Can F in u.F in
	70493	Ball Cap 5 in. x 5 in.
	70416	Gothic Cap Ext 5 in. x 5 in.
	70418	Flat Cap Ext 5 in. x 5 in.
CATEC (har	70427	New England Cap Ext 5 in. x 5 in.
GATES (nar	dware ordered 42730	Gate Kit with Accent (builds up to 50-1/2 in. wide gate)
	437164	Preassembled Gate with Victorian Accent 50-1/2 in. Wide
	27635	Drop Pin Kit
	27743	·
		Standard Nylon Gate Hardware (7 ft. and 8 ft. height fence)
	27746	Deluxe Key Entry Nylon Gate Hardware (7 ft. and 8 ft. height fence)
	27753	Plus Key Entry Nylon Gate Hardware (7 ft. and 8 ft. height fence)
Notal Cata kil	70106	Aluminum 5 in. x 5 in. x 106 in. Gate Post Stiffener
	EXTRA MATER	/2 in. x 4 in. up-rights, caps and screws. Rails and pickets ordered separately.
OI HOWAL	70090	Steel Reinforcement Channel x 92 in. for 2 in. x 6 in. Rail
	70094	Steel Reinforcement Channel 92 in. Length for 2 in. x 6 in. Molded Galveston Mid Rail
	61998	Galveston 2 in. x 6 in. x 95 in. Deco Top Rail with Steel - Victorian Accent
	58597	Galveston 2 in. x 6 in. x 95 in. Molded Mid Rail with Steel
	614895	2 in. x 6 in. x 95 in. Deco Top/Bottom Rail with Steel
	60783P	Lock Rings (order 2 per rail) Qty: 24
	319017	7/8 in. x 1-1/2 in. x 17-3/4 in. Accent Picket
	290565	2 in. x 3-1/2 in. x 95 in. Routed Rail Victorian Accent
	469033F	Galveston Fence Fill Kit 7/8 in. x 7 in. x 33-1/8 in. Tongue and Groove (13 pc) order 2 per
	. 33 0001	section
	16959	End Channel 7/8 in. x 1 in. x 59-7/8 in.
Note: All post	ts require reinfor	cement. Refer to the Bufftech Installation Manual. End channels must be attached to posts.

- **ACCENT TOP RAIL** PALLET QUANTITY = 120 2" × 3-1/2" × 95"
- **PICKETS**17 pieces of 7/8" x 1-1/2" x 17-3/4"
- TOP RAIL
  PALLET QUANTITY = 84
  2" x 6" x 95" Deco rail ribbed.
  Includes steel channel.
- PICKETS PALLET QUANTITY = 12 Fill Kits
  Section includes 26 pickets of 7/8" x 7" x 33-1/8"
- MIDDLE RAIL PALLET QUANTITY = 84
  2" x 6" x 95" molded rail ribbed. Includes steel channel.
- END CHANNEL SUPPLIED: 7/8" x 1" x 59-7/8" FIELD CUT: 7/8" x 1" x 30-7/16"
- BOTTOM RAIL PALLET QUANTITY = 84
  2" x 6" x 95" Deco rail ribbed.
  Includes steel channel.
- POST PALLET QUANTITY = 48  $5" \times 5" \times 132"$

Racks up to 5 degrees\*
\*Accents will reduce the degree of rack



#### Privacy Galveston with CertaGrain Texture

#### 7 ft. High / 8 ft. Wide

Select one of the available colors

Arbor Blend ■ Arctic Blend
■ Brazilian Blend ■ Clay
■ Frontier Blend ■ Sierra Blend
■ Weathered Blend

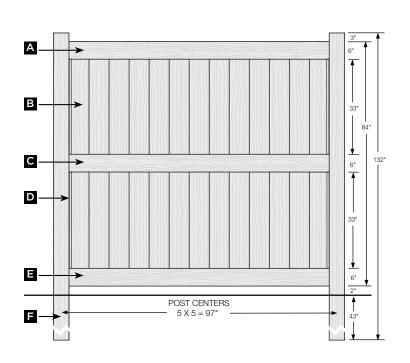
For colors, add color letters to item number: Arbor Blend (AR4), Arctic Blend (AC4), Brazilian Blend (BR4), Clay (C), Frontier Blend (FB4), Sierra Blend (SB4), Weathered Blend (WB4). Note: Mixed color sections must be ordered as components; pricing will be higher than standard sections.

	PRODUCT	components, premy will be migher than standard sections.
QUANTITY	NUMBER	DESCRIPTION
FENCE SEC		DESCRIPTION
I LIVEL SEC	31684	Galveston Fence Section with CertaGrain Texture (7 ft. x 8 ft.)
Note: Fence		A, B, C, D, E and section hardware. Post and caps sold separately.
5 IN. X 5 IN		
	75521	CertaGrain Corner Post 5 in. x 5 in. x 132 in.
	75522	CertaGrain Line Post 5 in. x 5 in. x 132 in.
	71106	Aluminum 5 in. x 5 in. x 106 in. Line Post Stiffener
	75523	CertaGrain End Post 5 in. x 5 in. x 132 in.
	759132	CertaGrain Blank Post Heavy Wall 5 in. x 5 in. x 132 in.
POST CAPS		-
	70444	CertaGrain Flat Top Cap Ext 5 in. x 5 in.
	70459	Textured New England Cap 5 in. x 5 in.
GATES (Hai	rdware ordere	d separately)
	31884	Gate Kit (builds up to 50-1/2 in. wide gate)
	328184	Preassembled Gate with CertaGrain 50-1/2 in. Wide
	27743	Standard Nylon Gate Hardware (7 ft. and 8 ft. height fence)
	27746	Deluxe Key Entry Nylon Gate Hardware (7 ft. and 8 ft. height fence)
	27753	Plus Key Entry Nylon Gate Hardware (7 ft. and 8 ft. height fence)
	70106	Aluminum 5 in. x 5 in. x 106 in. Gate Post Stiffener
Note: Gate ki	ts include (2) 2-1	l/2 in. x 4 in. up-rights, caps and screws. Rails and pickets ordered separately.
OPTIONAL/	EXTRA MATER	
	70090	Steel Reinforcement Channel x 92 in. for 2 in. x 6 in. Rail
	70094	Steel Reinforcement Channel 92 in. Length for 2 in. x 6 in. Molded Galveston Mid Rail
	809952	Galveston CertaGrain 2 in. x 6 in. x 95 in. Molded Mid Rail with Steel
	744095	CertaGrain 2 in. x 6 in. x 95 in. Top/Bottom Rail with Steel
	60783P	Lock Rings (order 2 per rail) Qty: 24
	769036F	Galveston CertaGrain Fence Fill Kit 7/8 in. x 7 in. x 35-7/8 in. Tongue and Groove (13 pc) order 2 per section
	26948	End Channel 7/8 in. x 1 in. x 47-7/8 in.
Note: All pos	ts require reinfor	rcement. Refer to the Bufftech Installation Manual. End channels must be attached to posts.

- A TOP RAIL PALLET QUANTITY = 84 2" x 6" x 95" rail ribbed.
  Includes steel channel.
- **PICKETS** PALLET QUANTITY = 12 Fill Kits Section includes 26 pickets of 7/8" x 7" x 35-7/8"
- MIDDLE RAIL PALLET QUANTITY = 84
  2" x 6" x 95" molded rail ribbed.
  Includes steel channel.
- END CHANNEL

  SUPPLIED: 7/8" x 1" x 47-7/8"

  FIELD CUT: 7/8" x 1" x 32-7/8"
- **BOTTOM RAIL** PALLET QUANTITY = 84 2" x 6" x 95" rail ribbed. Includes steel channel.
- POST PALLET QUANTITY = 48 5" x 5" x 132"



#### Privacy Galveston with CertaGrain Texture

#### 8 ft. High / 8 ft. Wide

Select one of the available colors

■ Arbor Blend ■ Arctic Blend
■ Brazilian Blend ■ Clay
■ Frontier Blend ■ Sierra Blend
■ Weathered Blend

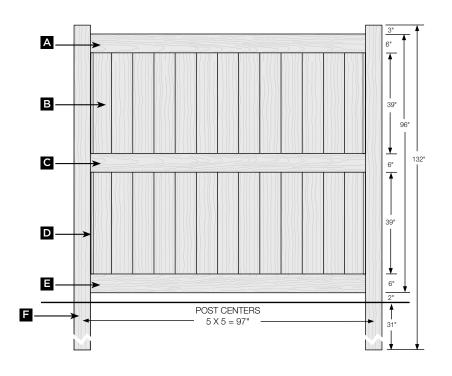
For colors, add color letters to item number: Arbor Blend (AR4), Arctic Blend (AC4), Brazilian Blend (BR4), Clay (C), Frontier Blend (FB4), Sierra Blend (SB4), Weathered Blend (WB4). Note: Mixed color sections must be ordered as components; pricing will be higher than standard sections.

	DDODLICT	components, pricing will be higher than standard sections.		
QUANTITY	PRODUCT NUMBER	DESCRIPTION		
FENCE SEC		DESCRIPTION		
T LINCE SEC	31696	Galveston Fence Section with CertaGrain Texture (8 ft. x 8 ft.)		
Note: Fence s		A, B, C, D, E and section hardware. Post and caps sold separately.		
5 IN. X 5 IN		, , b, c, b, z and section naraware. Fest and cape sold separately.		
	75631	CertaGrain Corner Post 5 in. x 5 in. x 132 in.		
	75632	CertaGrain Line Post 5 in. x 5 in. x 132 in.		
	71106	Aluminum 5 in, x 5 in, x 106 in, Line Post Stiffener		
	75633	CertaGrain End Post 5 in. x 5 in. x 132 in.		
	759132	CertaGrain Blank Post Heavy Wall 5 in. x 5 in. x 132 in.		
POST CAPS		Certaeram Blank Fost Fleavy Wall of the X-102 mil		
. 00. 0, 0	70444	CertaGrain Flat Top Cap Ext 5 in. x 5 in.		
	70459	Textured New England Cap 5 in. x 5 in.		
GATES (har	dware ordered	<del>-</del> ·		
•	31896	Gate Kit (builds up to 50-1/2 in. wide gate)		
	328196	Preassembled Gate with CertaGrain 50-1/2 in. Wide		
	27743	Standard Nylon Gate Hardware (7 ft. and 8 ft. height fence)		
	27746	Deluxe Key Entry Nylon Gate Hardware (7 ft. and 8 ft. height fence)		
	27753	Plus Key Entry Nylon Gate Hardware (7 ft. and 8 ft. height fence)		
	70106	Aluminum 5 in. x 5 in. x 106 in. Gate Post Stiffener		
Note: Gate kii	ts include (2) 2-1.	/2 in. x 4 in. up-rights, caps and screws. Rails and pickets ordered separately.		
	EXTRA MATER			
	70090	Steel Reinforcement Channel x 92 in. for 2 in. x 6 in. Rail		
	70094	Steel Reinforcement Channel 92 in. Length for 2 in. x 6 in. Molded Galveston Mid Rail		
	809952	Galveston CertaGrain 2 in. x 6 in. x 95 in. Molded Mid Rail with Steel		
	744095	CertaGrain 2 in. x 6 in. x 95 in. Top/Bottom Rail with Steel		
<del></del>	60783P	Lock Rings (order 2 per rail) Qty: 24		
	769042F	Galveston CertaGrain Fence Fill Kit 7/8 in. x 7 in. x 41-7/8 in. Tongue and Groove (13 pc)		
		order 2 per section		
- <u></u>	26948	End Channel 7/8 in. x 1 in. x 47-7/8 in.		
Note: All post	Note: All posts require reinforcement. Refer to the Bufftech Installation Manual. End channels must be attached to posts.			

- A TOP RAIL PALLET QUANTITY = 84 2" x 6" x 95" rail ribbed. Includes steel channel.
- B PICKETS PALLET QUANTITY = 12 Fill Kits Section includes 26 pickets of 7/8" x 7" x 41-7/8"
- MIDDLE RAIL PALLET QUANTITY = 84 2" x 6" x 95" molded rail ribbed. Includes steel channel.
- END CHANNEL

  SUPPLIED: 7/8" x 1" x 47-7/8"

  FIELD CUT: 7/8" x 1" x 38-7/8"
- **BOTTOM RAIL** PALLET QUANTITY = 84 2" x 6" x 95" rail ribbed.
  Includes steel channel.
- **POST** PALLET QUANTITY = 48 5" x 5" x 132"



	Note: Mixed	color sections must be ordered as components; pricing will be higher than standard sections.
	PRODUCT	
ITITY	AUTADED	DESCRIPTION

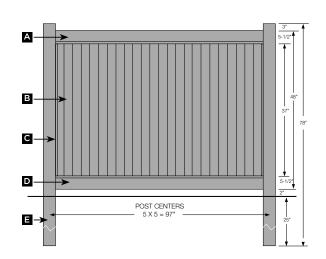
QUANTITY	NUMBER	DESCRIPTION		
FENCE SEC	FENCE SECTIONS			
	218440	New Lexington Fence Section (4 ft. x 8 ft.)		
		A, B, C, D and section hardware. Post and caps sold separately.		
5 IN. X 5 IN.		Corner Post 5 in, x 5 in, x 78 in.		
	535414	Line Post 5 in. x 5 in. x 78 in.		
	535424			
	535434	End Post 5 in. x 5 in. x 78 in.		
POST CAPS	539078	Blank Post 5 in. x 5 in. x 78 in.		
POST CAPS	70493	Ball Cap 5 in. x 5 in.		
	70493	Gothic Cap Ext 5 in. x 5 in.		
	70410	Flat Cap Int 5 in. x 5 in.		
	70417	Flat Cap Ext 5 in. x 5 in.		
	70418	New England Cap Ext 5 in. x 5 in.		
GATES (bar	dware ordered	· ·		
OATES (Har	42732	New Lexington Gate Kit (builds up to 42-1/2 in. wide gate)		
	70033F	New Lexington Gate Extension Kit (builds up to 72 in. gate) gate kit must also be ordered		
	437066	New Lexington Preassembled Gate 42-1/2 in. Wide		
	457066	New Lexington Preassembled Gate 50-1/2 in. Wide		
	447066	New Lexington Preassembled Gate 65-1/4 in. Wide		
	70095	Aluminum 5 in, x 5 in, x 94 in, Gate Post Stiffener		
	27635	Drop Pin Kit		
	27742	5 ft. to 6 ft. Height Gate Hardware (self-closing hinges and latch)		
	27745	Deluxe Key Entry Nylon Gate Hardware (5 ft. and 6 ft. height fence)		
	27752	Plus Key Entry Nylon Gate Hardware (5 ft. and 6 ft. height fence)		
	27747	LokkLatch Magnetic Gate Hardware (5 ft. and 6 ft. height fence)		
	27731	Standard Stainless Steel Gate Hardware Pebble Black Finish		
		<sup>2</sup> in. x 4 in. up-rights, caps and screws. Rails and pickets ordered separately.		
OPTIONAL/	EXTRA MATER			
	70093F	Steel Reinforcement Channel x 90-3/4 in. for 1-1/2 in. x 5-1/2 in. Rail		
	629294	New Lexington 1-1/2 in. x 5-1/2 in. x 95 in. Deco Top Rail		
	629295	New Lexington 1-1/2 in. x 5-1/2 in. x 95 in. Deco Bottom Rail with Steel		
	60783P	Lock Rings (order 2 per rail) Qty: 24		
	479039F	New Lexington Fence Fill Kit 5/8 x 11-3//8 x 39-3/4 Tongue & Groove (8 pk)		
	71414	2 in. EZ Set Post Brackets (pair with hardware - optional)		
N - 1 - 5 - 1 - 1	17961	End Channel 5/8 in. x 1 in. x 60-7/8 in.		

- A TOP RAIL PALLET QUANTITY = 96
- **PICKETS** PALLET QUANTITY = 16 Fill Kits Section includes 8 pickets of 5/8" x 11-3/8" x 39-3/4"

 $1-1/2" \times 5-1/2" \times 95"$  Deco rail ribbed.

Note: End channels must be attached to posts.

- END CHANNEL
  SUPPLIED: 5/8" x 1" x 60-7/8"
  FIELD CUT: 7/8" x 1" x 36-7/8"
- **D BOTTOM RAIL** PALLET QUANTITY = 96 1-1/2" x 5-1/2" x 95" Deco rail ribbed. Includes steel channel.
- POST PALLET QUANTITY = 48 5" x 5" x 78"



Note: Mixed color sections must be ordered as components; pricing	g will be higher than standard sections.	
PRODUCT		

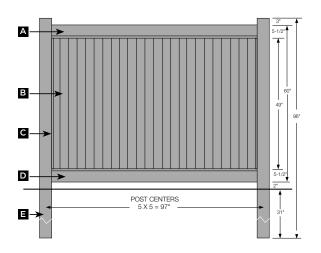
OLIA NITITY	PRODUCT	DESCRIPTION
QUANTITY	NUMBER	DESCRIPTION
FENCE SEC		New Levinston Force Costion (F. ft. v. 0.ft.)
Nota, Fance a	218560	New Lexington Fence Section (5 ft. x 8 ft.)
5 IN. X 5 IN.		A, B, C, D and section hardware. Post and caps sold separately.
	536515	Corner Post 5 in. x 5 in. x 96 in.
	536525	Line Post 5 in. x 5 in. x 96 in.
	536535	End Post 5 in. x 5 in. x 96 in.
	539096	Blank Post 5 in. x 5 in. x 96 in.
POST CAPS		
	70493	Ball Cap 5 in. x 5 in.
	70416	Gothic Cap Ext 5 in. x 5 in.
	70417	Flat Cap Int 5 in. x 5 in.
	70418	Flat Cap Ext 5 in. x 5 in.
	70427	New England Cap Ext 5 in. x 5 in.
GATES (har	dware ordered	separately)
	42790	New Lexington Gate Kit (builds up to 42-1/2 in. wide gate)
	70033F	New Lexington Gate Extension Kit (builds up to 72 in. gate) gate kit must also be ordered
	437085	New Lexington Preassembled Gate 42-1/2 in. Wide
	457085	New Lexington Preassembled Gate 50-1/2 in. Wide
	447085	New Lexington Preassembled Gate 65-1/4 in. Wide
	70095	Aluminum 5 in. x 5 in. x 94 in. Gate Post Stiffener
	27635	Drop Pin Kit
	27742	5 ft. to 6 ft. Height Gate Hardware (self-closing hinges and latch)
	27745	Deluxe Key Entry Nylon Gate Hardware (5 ft. and 6 ft. height fence)
	27752	Plus Key Entry Nylon Gate Hardware (5 ft. and 6 ft. height fence)
	27747	LokkLatch Magnetic Gate Hardware (5 ft. and 6 ft. height fence)
	27731	Standard Stainless Steel Gate Hardware Pebble Black Finish
	s include (2) 2-1/. EXTRA MATERI	2 in. x 4 in. up-rights, caps and screws. Rails and pickets ordered separately.
0. 110117(L)	70093F	Steel Reinforcement Channel x 90-3/4 in. for 1-1/2 in. x 5-1/2 in. Rail
	629294	New Lexington 1-1/2 in. x 5-1/2 in. x 95 in. Deco Top Rail
	629295	New Lexington 1-1/2 in. x 5-1/2 in. x 95 in. Deco Bottom Rail with Steel
	60783P	Lock Rings (order 2 per rail) Qty: 24
	479052F	New Lexington Fence Fill Kit 5/8 in. x 11-3/8 in. x 51-3/4 in. Tongue and Groove (8 pc)
	71414	2 in. EZ Set Post Brackets (pair with hardware - optional)
	17961	End Channel 5/8 in. x 1 in. x 60-7/8 in.
	1/ 301	Life Charmer 5/0 iii. X fill. X 00-7/0 iii.

Note: End channels must be attached to posts.

- **A TOP RAIL** PALLET QUANTITY = 96 1-1/2" x 5-1/2" x 95" Deco rail ribbed.
- **PICKETS** PALLET QUANTITY = 16 Fill Kits Section includes 8 pickets of 5/8" x 11-3/8" x 51-3/4"
- END CHANNEL

  SUPPLIED: 5/8" x 1" x 60-7/8"

  FIELD CUT: 5/8" x 1" x 48-7/8"
- **BOTTOM RAIL** PALLET QUANTITY = 96 1-1/2" x 5-1/2" x 95" Deco rail ribbed. Includes steel channel.
- **POST** PALLET QUANTITY = 48 5" × 5" × 96"



Note: Mixed color sections must be ordered as components; pricing will be higher than standard sections. PRODUCT QUANTITY NUMBER **DESCRIPTION** FENCE SECTIONS 218002 New Lexington Fence Section (6 ft. x 8 ft.) Note: Fence section includes A, B, C, D and section hardware. Post and caps sold separately. 5 IN. X 5 IN. POSTS Corner Post 5 in. x 5 in. x 107 in. 536014 536024 Line Post 5 in. x 5 in. x 107 in. End Post 5 in. x 5 in. x 107 in. 536034 539108 Blank Post 5 in. x 5 in. x 107 in. POST CAPS 70493 Ball Cap 5 in. x 5 in. 70416 Gothic Cap Ext 5 in. x 5 in. 70417 Flat Cap Int 5 in. x 5 in. 70418 Flat Cap Ext 5 in. x 5 in. 70427 New England Cap Ext 5 in. x 5 in. GATES (hardware ordered separately) New Lexington Gate Kit (builds up to 42-1/2 in. wide gate) 42736 70033F New Lexington Gate Extension Kit (builds up to 72 in. gate) gate kit must also be ordered 437070 New Lexington Preassembled Gate 42-1/2 in. Wide 457070 New Lexington Preassembled Gate 50-1/2 in. Wide 447070 New Lexington Preassembled Gate 65-1/4 in. Wide 70106 Aluminum 5 in. x 5 in. x 106 in. Gate Post Stiffener 70095 Aluminum 5 in. x 5 in. x 94 in. Gate Post Stiffener 27635 Drop Pin Kit 27742 5 ft. to 6 ft. Height Gate Hardware (self-closing hinges and latch) 27745 Deluxe Key Entry Nylon Gate Hardware (5 ft. and 6 ft. height fence) 27752 Plus Key Entry Nylon Gate Hardware (5 ft. and 6 ft. height fence) 27747 LokkLatch Magnetic Gate Hardware (5 ft. and 6 ft. height fence) 27731 Standard Stainless Steel Gate Hardware Pebble Black Finish Note: Gate kits include (2) 2-1/2 in. x 4 in. up-rights, caps, and screws. Rails and pickets ordered separately. OPTIONAL/EXTRA MATERIAL Steel Reinforcement Channel x 90-3/4 in. for 1-1/2 in. x 5-1/2 in. Rail 70093F 629294 New Lexington 1-1/2 in. x 5-1/2 in. x 95 in. Deco Top Rail 629295 New Lexington 1-1/2 in. x 5-1/2 in. x 95 in. Deco Bottom Rail with Steel 60783P Lock Rings (order 2 per rail) Qty: 24 479063F New Lexington Fence Fill Kit 5/8 in. x 11-3/8 in. x 63-3/4 in. Tongue and Groove (8 pc) 71414 2 in. EZ Set Post Brackets (pair with hardware - optional) 479072 New Lexington 5/8 in. x 11-3/8 in. x 72 in. Tongue and Groove Picket

End Channel 5/8 in. x 1 in. x 60-7/8 in.

Snap Cap Washer Qty: 100

Snap Cap Qty: 100

#8 x 1-1/2 in. Stainless Steel Screw Qty: 100

Note: End channels must be attached to posts.

17961

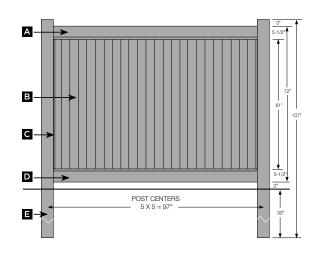
70787P

70792P

70793P

### For improved wind performance, please refer to the Bufftech installation instructions.

- A TOP RAIL PALLET QUANTITY = 96 1-1/2" x 5-1/2" x 95" Deco rail ribbed.
- **B** PICKETS PALLET QUANTITY = 16 Fill Kits Section includes 8 pickets of 5/8" x 11-3/8" x 63-3/4"
- END CHANNEL 5/8" x 1" x 60-7/8"
- **D BOTTOM RAIL** PALLET QUANTITY = 96 1-1/2" x 5-1/2" x 95" Deco rail ribbed. Includes steel channel.
- **E POST** PALLET QUANTITY = 48 5" × 5" × 107" 5" × 5" × 96"



# 6 ft. High / 8 ft. Wide / 24 in. Drop

Select one of the available colors
■ Almond ■ White

For Almond, add (AL) to item number.

Note: Mixed color sections must be ordered as components; pricing will be higher than standard sections.

	PRODUCT	
QUANTITY	NUMBER	DESCRIPTION
FENCE SEC	TIONS	
	218101	New Lexington Fence Section with S Curve (6 ft. x 8 ft. with 24 in. drop)
		A, B, C, D and section hardware. Post and caps sold separately. Curved rail pre-cut for 8 ft.
		ut. Post for S Curve is standard Lexington post.
5 IN. X 5 IN	. POSTS - 6 FT	
	536014	Corner Post 5 in. x 5 in. x 107 in.
	536024	Line Post 5 in. x 5 in. x 107 in.
	536034	End Post 5 in. x 5 in. x 107 in.
	539108	Blank Post 5 in. x 5 in. x 107 in.
5 IN. X 5 IN	. POSTS - 4 FT	
	535414	Corner Post 5 in. x 5 in. x 78 in.
	535424	Line Post 5 in. x 5 in. x 78 in.
	535434	End Post 5 in. x 5 in. x 78 in.
	539078	Blank Post 5 in. x 5 in. x 78 in.
POST CAPS		
	70493	Ball Cap 5 in. x 5 in.
	70416	Gothic Cap Ext 5 in. x 5 in.
	70417	Flat Cap Int 5 in. x 5 in.
	70418	Flat Cap Ext 5 in. x 5 in.
	70427	New England Cap Ext 5 in. x 5 in.
OPTIONAL /	EXTRA MATER	•
01 110117127	70093F	Steel Reinforcement Channel x 90-3/4 in. for 1-1/2 in. x 5-1/2 in. Rail
	629321	1-1/2 in. x 5-1/2 in. x 108 in. Deco S Curve Top Rail
	629295	New Lexington 1-1/2 in. x 5-1/2 in. x 95 in. Deco Bottom Rail with Steel
	60783P	Lock Rings (order 2 per rail) Qty: 24
	479063F	New Lexington Fence Fill Kit 5/8 in. x 11-3/8 in. x 63-3/4 in. Tongue and Groove (8 pc)
	71414	2 in. EZ Set Post Brackets (pair with hardware - optional)

End Channel 5/8 in. x 1 in. x 60-7/8 in.

Note: End channels must be attached to posts. Pickets require field cutting.



17961

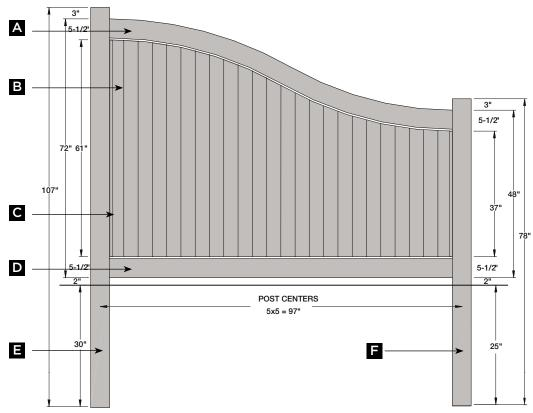
PICKETS
Section includes
8 pickets of
5/8" x 11-3/8" x 63-3/4"

**END CHANNEL** 5/8" x 1" x 60-7/8"

D BOTTOM RAIL
1-1/2" x 5-1/2" x 95"
Deco rail ribbed.
Includes steel channel.

**POST** 5" × 5" × 96"

**POST** 5" × 5" × 72"



**PRODUCT** 

For Almond, add (AL) to item number. Note: Mixed color sections must be ordered as components; pricing will be higher than standard sections.

QUANTITY	NUMBER	DESCRIPTION
FENCE SEC	TIONS	
	218201	New Lexington Fence Section with Swoop Top Rail (6 ft. x 8 ft. with 24 in. drop)
		A, B, C, D and section hardware. Post and caps sold separately. Curved rail pre-cut for 8 ft.
		it. Swoop posts are routed special; see top view illustrations.
5 IN. X 5 IN.	. POSTS - 6 FT	
	535501L	Transition Left Corner Post 5 in. x 5 in. x 96 in.
	535501R	Transition Right Corner Post 5 in. x 5 in. x 96 in.
	535502	Transition Line Post 5 in. x 5 in. x 96 in.
	535503	Transition End Post 5 in. x 5 in. x 96 in.
	539096	Blank Post 5 in. x 5 in. x 96 in.
5 IN. X 5 IN.	. POSTS - 4 FT	
	535414	Corner Post 5 in. x 5 in. x 78 in.
	535424	Line Post 5 in. x 5 in. x 78 in.
	535434	End Post 5 in. x 5 in. x 78 in.
	539078	Blank Post 5 in. x 5 in. x 78 in.
POST CAPS		
	70493	Ball Cap 5 in. x 5 in.
	70416	Gothic Cap Ext 5 in. x 5 in.
	70417	Flat Cap Int 5 in. x 5 in.
	70418	Flat Cap Ext 5 in. x 5 in.
	70427	New England Cap Ext 5 in. x 5 in.
OPTIONAL/I	EXTRA MATER	IAL
	70093F	Steel Reinforcement Channel x 90-3/4 in. for 1-1/2 in. x 5-1/2 in. Rail
	629301	1-1/2 in. x 5-1/2 in. x 108 in. Deco Swoop Rail
	629295	New Lexington 1-1/2 in. x 5-1/2 in. x 95 in. Deco Bottom Rail with Steel
	60783P	Lock Rings (order 2 per rail) Qty: 24
	479063F	New Lexington Fence Fill Kit 5/8 in. x 11-3/8 in. x 63-3/4 in. Tongue and Groove (8 pc)
	71414	2 in. EZ Set Post Brackets (pair with hardware - optional)
	17961	End Channel 5/8 in. x 1 in. x 60-7/8 in.

A TOP RAIL
1-1/2" x 5-1/2" x 108"
Swoop Deco rail ribbed.

PICKETS
Section includes 8 pickets of 5/8" x 11-3/8" x 63-3/4"

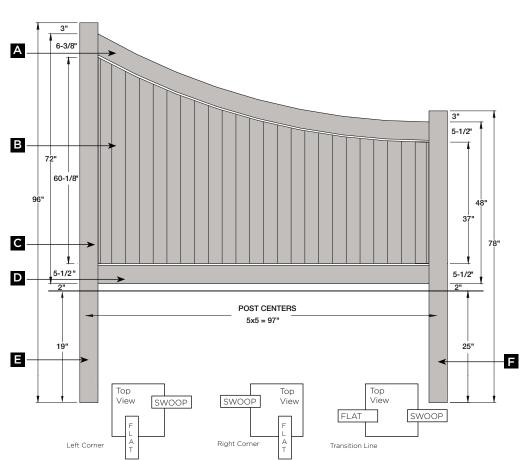
Note: End channels must be attached to posts. Pickets require field cutting.

END CHANNEL
SUPPLIED: 5/8" x 1" x 60-7/8"
FIELD CUT: 5/8" x 1" x 60"

**D BOTTOM RAIL**1-1/2" x 5-1/2" x 95"
Deco rail ribbed.
Includes steel channel.

**POST** 5" × 5" × 96"

**POST** 5" × 5" × 78"



DESCRIPTION

OLIA NITITY/

#### 6 ft. High / 8 ft. Wide

Select one of the available colors
■ Almond ■ White

For Almond, add (AL) to item number.

Note: Mixed color sections must be ordered as components; pricing will be higher than standard sections. PRODUCT

QUANTITY	NUMBER	DESCRIPTION
FENCE SECTI	ONS	
	218014	New Lexington Fence Section with Lattice Accent (6 ft. x 8 ft.)
		, B, C, D, E, F and section hardware. Post and caps sold separately.
5 IN. X 5 IN. P	536114	Corner Post 5 in. x 5 in. x 107 in.
	536124	Line Post 5 in. x 5 in. x 107 in.
	536124	End Post 5 in. x 5 in. x 107 in.
	539108	Blank Post 5 in. x 5 in. x 107 in.
	71106	Aluminum 5 in. x 5 in. x 106 in. Line Post Stiffener
POST CAPS	71100	Aldiffillition 5 iii. X 5 iii. X 100 iii. Line Post Stiffeller
1001 CAIS	70493	Ball Cap 5 in. x 5 in.
	70416	Gothic Cap Ext 5 in. x 5 in.
	70417	Flat Cap Int 5 in. x 5 in.
	70418	Flat Cap Ext 5 in. x 5 in.
	70427	New England Cap Ext 5 in. x 5 in.
GATES (hardy	ware ordered sep	arately)
	42742	New Lexington Gate Kit with Accent (builds up to 42-1/2 in. wide gate)
	70033F	New Lexington Gate Extension Kit (builds up to 72 in. gate) gate kit must also be ordered
	437080	New Lexington Preassembled Gate with Lattice 42-1/2 in. Wide
	457080	New Lexington Preassembled Gate with Lattice 50-1/2 in. Wide
	447080	New Lexington Preassembled Gate with Lattice 65-1/4 in. Wide
	70095	Aluminum 5 in. x 5 in. x 94 in. Gate Post Stiffener
	70106	Aluminum 5 in. x 5 in. x 106 in. Gate Post Stiffener
	27635	Drop Pin Kit
	27742	5 ft. to 6 ft. Height Gate Hardware (self-closing hinges and latch)
	27745	Deluxe Key Entry Nylon Gate Hardware (5 ft. and 6 ft. height fence)
	27752	Plus Key Entry Nylon Gate Hardware (5 ft. and 6 ft. height fence)
	27747	LokkLatch Magnetic Gate Hardware (5 ft. and 6 ft. height fence)
	27731	Standard Stainless Steel Gate Hardware Pebble Black Finish
	ts include (2) 2-1/. XTRA MATERIAL	2 in. x 4 in. up-rights, caps and screws. Rails and pickets ordered separately.
	70093F	Steel Reinforcement Channel x 90-3/4 in. for 1-1/2 in. x 5-1/2 in. Rail
	629293	New Lexington 1-1/2 in. x 5-1/2 in. x 95 in. Deco Top Rail for Lattice
	629295	New Lexington 1-1/2 in. x 5-1/2 in. x 95 in. Deco Bottom Rail with Steel
	60783P	Lock Rings (order 2 per rail) Qty: 24
	479050F	New Lexington Fence Fill Kit 5/8 in. x 11-3/8 in. x 50-3/4 in. Tongue and Groove (8 pc)
	71414	2 in. EZ Set Post Brackets (pair with hardware - optional)
	444132	New Lexington Lattice Panel 15 in. x 91 in.
	37495	1-1/2 in. x 1-1/2 in. x 94-1/2 in. Accent Rail
	17961	End Channel 5/8 in. x 1 in. x 60-7/8 in.
Note: End cha	annels must be at	tached to post.

## A TOP ACCENT RAIL

PALLET QUANTITY = 378 1-1/2" × 1-1/2" × 94-1/2"

### B LATTICE PANEL

1 piece of 15" x 91-7/8"

### C TOP RAIL

PALLET QUANTITY = 96 1-1/2" x 5-1/2" x 95" Deco rail ribbed.

# D PICKETS

PALLET QUANTITY = 16 fill kits Section includes 8 pickets of

5/8" × 11-3/8" × 50-3/4"

### E END CHANNEL

Supplied: 5/8" x 1" x 60-7/8" Field cut: 5/8" x 1" x 47-7/8"

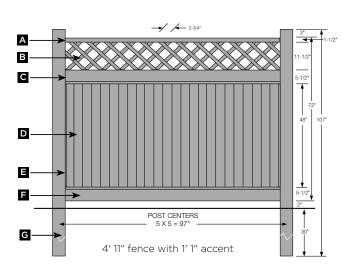
## F BOTTOM RAIL

PALLET QUANTITY = 96 1-1/2" x 5-1/2" x 95" Deco rail ribbed. Includes steel channel.

#### **POST**

PALLET QUANTITY = 48 5" × 5" × 107"

Racks up to 7 degrees\* \*Accents will reduce the degree of rack



Select one of the available colors

■ Almond ■ White

For Almond, add AL to item number. Note: Mixed color sections must be ordered as components; pricing will be higher than standard sections.

**PRODUCT** QUANTITY NUMBER **DESCRIPTION** FENCE SECTIONS 218010 New Lexington Fence Section with Victorian Accent (6 ft. x 8 ft.) Note: Fence section includes A, B, C, D, E, F and section hardware. Post and caps sold separately. 5 IN. X 5 IN. POSTS Corner Post 5 in. x 5 in. x 107 in. 536114 536124 Line Post 5 in. x 5 in. x 107 in. End Post 5 in. x 5 in. x 107 in. 536134 539108 Blank Post 5 in. x 5 in. x 107 in. 71106 Aluminum 5 in. x 5 in. x 106 in. Line Post Stiffener POST CAPS 70493 Ball Cap 5 in. x 5 in. 70416 Gothic Cap Ext 5 in. x 5 in. 70417 Flat Cap Int 5 in. x 5 in. 70418 Flat Cap Ext 5 in. x 5 in. 70427 New England Cap Ext 5 in. x 5 in. GATES (hardware ordered separately) 42742 New Lexington Gate Kit with Accent (builds up to 42-1/2 in. wide gate) 70033F New Lexington Gate Extension Kit (builds up to 72 in. gate) gate kit must also be ordered 437086 Preassembled Gate with Victorian Accent 42-1/2 in. Wide 457086 Preassembled Gate with Victorian Accent 50-1/2 in. Wide 447086 Preassembled Gate with Victorian Accent 65-1/4 in. Wide 70106 Aluminum 5 in. x 5 in. x 106 in. Gate Post Stiffener 27635 Drop Pin Kit 5 ft. to 6 ft. Height Gate Hardware (self-closing hinges and latch) 27742 27745 Deluxe Key Entry Nylon Gate Hardware (5 ft. and 6 ft. height fence) 27752 Plus Key Entry Nylon Gate Hardware (5 ft. and 6 ft. height fence) 27747 LokkLatch Magnetic Gate Hardware (5 ft. and 6 ft. height fence) 27731 Standard Stainless Steel Gate Hardware Pebble Black Finish Note: Gate kits include (2) 2-1/2 in. x 4 in. up-rights, caps and screws. Rails and pickets ordered separately. OPTIONAL/EXTRA MATERIAL 70093F Steel Reinforcement Channel x 90-3/4 in. for 1-1/2 in. x 5-1/2 in. Rail 629096 New Lexington 1-1/2 in. x 5-1/2 in. x 95 in. Deco Top Rail - Victorian Accent 629295 New Lexington 1-1/2 in. x 5-1/2 in. x 95 in. Deco Bottom Rail with Steel 60783P Lock Rings (order 2 per rail) Qty: 24 479050F New Lexington Fence Fill Kit 5/8 in. x 11-3/8 in. x 50-3/4 in. Tongue and Groove (8 pc) 7/8 in. x 1-1/2 in. x 14-7/8 in. Accent Picket 319015 37794 1-1/2 in. x 1-1/2 in. x 94-1/2 in. Victorian Accent Rail 71414 2 in. EZ Set Post Brackets (pair with hardware - optional)

A TOP ACCENT RAIL
PALLET QUANTITY = 378
1-1/2" x 1-1/2" x 94-1/2"

17961

Note: End channels must be attached to posts.

**ACCENT PANEL**17 pieces of
7/8" x 1-1/2" x 14-7/8"

C TOP RAIL

PALLET QUANTITY = 96

1-1/2" x 5-1/2" x 95"

Deco rail ribbed.

PICKETS PALLET QUANTITY
= 16 fill kits
Section includes 8 pickets.
5/8" x 11-3/8" x 50-3/4"

END CHANNEL SUPPLIED: 5/8" x 1" x 60-7/8" FIELD CUT: 5/8" x 1" x 47-7/8"

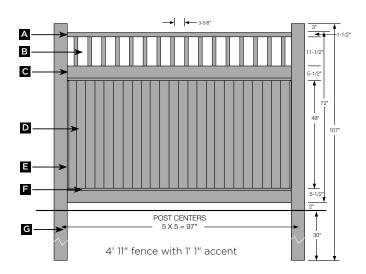
#### **BOTTOM RAIL**

PALLET QUANTITY = 96 1-1/2" x 5-1/2" x 95" Deco rail ribbed. Includes steel channel.

End Channel 5/8 in. x 1 in. x 60-7/8 in.

POST
PALLET QUANTITY = 48
5" x 5" x 107"

Racks up to 7 degrees\*
\*Accents will reduce the degree of rack



Select one of the available colors

■ Almond ■ Arctic Blend
■ Brazilian Blend ■ Clay ■ Sierra Blend
■ Weathered Blend ■ White

For colors, add color letters to item number: Almond (AL), Arctic Blend (AC4), Brazilian Blend (BR4), Clay (C), Sierra Blend (SB4), Weathered Blend (WB4).

Note: Mixed color sections must be ordered as components; pricing will be higher than standard sections.

QUANTITY	NUMBER	DESCRIPTION	
FENCE SECTI			
	30204	Select Cedar Breezewood Fence Section (4 ft. x 8 ft.)	
		, B, C, D and section hardware. Posts and caps sold separately.	
5 IN. X 5 IN. P			
	75741	Textured Corner Post 5 in. x 5 in. x 84 in.	
	75742	Textured Line Post 5 in. x 5 in. x 84 in.	
	75743	Textured End Post 5 in. x 5 in. x 84 in.	
	759084	CertaGrain Blank Post 5 in. x 5 in. x 84 in.	
POST CAPS	70444		
	70444	CertaGrain Flat Top Cap Ext 5 in. x 5 in.	
0.4 TEO (1	70459	Textured New England Cap 5 in. x 5 in.	
GATES (hardy	ware ordered sep	• •	
	42982	Textured Gate Kit (builds up to 50 in. wide gate)	
	70031	Gate Extension Kit (builds up to 60 in. gate) gate kit must also be ordered  Breezewood Select Cedar Preassembled Gate 50 in. Wide	
	437094		
	70095	Aluminum 5 in. x 5 in. x 94 in. Gate Post Stiffener	
	27635	Drop Pin Kit	
	27742	5 ft. to 6 ft. Height Gate Hardware (self-closing hinges and latch)	
	27745	Deluxe Key Entry Nylon Gate Hardware (5 ft. and 6 ft. height fence)	
	27752	Plus Key Entry Nylon Gate Hardware (5 ft. and 6 ft. height fence)	
	27747	LokkLatch Magnetic Gate Hardware (5 ft. and 6 ft. height fence)	
	27731	Standard Stainless Steel Gate Hardware Pebble Black Finish	
		2 in. x 4 in. up-rights, caps and screws. Rails and pickets ordered separately.	
OPTIONAL/E	XTRA MATERIAL 70090	Steel Reinforcement Channel x 92 in, for 2 in, x 6 in, Rail	
	809932	Breezewood Select Cedar Top Rail 2 in. x 6 in. x 95 in.	
	804932	Breezewood Select Cedar Top/Rail 2 in. x 6 in. x 93 in.  Breezewood Select Cedar Top/Bottom Rail with Steel 2 in. x 6 in. x 95 in.	
	909542	• • • • • • • • • • • • • • • • • • • •	
	909542	Breezewood Select Cedar Mid Brace 2 in. x 4 in. x 41-5/32	
	929596 60783P	Select Cedar Picket 7/8 in. x 3 in. x 96 in. Crimped	
Nota: Cantar		Lock Rings (order 2 per rail) Qty: 24	
Note: Center brace must to attached to top and bottom rail.			

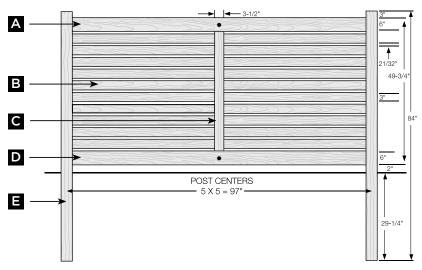
Note: 2" x 4" = 1-3/4" x 3-1/2"

### A TOP RAIL

PALLET QUANTITY = 84 2" x 6" x 95"

Note: Arctic Blend, Brazilian Blend, Clay, Sierra Blend and Weathered Blend colors include steel in top rail.

- **B** PICKETS PALLET QUANTITY = 480 10 pieces of 7/8" x 3" x 96"
- MID-BRACE PALLET QUANTITY = 138
  2" x 4" x 41-5/32"
- **BOTTOM RAIL** PALLET QUANTITY = 84 2" x 6" x 95" Includes steel channel.
- POST PALLET QUANTITY = 48 5" x 5" x 84"



Select one of the available colors ■ Almond ■ Arctic Blend
■ Brazilian Blend ■ Clay ■ Sierra Blend
■ Weathered Blend ■ White

For colors, add color letters to item number: Almond (AL), Arctic Blend (AC4), Brazilian Blend (BR4), Clay (C), Sierra Blend (SB4), Weathered Blend (WB4). Note: Mixed color sections must be ordered as components; pricing will be higher than standard sections.

	PRODUCT	ed color sections must be ordered as components, pricing will be higher than standard sections.
QUANTITY	NUMBER	DESCRIPTION
FENCE SECTI		
	30205	Select Cedar Breezewood Fence Section (5 ft. x 8 ft.)
		A, B, C, D and section hardware. Posts and caps sold separately.
5 IN. X 5 IN. P	75751	Textured Corner Post 5 in, x 5 in, x 96 in.
	75751 75752	Textured Line Post 5 in. x 5 in. x 96 in.
	75753	Textured End Post 5 in. x 5 in. x 96 in.
	75753 759096	CertaGrain Blank Post Heavy Wall 5 in. x 5 in. x 96 in.
POST CAPS	759096	Certadralli blatik Post Heavy Wali S III. X S III. X 90 III.
FOST CAFS	70444	CertaGrain Flat Top Cap Ext 5 in. x 5 in.
	70459	Textured New England Cap 5 in. x 5 in.
GATES (hardy	ware ordered se	9 1
	42983	Textured Gate Kit (builds up to 50 in. wide gate)
	70031	Gate Extension Kit (builds up to 60 in. gate) gate kit must also be ordered
	437095	Breezewood Select Cedar Preassembled Gate 50 in. Wide
	70095	Aluminum 5 in. x 5 in. x 94 in. Gate Post Stiffener
	27635	Drop Pin Kit
	27742	5 ft. to 6 ft. Height Gate Hardware (self-closing hinges and latch)
	27745	Deluxe Key Entry Nylon Gate Hardware (5 ft. and 6 ft. height fence)
	27752	Plus Key Entry Nylon Gate Hardware (5 ft. and 6 ft. height fence)
	27747	LokkLatch Magnetic Gate Hardware (5 ft. and 6 ft. height fence)
	27731	Standard Stainless Steel Gate Hardware Pebble Black Finish
		/2 in. x 4 in. up-rights, caps and screws. Rails and pickets ordered separately.
OPTIONAL/E	XTRA MATERIA	
	70090	Steel Reinforcement Channel x 92 in. for 2 in. x 6 in. Rail
	809932	Breezewood Select Cedar Top Rail 2 in. x 6 in. x 95 in.
	804932	Breezewood Select Cedar Top/Bottom Rail with Steel 2 in. x 6 in. x 95 in.
	909553	Breezewood Select Cedar Mid Brace 2 in. x 4 in. x 52-5/8
	929596	Select Cedar Picket 7/8 in. x 3 in. x 96 in. Crimped
Notal Carte	60783P	Lock Rings (order 2 per rail) Qty: 24
note: Center	Drace must to at	ttached to top and bottom rail.

Note: 2" x 4" = 1-3/4" x 3-1/2"

A TOP RAIL
PALLET QUANTITY = 84 2" x 6" x 95"

> Note: Arctic Blend, Brazilian Blend, Clay, Sierra Blend and Weathered Blend colors include steel in top rail.

B PICKETS

PALLET QUANTITY = 480 13 pickets of 7/8" x 3" x 96"

C MID-BRACE

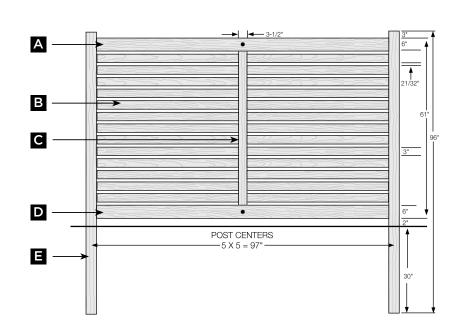
PALLET QUANTITY = 138 2" x 4" x 52-5/8"

D BOTTOM RAIL

PALLET QUANTITY = 84 2" x 6" x 95" Includes steel channel.

POST

PALLET QUANTITY = 48 5" x 5" x 96"



Select one of the available colors

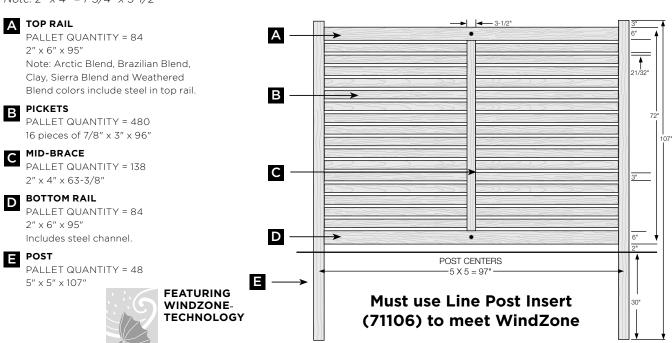
■ Almond ■ Arctic Blend
■ Brazilian Blend ■ Clay ■ Sierra Blend
■ Weathered Blend ■ White

For colors, add color letters to item number: Almond (AL), Arctic Blend (AC4), Brazilian Blend (BR4), Clay (C), Sierra Blend (SB4), Weathered Blend (WB4). Note: Mixed color sections must be ordered as components; pricing will be higher than standard sections.

	PRODUCT	a color sections must be ordered as components, pricing will be higher than standard sections.
QUANTITY	NUMBER	DESCRIPTION
FENCE SECTI	ONS	
	30206	Select Cedar Breezewood Fence Section (6 ft. x 8 ft.)
		A, B, C, D and section hardware. Posts and caps sold separately.
5 IN. X 5 IN. P		Textured Corner Post 5 in. x 5 in. x 107 in.
	75761	Textured Line Post 5 in. x 5 in. x 107 in.
	75762	
	71106	Aluminum 5 in. x 5 in. x 106 in. Line Post Stiffener
	75763	Textured End Post 5 in. x 5 in. x 107 in.
DOCT CARC	759108	CertaGrain Blank Post Heavy Wall 5 in. x 5 in. x 107 in.
POST CAPS	70444	CertaGrain Flat Top Cap Ext 5 in. x 5 in.
	70444	Textured New England Cap 5 in. x 5 in.
GATES (bard)	ware ordered se	· ·
GATES (Harus	42984	Textured Gate Kit (builds up to 50 in. wide gate)
	70031	Gate Extension Kit (builds up to 60 in. gate) gate kit must also be ordered
	437096	Breezewood Select Cedar Preassembled Gate 50 in. Wide
	70106	Aluminum 5 in. x 5 in. x 106 in. Gate Post Stiffener
	27635	Drop Pin Kit
	27742	5 ft. to 6 ft. Height Gate Hardware (self-closing hinges and latch)
	27745	Deluxe Key Entry Nylon Gate Hardware (5 ft. and 6 ft. height fence)
	27752	Plus Key Entry Nylon Gate Hardware (5 ft. and 6 ft. height fence)
	27747	LokkLatch Magnetic Gate Hardware (5 ft. and 6 ft. height fence)
	27731	Standard Stainless Steel Gate Hardware Pebble Black Finish
Note: Gate kit		/2 in. x 4 in. up-rights, caps and screws. Rails and pickets ordered separately.
	XTRA MATERIA	
	70090	Steel Reinforcement Channel x 92 in. for 2 in. x 6 in. Rail
	809932	Breezewood Select Cedar Top Rail 2 in. x 6 in. x 95 in.
	804932	Breezewood Select Cedar Top/Bottom Rail with Steel 2 in. x 6 in. x 95 in.
	909564	Breezewood Select Cedar Mid Brace 2 in. x 4 in. x 63-3/8
	929596	Select Cedar Picket 7/8 in. x 3 in. x 96 in. Crimped
	60783P	Lock Rings (order 2 per rail) Qty: 24

Note: 2" x 4" = 1-3/4" x 3-1/2"

Note: Center brace must to attached to top and bottom rail.



Semi-Private Columbia

6 ft. High / 8 ft. Wide

	PRODUCT	
QUANTITY	NUMBER	DESCRIPTION
FENCE SEC	TIONS	
	205968A	Columbia Fence Section with Aluminum (6 ft. x 8 ft.)
		A, B, C, D and section hardware. Post and caps sold separately.
5 IN. X 5 IN.		Collabia Como Bod Fig. Fig. 1071
	67771	Columbia Corner Post 5 in. x 5 in. x 107 in.
	67772	Columbia Line Post 5 in. x 5 in. x 107 in.
	67773	Columbia End Post 5 in. x 5 in. x 107 in.
	679108	Blank Post Heavy Wall 5 in. x 5 in. x 107 in.
	70148	Aluminum 5 in. x 5 in. x 48 in. Line Post Stiffener Kit (required for WindZone system)
POST CAPS	70407	Dell Care F. in F. in
	70493	Ball Cap 5 in. x 5 in.
	70416	Gothic Cap Ext 5 in. x 5 in.
	70418	Flat Cap Ext 5 in. x 5 in.
CATEC (bar	70427	New England Cap Ext 5 in. x 5 in.
GATES (Har	dware ordered 42720	Millbrook Gate Kit (builds up to 50 in. wide gate)
	70031	Gate Extension Kit (builds up to 60 in. gate) gate kit must also be ordered
	204268	Millbrook Fence Section (6 ft. x 8 ft.)
	437051	Millbrook Preassembled Gate 50 in. Wide
	70106	Aluminum 5 in. x 5 in. x 106 in. Gate Post Stiffener
	27635	Drop Pin Kit
	27742	5 ft. to 6 ft. Height Gate Hardware (self-closing hinges and latch)
	27742	
	27745	Deluxe Key Entry Nylon Gate Hardware (5 ft. and 6 ft. height fence)
		Plus Key Entry Nylon Gate Hardware (5 ft. and 6 ft. height fence)
	27747	LokkLatch Magnetic Gate Hardware (5 ft. and 6 ft. height fence)
Notas Cata leit	27731	Standard Stainless Steel Gate Hardware Pebble Black Finish
Fence Section		2 in. x 4 in. up-rights caps, and screws. Rails and pickets ordered separately (use Millbrook
	EXTRA MATERI	AL
,	70192	Aluminum Reinforcement Channel x 92 in. for 3-1/2 in. Square Rail
	286118	Columbia 3-1/2 in. x 3-1/2 in. x 94-1/2 in. Routed Top Rail
	286138	Columbia 3-1/2 in. x 3-1/2 in. x 94-1/2 in. Routed Bottom Rail with Aluminum
	286158	Columbia 3-1/2 in. x 3-1/2 in. x 94-1/2 in. Routed Mid Rail
	359071	Picket 7/8 in. x 6 in. x 71-1/2 in. Ribbed
	70798P	Bullet Clips Qty: 100
	71414	2 in. EZ Set Post Brackets (pair with hardware - optional)

- A TOP RAIL PALLET QUANTITY = 84 3-1/2" x 3-1/2" x 94-1/2"
- **PICKETS** PALLET QUANTITY = 196 17 pieces of 7/8" x 6" x 71-1/2" ribbed.
- MID RAIL PALLET QUANTITY = 84 3-1/2" × 3-1/2" × 94-1/2"
- **D BOTTOM RAIL** PALLET QUANTITY = 84 3-1/2" x 3-1/2" x 94-1/2" Includes aluminum reinforcement channel.
- **POST** PALLET QUANTITY = 48 5" × 5" × 107"

#### Racks up to 5 degrees



4-9/16" → Α 3-1/2" В C -3-1/2" 30-3/4" 3-1/2" D · Ξ. POST CENTERS - 5 X 5 POST = 96-1/8" 30" I

TOP VIEW

For colors, add color letters to item number: Almond (AL), Clay (C).
Note: Mixed color sections must be ordered as components; pricing will be higher than standard sections.
PRODUCT

QUANTITY	NUMBER	DESCRIPTION
FENCE SEC	TIONS	
	204148	Imperial Fence Section (4 ft. x 8 ft.)
		, B, C and section hardware. Post and caps sold separately.
4 IN. X 4 IN		Communication Air Air Air
	64471	Corner Post 4 in. x 4 in. x 84 in.
	64472	Line Post 4 in. x 4 in. x 84 in.
	64473	End Post 4 in. x 4 in. x 84 in.
DOST 04 DS	649084	Blank Post 4 in. x 4 in. x 84 in.
POST CAPS	70400	Cathia Can Fut Ain Ain
	70409	Gothic Cap Ext 4 in. x 4 in.
	70492	Ball Cap 4 in. x 4 in.
	70411	Flat Cap Int 4 in. x 4 in.
	70414	Flat Cap Ext 4 in. x 4 in.
	70426	New England Cap 4 in. x 4 in.
GATES (har	dware ordered	
	42716	Gate Kit (builds up to 50 in. wide gate)
	70029	Gate Extension Kit (builds to 72 in. wide gate) gate kit must also be ordered
	437037	Preassembled Gate 50 in. Wide
	27630	MagnaLatch
	70082	Aluminum 4 in. x 4 in. x 82 in. Gate Post Stiffener
	27635	Drop Pin Kit
	27741	3 ft. to 4 ft. Height Gate Hardware (self-closing hinges and latch)
	27744	Deluxe Key Entry Nylon Gate Hardware (3 ft. and 4 ft. height fence)
	27751	Plus Key Entry Nylon Gate Hardware (3 ft. and 4 ft. height fence)
	27731	Standard Stainless Steel Gate Hardware Pebble Black Finish
	s include (2) 2-1/. EXTRA MATERI	2 in. x 4 in. up-rights, caps and screws. Rails and pickets ordered separately.  AL
	70292	Aluminum Reinforcement Channel x 92 in. or 2 in. x 4 in. (optional)
	70092	Steel Reinforcement Channel x 92 in. for 2 in. x 4 in. (required for top rail of WindZone system)
	284018	Imperial 2 in. x 4 in. x 95-1/2 in. Routed Top Rail
	284038	Imperial 2 in. x 4 in. x 95-1/2 in. Routed Bottom Rail with Steel
	349048	Picket 7/8 in. x 3 in. x 48 in.
	71413	1-5/8 in. EZ Set Post Brackets (pair with hardware - optional)

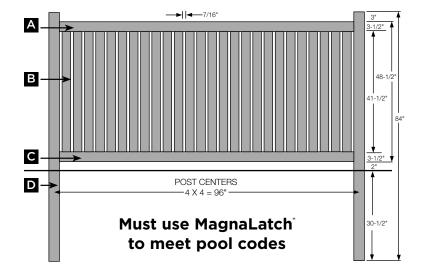
Note: 2" x 4" = 1-3/4" x 3-1/2"

A TOP RAIL PALLET QUANTITY = 138 2" x 4" x 95-1/2" Clay top rail includes steel

Clay top rail includes steel reinforcement channel.

- **B** PICKETS PALLET QUANTITY = 480 26 pieces of 7/8" x 3" x 48"
- PALLET QUANTITY = 138
  2" x 4" x 95-1/2"
  Includes steel reinforcement channel.
- POST PALLET QUANTITY = 60 4" x 4" x 84"





For colors, add color letters to item number: Almond (AL), Clay (C).
Note: Mixed color sections must be ordered as components; pricing will be higher than standard sections.
PRODUCT

QUANTITY	NUMBER	DESCRIPTION				
FENCE SEC						
	204158	Imperial Fence Section (5 ft. x 8 ft.)				
	Note: Fence section includes A, B, C, D and section hardware. Post and caps sold separately.					
5 IN. X 5 IN						
	52111	Corner Post 5 in. x 5 in. x 96 in.				
	52112	Line Post 5 in. x 5 in. x 96 in.				
	52113	End Post 5 in. x 5 in. x 96 in.				
DOST CARS	539096	Blank Post 5 in. x 5 in. x 96 in.				
POST CAPS	70493	Ball Can F in y F in				
	70493	Ball Cap 5 in. x 5 in.				
		Gothic Cap Ext 5 in. x 5 in.				
	70417	Flat Cap Int 5 in. x 5 in.				
	70418	Flat Cap Ext 5 in. x 5 in.				
CATEC (har	70427	New England Cap Ext 5 in. x 5 in.				
GATES (Har	dware ordered 42717	Gate Kit (builds up to 50 in. wide gate)				
	70029	Gate Extension Kit (builds to 72 in. wide gate) gate kit must also be ordered				
	437043	Preassembled Gate 50 in. Wide				
	70095	Aluminum 5 in, x 5 in, x 94 in, Gate Post Stiffener				
	27635	Drop Pin Kit				
	27742	5 ft. to 6 ft. Height Gate Hardware (self-closing hinges and latch)				
	27745	Deluxe Key Entry Nylon Gate Hardware (5 ft. and 6 ft. height fence)				
	27743	Plus Key Entry Nylon Gate Hardware (5 ft. and 6 ft. height fence)				
	27747	LokkLatch Magnetic Gate Hardware (5 ft. and 6 ft. height fence)				
	27747	Standard Stainless Steel Gate Hardware Pebble Black Finish				
Note: Gate kii		/2 in. x 4 in. up-rights, caps, and screws. Rails and pickets ordered separately.				
	EXTRA MATER					
	70292	Aluminum Reinforcement Channel x 92 in. or 2 in. x 4 in. (optional)				
	70092	Steel Reinforcement Channel x 92 in. for 2 in. x 4 in. (required for top rail of WindZone system)				
	284018	Imperial 2 in. x 4 in. x 95-1/2 in. Routed Top Rail				
	284038	Imperial 2 in. x 4 in. x 95-1/2 in. Routed Bottom Rail with Steel				
	284118	Imperial 2 in. x 4 in. x 95-1/2 in. Routed Mid Rail				
<del></del>	349060	Picket 7/8 in. x 3 in. x 59-5/8 in.				
	71414	2 in. EZ Set Post Brackets (pair with hardware - optional)				
Note: Attach Mid Rail with supplied hardware.						

Note: 2" x 4" = 1-3/4" x 3-1/2"

TOP RAIL PALLET QUANTITY = 138 2" x 4" x 95-1/2" Clay top rail includes steel

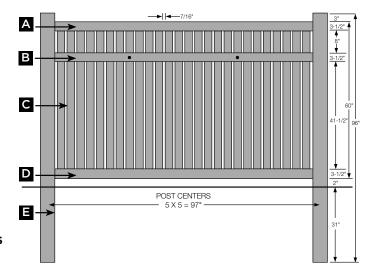
reinforcement channel.

- **B MID RAIL** PALLET QUANTITY = 138 2" x 4" x 95-1/2"
- PICKETS PALLET QUANTITY = 480 26 pieces of 7/8" x 3" x 59-5/8"
- **D BOTTOM RAIL**PALLET QUANTITY = 138
  2" × 4" × 95-1/2"

Includes steel reinforcement channel.

POST PALLET QUANTITY = 48 5" x 5" x 96"





For colors, add color letters to item number: Almond (AL), Clay (C).

Note: Mixed color sections must be ordered as components; pricing will be higher than standard sections. PRODUCT

QUANTITY	NUMBER	DESCRIPTION	
FENCE SEC	TIONS		
	204168	Imperial Fence Section (6 ft. x 8 ft.)	
		A, B, C, D and section hardware. Post and caps sold separately.	
5 IN. X 5 IN.	67491	Corner Post 5 in. x 5 in. x 107 in.	
		Line Post 5 in. x 5 in. x 107 in.	
	67492	End Post 5 in. x 5 in. x 107 in.	
	67493 679108	Blank Post Heavy Wall 5 in. x 5 in. x 107 in.	
	70148		
POST CAPS	70148	Aluminum 5 in. x 5 in. x 48 in. Line Post Stiffener Kit (required for WindZone system)	
POST CAPS	70493	Ball Cap 5 in. x 5 in.	
	70416	Gothic Cap Ext 5 in. x 5 in.	
	70418	Flat Cap Ext 5 in. x 5 in.	
	70427	New England Cap Ext 5 in. x 5 in.	
GATES (har	dware ordered	• .	
(1121)	42718	Gate Kit (builds up to 50 in. wide gate)	
	70029	Gate Extension Kit (builds to 72 in. wide gate) gate kit must also be ordered	
	437049	Preassembled Gate 50 in. Wide	
	70106	Aluminum 5 in. x 5 in. x 106 in. Gate Post Stiffener	
	27635	Drop Pin Kit	
	27742	5 ft. to 6 ft. Height Gate Hardware (self-closing hinges and latch)	
	27745	Deluxe Key Entry Nylon Gate Hardware (5 ft. and 6 ft. height fence)	
	27752	Plus Key Entry Nylon Gate Hardware (5 ft. and 6 ft. height fence)	
	27747	LokkLatch Magnetic Gate Hardware (5 ft. and 6 ft. height fence)	
	27731	Standard Stainless Steel Gate Hardware Pebble Black Finish	
		/2 in. x 4 in. up-rights, caps and screws. Rails and pickets ordered separately.	
OPTIONAL/I	EXTRA MATER		
	70292	Aluminum Reinforcement Channel x 92 in. or 2 in. x 4 in. (optional)	
	70092	Steel Reinforcement Channel $\times$ 92 in. for 2 in. $\times$ 4 in. (required for top rail of WindZone system)	
	284018	Imperial 2 in. x 4 in. x 95-1/2 in. Routed Top Rail	
	284038	Imperial 2 in. x 4 in. x 95-1/2 in. Routed Bottom Rail with Steel	
	284118	Imperial 2 in. x 4 in. x 95-1/2 in. Routed Mid Rail	
	349072	Picket 7/8 in. x 3 in. x 71-5/8 in.	
	71414	2 in. EZ Set Post Brackets (pair with hardware - optional)	
Note: Attach Mid Rail with supplied hardware.			

Note: 2" x 4" = 1-3/4" x 3-1/2"

A TOP RAIL PALLET QUANTITY = 138

2" x 4" x 95-1/2"

Clay top rail includes steel reinforcement channel.

**MID RAIL** PALLET QUANTITY = 138 2" x 4" x 95-1/2"

PICKETS PALLET QUANTITY = 480 26 pieces of 7/8" x 3" x 71-5/8"

**D BOTTOM RAIL** PALLET QUANTITY = 138 2" x 4" x 95-1/2" Includes steel reinforcement channel.

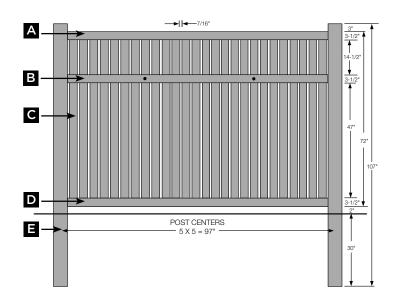
POST PALLET QUANTITY = 48 5" x 5" x 107"

#### Racks up to 5 degrees



FEATURING WINDZONE-TECHNOLOGY





#### Semi-Private Imperial with Select Cedar Texture

#### 4 ft. High / 8 ft. Wide

Select one of the available colors
■ Almond ■ Arbor Blend ■ Arctic Blend
■ Brazilian Blend ■ Clay
■ Frontier Blend ■ Sierra Blend
■ Timber Blend ■ Weathered Blend
White

For colors, add color letters to item number: Almond (AL), Arbor Blend (AR4), Arctic Blend (AC4), Brazilian Blend (BR4), Clay (C), Frontier Blend (FB4), Sierra Blend (SB4), Timber Blend (TB4), Weathered Blend (WB4). Note: Mixed color sections must be ordered as components; pricing will be higher than standard sections.

PRODUCT

	PRODUCT	
QUANTITY	NUMBER	DESCRIPTION
FENCE SECTI		The control of the Colonia Control of the Control o
N/a4:	30414	Imperial with Select Cedar Texture Fence Section (4 ft. x 8 ft.)
Note: Fence s		A, B, C and section hardware. Post and caps sold separately.
3 114. A 3 114. P	75721	Textured Corner Post 5 in. x 5 in. x 84 in.
	75722	Textured Line Post 5 in. x 5 in. x 84 in.
	75723	Textured End Post 5 in. x 5 in. x 84 in.
	75723 759084	CertaGrain Blank Post 5 in. x 5 in. x 84 in.
POST CAPS	, 55004	COTTACTANT DIGHT TOOL O HIL A O HIL A O THE
. 551 5/15	70444	CertaGrain Flat Top Cap Ext 5 in. x 5 in.
-	70459	Textured New England Cap 5 in. x 5 in.
GATES (hardy	ware ordered sep	<u> </u>
	42739	Textured Gate Kit (builds up to 50 in. wide gate)
	70029	Gate Extension Kit (builds to 72 in. wide gate) gate kit must also be ordered
	437077	Select Cedar Preassembled Gate 50 in. Wide
	27630	MagnaLatch
	70095	Aluminum 5 in. x 5 in. x 94 in. Gate Post Stiffener
	27635	Drop Pin Kit
	27742	5 ft. to 6 ft. Height Gate Hardware (self-closing hinges and latch)
	27745	Deluxe Key Entry Nylon Gate Hardware (5 ft. and 6 ft. height fence)
	27752	Plus Key Entry Nylon Gate Hardware (5 ft. and 6 ft. height fence)
	27747	LokkLatch Magnetic Gate Hardware (5 ft. and 6 ft. height fence)
	27731	Standard Stainless Steel Gate Hardware Pebble Black Finish
Note: Gate kit	s include (2) 2-1/	<sup>2</sup> in. x 4 in. up-rights, caps, and screws. Rails and pickets ordered separately.
OPTIONAL/E	XTRA MATERIAL	
	70292	Aluminum Reinforcement Channel x 92 in. or 2 in. x 4 in. (optional)
	70092	Steel Reinforcement Channel x 92 in. for 2 in. x 4 in. (required for top rail of WindZone system)
	906011	Imperial Select Cedar 2 in. x 4 in. x 95-1/2 in. Routed Top Rail
	906012	Imperial Select Cedar 2 in. x 4 in. x 95-1/2 in. Routed Bottom Rail with Steel
	929048	Select Cedar Picket 7/8 in. x 3 in. x 48 in.
	71414	2 in. EZ Set Post Brackets (pair with hardware - optional)

Note: 2" x 4" = 1-3/4" x 3-1/2"

**TOP RAIL** PALLET QUANTITY = 138 2" × 4" × 95-1/2"

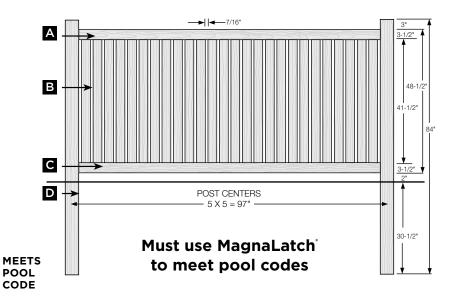
Note: Arbor Blend, Arctic Blend, Brazilian Blend, Clay, Frontier Blend, Sierra Blend, Timber Blend and Weathered Blend colors include steel in top rail.

- **B** PICKETS PALLET QUANTITY = 480 26 pieces of 7/8" x 3" x 48"
- PALLET QUANTITY = 138

  2" x 4" x 95-1/2"

  Includes steel reinforcement channel.
- **POST** PALLET QUANTITY = 48 5" x 5" x 84"





#### Semi-Private Imperial with Select Cedar Texture

**PRODUCT** 

#### 5 ft. High / 8 ft. Wide

Select one of the available colors

Almond ■ Arbor Blend ■ Arctic Blend
■ Brazilian Blend ■ Clay
■ Frontier Blend ■ Sierra Blend
■ Timber Blend ■ Weathered Blend
■ White

For colors, add color letters to item number: Almond (AL), Arbor Blend (AR4), Arctic Blend (AC4), Brazilian Blend (BR4), Clay (C), Frontier Blend (FB4), Sierra Blend (SB4), Timber Blend (TB4), Weathered Blend (WB4). Note: Mixed color sections must be ordered as components; pricing will be higher than standard sections.

QUANTITY	NUMBER	DESCRIPTION
FENCE SECTI	ONS	
	30415	Imperial with Select Cedar Texture Fence Section (5 ft. x 8 ft.)
		A, B, C, D and section hardware. Posts and caps sold separately.
5 IN. X 5 IN. P		Textured Corner Post 5 in. x 5 in. x 96 in.
	75701	Textured Line Post 5 in. x 5 in. x 96 in.  Textured Line Post 5 in. x 5 in. x 96 in.
	75702	
	75703	Textured End Post 5 in. x 5 in. x 96 in.
DOCT CARC	759096	CertaGrain Blank Post Heavy Wall 5 in. x 5 in. x 96 in.
POST CAPS	70444	CertaGrain Flat Top Cap Ext 5 in. x 5 in.
	70444	·
GATES (bard)	ware ordered ser	Textured New England Cap 5 in. x 5 in.
GATES (Hard)	42740	Textured Gate Kit (builds up to 50 in. wide gate)
	70029	Gate Extension Kit (builds to 72 in. wide gate) gate kit must also be ordered
	437078	Select Cedar Preassembled Gate 50 in. Wide
	70095	Aluminum 5 in. x 5 in. x 94 in. Gate Post Stiffener
	27635	Drop Pin Kit
	27742	5 ft. to 6 ft. Height Gate Hardware (self-closing hinges and latch)
	27745	Deluxe Key Entry Nylon Gate Hardware (5 ft. and 6 ft. height fence)
	27752	Plus Key Entry Nylon Gate Hardware (5 ft. and 6 ft. height fence)
	27747	LokkLatch Magnetic Gate Hardware (5 ft. and 6 ft. height fence)
	27747	Standard Stainless Steel Gate Hardware Pebble Black Finish
Noto: Gato kit		/2 in. x 4 in. up-rights, caps and screws. Rails and pickets ordered separately.
	XTRA MATERIAL	
0	70292	Aluminum Reinforcement Channel x 92 in. or 2 in. x 4 in. (optional)
	70092	Steel Reinforcement Channel x 92 in. for 2 in. x 4 in. (required for top rail of WindZone system)
	906011	Imperial Select Cedar 2 in. x 4 in. x 95-1/2 in. Routed Top Rail
	906012	Imperial Select Cedar 2 in. x 4 in. x 95-1/2 in. Routed Bottom Rail with Steel
	906013	Imperial Select Cedar 2 in. x 4 in. x 95-1/2 in. Routed Mid Rail
<del></del>	929060	Select Cedar Picket 7/8 in. x 3 in. x 59-5/8 in.
	71414	2 in. EZ Set Post Brackets (pair with hardware - optional)
Note: Attach Mid Rail with supplied hardware.		

A TOP RAIL PALLET QUANTITY = 138 2" x 4" x 95-1/2"

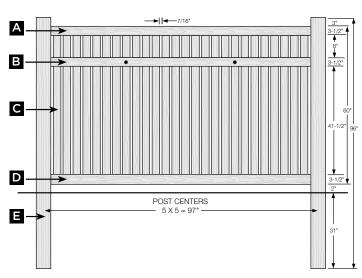
> Note: Arbor Blend, Arctic Blend, Brazilian Blend, Clay, Frontier Blend, Sierra Blend, Timber Blend and Weathered Blend colors include steel in top rail.

- **MID RAIL** PALLET QUANTITY = 138 2" x 4" x 95-1/2"
- PICKETS PALLET QUANTITY = 480 26 pieces of 7/8" x 3" x 59-5/8"
- PALLET QUANTITY = 138
  2" x 4" x 95-1/2"
  Includes steel reinforcement channel.
- POST PALLET QUANTITY = 48 5" x 5" x 96"

#### Racks up to 5 degrees



Note: 2" x 4" = 1-3/4" x 3-1/2"



#### Semi-Private Imperial with Select Cedar **Texture**

#### 6 ft. High / 8 ft. Wide

Select one of the available colors

Almond ■ Arbor Blend ■ Arctic Blend
■ Brazilian Blend ■ Clay
■ Frontier Blend ■ Sierra Blend
■ Timber Blend ■ Weathered Blend White

For colors, add color letters to item number: Almond (AL), Arbor Blend (AR4), Arctic Blend (AC4), Brazilian Blend (BR4), Clay (C), Frontier Blend (FB4), Sierra Blend (SB4), Timber Blend (TB4), Weathered Blend (WB4). Note: Mixed color sections must be ordered as components; pricing will be higher than standard sections. PRODUCT

	PRODUCT			
QUANTITY	NUMBER	DESCRIPTION		
FENCE SECTI				
	30416	Imperial with Select Cedar Texture Fence Section (6 ft. x 8 ft.)		
		A, B, C, D and section hardware. Post and caps sold separately.		
5 IN. X 5 IN. P		T. J. and G. and D. and E. S. and T. S.		
	75711	Textured Corner Post 5 in. x 5 in. x 107 in.		
	75712	Textured Line Post 5 in. x 5 in. x 107 in.		
	75713	Textured End Post 5 in. x 5 in. x 107 in.		
	759108	CertaGrain Blank Post Heavy Wall 5 in. x 5 in. x 107 in.		
	70148	Aluminum 5 in. x 5 in. x 48 in. Line Post Stiffener Kit (required for WindZone system)		
POST CAPS				
	70444	CertaGrain Flat Top Cap Ext 5 in. x 5 in.		
	70459	Textured New England Cap 5 in. x 5 in.		
GATES (hard)	ware ordered sep	• •		
	42741	Textured Gate Kit (builds up to 50 in. wide gate)		
	70029	Gate Extension Kit (builds to 72 in. wide gate) gate kit must also be ordered		
	437079	Select Cedar Preassembled Gate 50 in. Wide		
	70106	Aluminum 5 in. x 5 in. x 106 in. Gate Post Stiffener		
	27635	Drop Pin Kit		
	27742	5 ft. to 6 ft. Height Gate Hardware (self-closing hinges and latch)		
	27745	Deluxe Key Entry Nylon Gate Hardware (5 ft. and 6 ft. height fence)		
	27752	Plus Key Entry Nylon Gate Hardware (5 ft. and 6 ft. height fence)		
	27747	LokkLatch Magnetic Gate Hardware (5 ft. and 6 ft. height fence)		
	27731	Standard Stainless Steel Gate Hardware Pebble Black Finish		
Note: Gate kit	ts include (2) 2-1/	2 in. x 4 in. up-rights, caps and screws. Rails and pickets ordered separately.		
	XTRA MATERIAL			
	70292	Aluminum Reinforcement Channel $x$ 92 in. or 2 in. $x$ 4 in. (optional)		
	70092	Steel Reinforcement Channel x 92 in. for 2 in. x 4 in. (required for top rail of WindZone system)		
	906011	Imperial Select Cedar 2 in. x 4 in. x 95-1/2 in. Routed Top Rail		
	906012	Imperial Select Cedar 2 in. x 4 in. x 95-1/2 in. Routed Bottom Rail with Steel		
	906013	Imperial Select Cedar 2 in. x 4 in. x 95-1/2 in. Routed Mid Rail		
	929072	Select Cedar Picket 7/8 in. x 3 in. x 71-5/8 in.		
	71414	2 in. EZ Set Post Brackets (pair with hardware - optional)		
Note: Attach	Note: Attach Mid Rail with supplied hardware.			

A TOP RAIL PALLET QUANTITY = 138

2" x 4" x 95-1/2"

Note: Arbor Blend, Arctic Blend, Brazilian Blend, Clay, Frontier Blend, Sierra Blend, Timber Blend and Weathered Blend colors include steel in top rail.

- B MID RAIL PALLET QUANTITY = 138 2" x 4" x 95-1/2"
- PICKETS PALLET QUANTITY = 480 26 pickets of 7/8" x 3" x 71-5/8"
- **BOTTOM RAIL** PALLET QUANTITY = 138 2" x 4" x 95-1/2" Includes steel reinforcement channel.
- **POST** PALLET QUANTITY = 48 5" × 5" × 107"

#### Racks up to 5 degrees

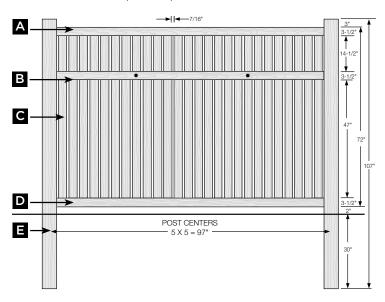


**FEATURING** WINDZONE™ **TECHNOLOGY** 



**MEETS POOL** CODE

Note: 2" x 4" = 1-3/4" x 3-1/2"



Picket 7/8 in. x 6 in. x 51-5/8 in. Ribbed

2 in. EZ Set Post Brackets (pair with hardware - optional)

Note: 2" x 4" = 1-3/4" x 3-1/2"

**TOP RAIL** PALLET QUANTITY = 84 2" x 6" x 94-1/2"

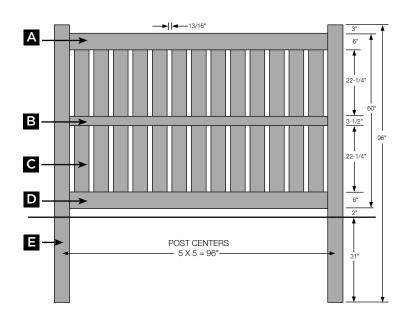
359051

Note: Attach Mid Rail with supplied hardware.

71414

- **B** MID RAIL PALLET QUANTITY = 138 2" x 4" x 94-1/2"
- PICKETS PALLET QUANTITY = 196
  13 pieces of 7/8" x 6" x 51-5/8"
- PALLET QUANTITY = 84
  2" x 6" x 94-1/2"
  Includes steel reinforcement channel.
- POST PALLET QUANTITY = 48

  5" x 5" x 96"



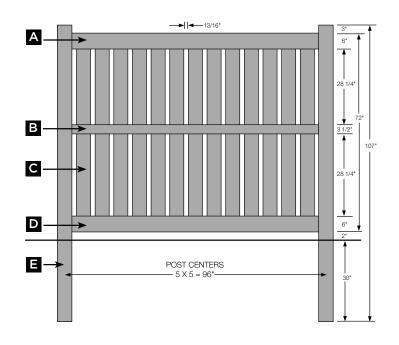
Semi-Private Millbrook

6 ft. High / 8 ft. Wide

	PRODUCT				
QUANTITY	NUMBER	DESCRIPTION			
FENCE SEC	FENCE SECTIONS				
	204268	Millbrook Fence Section (6 ft. x 8 ft.)			
		A, B, C, D and section hardware. Post and caps sold separately.			
5 IN. X 5 IN.		Millbrook Corner Post 5 in. x 5 in. x 107 in.			
	676413				
	676423	Millbrook Line Post 5 in. x 5 in. x 107 in.			
	676433	Millbrook End Post 5 in. x 5 in. x 107 in.			
DOST CARS	679108	Blank Post Heavy Wall 5 in. x 5 in. x 107 in.			
POST CAPS	70493	Ball Cap 5 in. x 5 in.			
	70493	Gothic Cap Ext 5 in. x 5 in.			
	70418	Flat Cap Ext 5 in. x 5 in.			
	70418	·			
CATEC (bar		New England Cap Ext 5 in. x 5 in.			
GATES (Har	dware ordered 42720	Millbrook Gate Kit (builds up to 50 in. wide gate)			
	70031	Gate Extension Kit (builds up to 60 in. gate) gate kit must also be ordered			
	437051	Millbrook Preassembled Gate 50 in. Wide			
	70106	Aluminum 5 in. x 5 in. x 106 in. Gate Post Stiffener			
	27635				
		Drop Pin Kit  Fift to City Usinght Cata Hardware (self closing binges and lateb)			
	27742	5 ft. to 6 ft. Height Gate Hardware (self-closing hinges and latch)			
	27745	Deluxe Key Entry Nylon Gate Hardware (5 ft. and 6 ft. height fence)			
	27752	Plus Key Entry Nylon Gate Hardware (5 ft. and 6 ft. height fence)			
	27747	LokkLatch Magnetic Gate Hardware (5 ft. and 6 ft. height fence)			
	27731	Standard Stainless Steel Gate Hardware Pebble Black Finish			
	is include (2) 2-1, EXTRA MATER	/2 in. x 4 in. up-rights, caps and screws. Rails and pickets ordered separately.			
OF HONAL/	70090	Steel Reinforcement Channel x 92 in, for 2 in, x 6 in, Rail			
	589218	Millbrook 2 in. x 6 in. x 94-1/2 in. Routed Top Rail			
	589238	Millbrook 2 in. x 6 in. x 94-1/2 in. Routed Bottom Rail with Steel			
	589318	Millbrook 2 in. x 4 in. x 94-1/2 in. Routed Bottom Rail			
	60783P	Lock Rings (order 2 per rail) Qty: 24			
	359063	Picket 7/8 in. x 6 in. x 63-5/8 in. Ribbed			
	71414	·			
Nota: Attach		2 in. EZ Set Post Brackets (pair with hardware - optional)			
Note: Attach Mid Rail with supplied hardware.					

Note: 2" x 4" = 1-3/4" x 3-1/2"

- **TOP RAIL** PALLET QUANTITY = 84 2" x 6" x 94-1/2"
- MID RAIL PALLET QUANTITY = 138 2" x 4" x 94-1/2"
- PICKETS PALLET QUANTITY = 196 13 pieces of 7/8" x 6" x 63-5/8"
- **BOTTOM RAIL** D PALLET QUANTITY = 84 2" x 6" x 94-1/2" Includes steel reinforcement channel.
- POST PALLET QUANTITY = 48 Ε 5" × 5" × 107"



For colors, add color letters to item number: Almond (AL), Clay (C).

Note: Mixed color sections must be ordered as components; pricing will be higher than standard sections. **PRODUCT** 

QUANTITY	NUMBER	DESCRIPTION
FENCE SEC		DESCRIPTION
	201544	Baron Fence Section (4 ft. x 8 ft.)
Note: Fence s	ection includes A	A, B, C and section hardware. Post and caps sold separately.
4 IN. X 4 IN		
	64471	Corner Post 4 in. x 4 in. x 84 in.
	64472	Line Post 4 in. x 4 in. x 84 in.
	64473	End Post 4 in. x 4 in. x 84 in.
	649084	Blank Post 4 in. x 4 in. x 84 in.
POST CAPS		
	70409	Gothic Cap Ext 4 in. x 4 in.
	70411	Flat Cap Int 4 in. x 4 in.
	70492	Ball Cap 4 in. x 4 in.
	70414	Flat Cap Ext 4 in. x 4 in.
	70426	New England Cap 4 in. x 4 in.
GATES (har	dware ordered	
	42716	Gate Kit (builds up to 50 in. wide gate)
	70029	Gate Extension Kit (builds to 72 in. wide gate) gate kit must also be ordered
	437032	Baron Preassembled Gate 50 in. Wide
	70082	Aluminum 4 in. x 4 in. x 82 in. Gate Post Stiffener
	27630	MagnaLatch
	27635	Drop Pin Kit
	27741	3 ft. to 4 ft. Height Gate Hardware (self-closing hinges and latch)
	27744	Deluxe Key Entry Nylon Gate Hardware (3 ft. and 4 ft. height fence)
	27751	Plus Key Entry Nylon Gate Hardware (3 ft. and 4 ft. height fence)
	27731	Standard Stainless Steel Gate Hardware Pebble Black Finish
		/2 in. x 4 in up-rights, caps and screws. Rails and pickets ordered separately.
OPTIONAL/	EXTRA MATER	
	70292	Aluminum Reinforcement Channel x 92 in. or 2 in. x 4 in. (optional)
	70092	Steel Reinforcement Channel x 92 in. for 2 in. x 4 in. (required for top rail of WindZone system)
	28456	Baron 2 in. x 4 in. x 95-1/2 in. Routed Top Rail
	28454	T15 2 in. x 4 in. x 95-1/2 in. Routed Bottom Rail with Steel
	349048	Picket 7/8 in. x 3 in. x 48 in.
	71413	1-5/8 in. EZ Set Post Brackets (pair with hardware - optional)

Note: 2" x 4" = 1-3/4" x 3-1/2"

A TOP RAIL

PALLET QUANTITY = 138 2" x 4" x 95-1/2"

Note: Clay color includes steel in top rail.

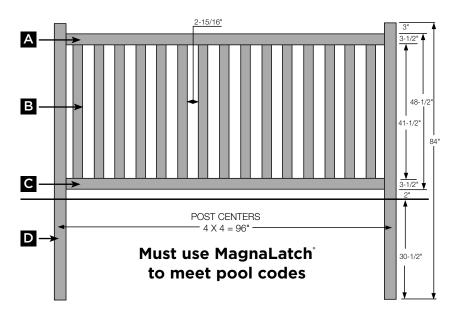
**PICKETS**PALLET QUANTITY = 480 15 pieces of 7/8" x 3" x 48"

BOTTOM RAIL
PALLET QUANTITY = 138  $2" \times 4" \times 95-1/2"$  Includes steel channel.

POST

PALLET QUANTITY = 60 4" × 4" × 84"





For colors, add color letters to item number: Almond (AL), Clay (C).
Note: Mixed color sections must be ordered as components; pricing will be higher than standard sections.
PRODUCT

QUANTITY	PRODUCT NUMBER	DESCRIPTION				
FENCE SEC						
	201554	Baron Fence Section (5 ft. x 8 ft.)				
	Note: Fence section includes A, B, C, D and section hardware. Post and caps sold separately.					
5 IN. X 5 IN.						
	52111	Corner Post 5 in. x 5 in. x 96 in.				
	52112	Line Post 5 in. x 5 in. x 96 in.				
	52113	End Post 5 in. x 5 in. x 96 in.				
DOCT CARC	539096	Blank Post 5 in. x 5 in. x 96 in.				
POST CAPS	70416	Gothic Cap Ext 5 in. x 5 in.				
	70416	Flat Cap Int 5 in. x 5 in.				
	70417	Ball Cap 5 in. x 5 in.				
	70493	Flat Cap Ext 5 in. x 5 in.				
	70416	New England Cap Ext 5 in. x 5 in.				
GATES (har	dware ordered					
OATES (Hall	42717	Gate Kit (builds up to 50 in. wide gate)				
	70029	Gate Extension Kit (builds to 72 in. wide gate) gate kit must also be ordered				
	437038	Baron Preassembled Gate 50 in. Wide				
	70095	Aluminum 5 in. x 5 in. x 94 in. Gate Post Stiffener				
	27635	Drop Pin Kit				
	27742	5 ft. to 6 ft. Height Gate Hardware (self-closing hinges and latch)				
	27745	Deluxe Key Entry Nylon Gate Hardware (5 ft. and 6 ft. height fence)				
	27752	Plus Key Entry Nylon Gate Hardware (5 ft. and 6 ft. height fence)				
	27747	LokkLatch Magnetic Gate Hardware (5 ft. and 6 ft. height fence)				
	27731	Standard Stainless Steel Gate Hardware Pebble Black Finish				
Note: Gate kit	s include (2) 2-1/	2 in. x 4 in. up-rights, caps and screws. Rails and pickets ordered separately.				
OPTIONAL/I	EXTRA MATERI					
	70292	Aluminum Reinforcement Channel x 92 in. or 2 in. x 4 in. (optional)				
	70092	Steel Reinforcement Channel $x$ 92 in. for 2 in. $x$ 4 in. (required for top rail of WindZone system)				
	28456	Baron 2 in. x 4 in. x 95-1/2 in. Routed Top Rail				
	28454	T15 2 in. x 4 in. x 95-1/2 in. Routed Bottom Rail with Steel				
	28453	T15 2 in. x 4 in. x 95-1/2 in. Routed Mid Rail				
	349060	Picket 7/8 in. x 3 in. x 59-5/8 in.				
	71414	2 in. EZ Set Post Brackets (pair with hardware - optional)				
Note: Attach Mid Rail with supplied hardware.						

Note: 2" x 4" = 1-3/4" x 3-1/2"

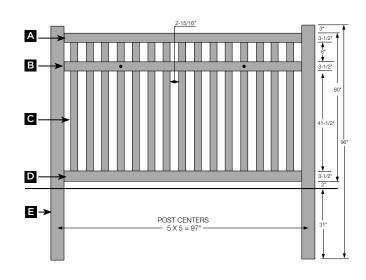
A TOP RAIL PALLET QUANTITY = 138

2" x 4" x 95-1/2"

Note: Clay color includes steel in top rail.

- **B** MID RAIL PALLET QUANTITY = 138 2" × 4" × 95-1/2"
- PICKETS PALLET QUANTITY = 480 15 pieces of 7/8" x 3" x 59-5/8"
- **D BOTTOM RAIL** PALLET QUANTITY = 138  $2'' \times 4'' \times 95$ -1/2" Includes steel channel.
- POST PALLET QUANTITY = 48 5" x 5" x 96"





For colors, add color letters to item number: Almond (AL), Clay (C).
Note: Mixed color sections must be ordered as components; pricing will be higher than standard sections.

QUANTITY	NUMBER	DESCRIPTION
FENCE SEC	TIONS	
	201564	Baron Fence Section (6 ft. x 8 ft.)
		A, B, C, D and section hardware. Post and caps sold separately.
5 IN. X 5 IN.		C D I. E. '
	67491	Corner Post 5 in. x 5 in. x 107 in.
	67492	Line Post 5 in. x 5 in. x 107 in.
	67493	End Post 5 in. x 5 in. x 107 in.
DOST 64 DO	679108	Blank Post Heavy Wall 5 in. x 5 in. x 107 in.
POST CAPS		Cathia Can Fut F in y F in
	70416	Gothic Cap Ext 5 in. x 5 in.
	70493	Ball Cap 5 in. x 5 in.
	70418	Flat Cap Ext 5 in. x 5 in.
CATECAL	70427	New England Cap Ext 5 in. x 5 in.
GATES (har	dware ordered 42718	
		Gate Kit (builds up to 50 in. wide gate)
	70029	Gate Extension Kit (builds to 72 in. wide gate) gate kit must also be ordered
	437044	Baron Preassembled Gate 50 in. Wide
	70106	Aluminum 5 in. x 5 in. x 106 in. Gate Post Stiffener
	27635	Drop Pin Kit
	27742	5 ft. to 6 ft. Height Gate Hardware (self-closing hinges and latch)
	27745	Deluxe Key Entry Nylon Gate Hardware (5 ft. and 6 ft. height fence)
	27752	Plus Key Entry Nylon Gate Hardware (5 ft. and 6 ft. height fence)
	27747	LokkLatch Magnetic Gate Hardware (5 ft. and 6 ft. height fence)
	27731	Standard Stainless Steel Gate Hardware Pebble Black Finish
		2 in. x 4 in. up-rights, caps and screws. Rails and pickets ordered separately.
OPTIONAL/	FXTRA MATERI 70292	AL Aluminum Reinforcement Channel x 92 in. or 2 in. x 4 in. (optional)
	70092	Steel Reinforcement Channel $x$ 92 in. for 2 in. $x$ 4 in. (required for top rail of WindZone system)
	28456	Baron 2 in. x 4 in. x 95-1/2 in. Routed Top Rail
	28454	T15 2 in. x 4 in. x 95-1/2 in. Routed Bottom Rail with Steel
	28453	T15 2 in. x 4 in. x 95-1/2 in. Routed Mid Rail
	349072	Picket 7/8 in. x 3 in. x 71-5/8 in.
	71414	2 in. EZ Set Post Brackets (pair with hardware - optional)
Note: Attach	Mid Rail with sup	plied hardware.

Note: 2" x 4" = 1-3/4" x 3-1/2"

Λ TOP RAIL

PALLET QUANTITY = 138 2" x 4" x 95-1/2"

Note: Clay color includes steel in top rail.

B MID RAIL

PALLET QUANTITY = 138 2" x 4" x 95-1/2"

C PICKETS

PALLET QUANTITY = 480 15 pieces of 7/8" x 3" x 71-5/8"

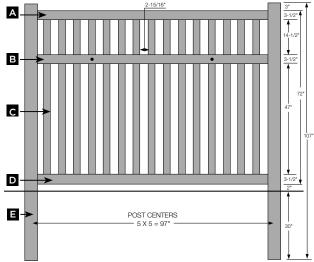
**BOTTOM RAIL**PALLET QUANTITY = 138

2" x 4" x 95-1/2" Includes steel channel.

POST

PALLET QUANTITY = 48 5" x 5" x 107"





#### Contemporary Baron with Select Cedar Texture

#### 4 ft. High / 8 ft. Wide

Select one of the available colors

Almond ■ Arbor Blend ■ Arctic Blend

Brazilian Blend ■ Clay

Frontier Blend ■ Sierra Blend

Timber Blend ■ Weathered Blend

White

For colors, add color letters to item number: Almond (AL), Arbor Blend (AR4), Arctic Blend (AC4), Brazilian Blend (BR4), Clay (C), Frontier Blend (FB4), Sierra Blend (SB4), Timber Blend (TB4), Weathered Blend (WB4).

Note: Mixed color sections must be ordered as components; pricing will be higher than standard sections.

PRODUCT

QUANTITY	NUMBER	DESCRIPTION	
FENCE SECTIONS			
	30404	Select Cedar Baron Fence Section (4 ft. x 8 ft.)	
		A, B, C and section hardware. Post and caps sold separately.	
5 IN. X 5 IN. P	75721	Textured Corner Post 5 in, x 5 in, x 84 in.	
		Textured Line Post 5 in. x 5 in. x 84 in.	
	75722		
	75723	Textured End Post 5 in. x 5 in. x 84 in.	
DOCT CARC	759084	CertaGrain Blank Post 5 in. x 5 in. x 84 in.	
POST CAPS	70444	CertaGrain Flat Top Cap Ext 5 in. x 5 in.	
	70444	Textured New England Cap 5 in. x 5 in.	
GATES (bardy	ware ordered ser	9	
OATES (Hardy	42739	Textured Gate Kit (builds up to 50 in. wide gate)	
	70029	Gate Extension Kit (builds to 72 in. wide gate) gate kit must also be ordered	
	437074	Baron Select Cedar Preassembled Gate 50 in. Wide	
	70095	Aluminum 5 in. x 5 in. x 94 in. Gate Post Stiffener	
	27630	MagnaLatch	
	27635	Drop Pin Kit	
	27742	5 ft. to 6 ft. Height Gate Hardware (self-closing hinges and latch)	
	27745	Deluxe Key Entry Nylon Gate Hardware (5 ft. and 6 ft. height fence)	
	27752	Plus Key Entry Nylon Gate Hardware (5 ft. and 6 ft. height fence)	
	27747	LokkLatch Magnetic Gate Hardware (5 ft. and 6 ft. height fence)	
	27731	Standard Stainless Steel Gate Hardware Pebble Black Finish	
Note: Gate kit		/2 in. x 4 in. up-rights, caps and screws. Rails and pickets ordered separately.	
OPTIONAL/EX	XTRA MATERIAL		
	70292	Aluminum Reinforcement Channel $x$ 92 in. or 2 in. $x$ 4 in. (optional)	
	70092	Steel Reinforcement Channel x 92 in. for 2 in. x 4 in. (required for top rail of WindZone system)	
	906001	Baron Select Cedar 2 in. x 4 in. x 95-1/2 in. RoutedTop Rail	
	906002	T15 Select Cedar 2 in. x 4 in. x 95-1/2 in. Routed Bottom Rail with Steel	
	929048	Select Cedar Picket 7/8 in. x 3 in. x 48 in.	
	71414	2 in. EZ Set Post Brackets (pair with hardware - optional)	

Note: 2" x 4" = 1-3/4" x 3-1/2"

### A TOP RAIL

PALLET QUANTITY = 138

 $2'' \times 4'' \times 95-1/2''$ 

Note: Arbor Blend, Arctic Blend, Brazilian
Blend, Clay, Frontier Blend, Sierra Blend,
Timber Blend and Weathered Blend colors
include steel in top rail.

PICKETS

PALLET QUANTITY = 480 15 pieces of 7/8" x 3" x 48"

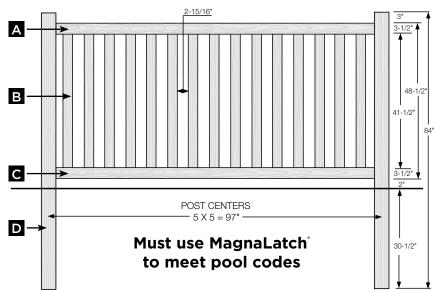
BOTTOM RAIL

PALLET QUANTITY = 138 2" x 4" x 95-1/2" Includes steel channel.

D POST

PALLET QUANTITY = 48 5" x 5" x 84"





#### Contemporary Baron with Select Cedar Texture

### 5 ft. High / 8 ft. Wide

Select one of the available colors

■ Almond ■ Arbor Blend ■ Arctic Blend
■ Brazilian Blend ■ Clay
■ Frontier Blend ■ Sierra Blend
■ Timber Blend ■ Weathered Blend
■ White

For colors, add color letters to item number: Almond (AL), Arbor Blend (AR4), Arctic Blend (AC4), Brazilian Blend (BR4), Clay (C), Frontier Blend (FB4), Sierra Blend (SB4), Timber Blend (TB4), Weathered Blend (WB4).

Note: Mixed color sections must be ordered as components; pricing will be higher than standard sections.

PRODUCT

QUANTITY	NUMBER	DESCRIPTION
FENCE SECTION	ONS	
	30405	Select Cedar Baron Fence Section (5 ft. x 8 ft.)
		A, B, C, D and section hardware. Post and caps sold separately.
5 IN. X 5 IN. P		Textured Corner Post 5 in. x 5 in. x 96 in.
	75701	
	75702	Textured Line Post 5 in. x 5 in. x 96 in.
	75703	Textured End Post 5 in. x 5 in. x 96 in.
DOCT CARC	759096	CertaGrain Blank Post Heavy Wall 5 in. x 5 in. x 96 in.
POST CAPS	70444	Corto Crain Flat Ton Con Fut E in y E in
		CertaGrain Flat Top Cap Ext 5 in. x 5 in.
CATEC (bond)	70459	Textured New England Cap 5 in. x 5 in.
GATES (nardy	vare ordered sep 42740	Textured Gate Kit (builds up to 50 in. wide gate)
	70029	Gate Extension Kit (builds to 72 in. wide gate) gate kit must also be ordered
	437075	Baron Select Cedar Preassembled Gate 50 in. Wide
	70095	Aluminum 5 in. x 5 in. x 94 in. Gate Post Stiffener
	27635	
		Drop Pin Kit
	27742	5 ft. to 6 ft. Height Gate Hardware (self-closing hinges and latch)
	27745	Deluxe Key Entry Nylon Gate Hardware (5 ft. and 6 ft. height fence)
	27752	Plus Key Entry Nylon Gate Hardware (5 ft. and 6 ft. height fence)
	27747	LokkLatch Magnetic Gate Hardware (5 ft. and 6 ft. height fence)
	27731	Standard Stainless Steel Gate Hardware Pebble Black Finish
	s include (2) 2-1/ XTRA MATERIAL	2 in. x 4 in. up-rights, caps and screws. Rails and pickets ordered separately.
OPTIONAL/E	70292	Aluminum Reinforcement Channel x 92 in. or 2 in. x 4 in. (optional)
	70092	Steel Reinforcement Channel x 92 in. for 2 in. x 4 in. (required for top rail of WindZone
	70092	system)
	906001	Baron Select Cedar 2 in. x 4 in. x 95-1/2 in. RoutedTop Rail
	906002	T15 Select Cedar 2 in. x 4 in. x 95-1/2 in. Routed Bottom Rail with Steel
	906003	T15 Select Cedar 2 in. x 4 in. x 95-1/2 in. Routed Mid Rail
	929060	Select Cedar Picket 7/8 in. x 3 in. x 59-5/8 in.
	71414	2 in. EZ Set Post Brackets (pair with hardware - optional)
Note: Attach I	Mid Rail with sup	pplied hardware.

## A TOP RAIL

PALLET QUANTITY = 138 2" x 4" x 95-1/2"

Note: Arbor Blend, Arctic Blend, Brazilian Blend, Clay, Frontier Blend, Sierra Blend, Timber Blend and Weathered Blend colors include steel in top rail.

B MID RAIL

PALLET QUANTITY = 138 2" x 4" x 95-1/2"

C PICKETS

PALLET QUANTITY = 480 15 pieces of 7/8" x 3" x 59-5/8"

**D** BOTTOM RAIL

PALLET QUANTITY = 138 2" x 4" x 95-1/2"

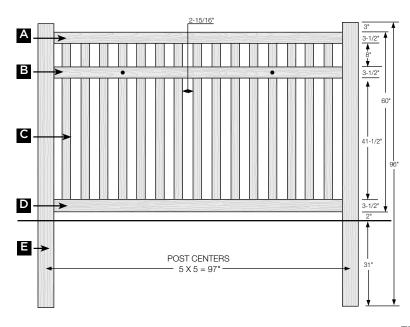
Includes steel channel.

**E POST** PALLET QUANTITY = 48 5" x 5" x 96"

Racks up to 5 degrees



Note: 2" x 4" = 1-3/4" x 3-1/2"



#### Contemporary Baron with Select Cedar Texture

#### 6 ft. High / 8 ft. Wide

Select one of the available colors

■ Almond ■ Arbor Blend ■ Arctic Blend
■ Brazilian Blend ■ Clay
■ Frontier Blend ■ Sierra Blend
■ Timber Blend ■ Weathered Blend
■ White

For colors, add color letters to item number: Almond (AL), Arbor Blend (AR4), Arctic Blend (AC4), Brazilian Blend (BR4), Clay (C), Frontier Blend (FB4), Sierra Blend (SB4), Timber Blend (TB4), Weathered Blend (WB4).

Note: Mixed color sections must be ordered as components; pricing will be higher than standard sections.

PRODUCT

QUANTITY	NUMBER	DESCRIPTION
FENCE SECTI	ONS	
	30406	Select Cedar Baron Fence Section (6 ft. x 8 ft.)
		A, B, C, D and section hardware. Post and caps sold separately.
5 IN. X 5 IN. P		Textured Corner Post 5 in. x 5 in. x 107 in.
	75711	
	75712	Textured Line Post 5 in. x 5 in. x 107 in.
	75713	Textured End Post 5 in. x 5 in. x 107 in.
DOCT CARC	759108	CertaGrain Blank Post Heavy Wall 5 in. x 5 in. x 107 in.
POST CAPS	70444	CertaGrain Flat Top Cap Ext 5 in. x 5 in.
	70444	Textured New England Cap 5 in. x 5 in.
GATES (bardy	ware ordered ser	· · · · · · · · · · · · · · · · · · ·
OATES (Hard)	42741	Textured Gate Kit (builds up to 50 in. wide gate)
	70029	Gate Extension Kit (builds to 72 in. wide gate) gate kit must also be ordered
	437076	Baron Select Cedar Preassembled Gate 50 in. Wide
	70106	Aluminum 5 in. x 5 in. x 106 in. Gate Post Stiffener
	27635	Drop Pin Kit
	27742	5 ft. to 6 ft. Height Gate Hardware (self-closing hinges and latch)
	27745	Deluxe Key Entry Nylon Gate Hardware (5 ft. and 6 ft. height fence)
	27752	Plus Key Entry Nylon Gate Hardware (5 ft. and 6 ft. height fence)
	27747	LokkLatch Magnetic Gate Hardware (5 ft. and 6 ft. height fence)
	27731	Standard Stainless Steel Gate Hardware Pebble Black Finish
Note: Gate kit		/2 in. x 4 in. up-rights, caps and screws. Rails and pickets ordered separately.
	XTRA MATERIAL	
	70292	Aluminum Reinforcement Channel x 92 in. or 2 in. x 4 in. (optional)
	70092	Steel Reinforcement Channel x 92 in. for 2 in. x 4 in. (required for top rail of WindZone system)
	906001	Baron Select Cedar 2 in. x 4 in. x 95-1/2 in. RoutedTop Rail
	906002	T15 Select Cedar 2 in. x 4 in. x 95-1/2 in. Routed Bottom Rail with Steel
	906003	T15 Select Cedar 2 in. x 4 in. x 95-1/2 in. Routed Mid Rail
	929072	Select Cedar Picket 7/8 in. x 3 in. x 71-5/8 in.
	71414	2 in. EZ Set Post Brackets (pair with hardware - optional)
Note: Attach	Mid Rail with sup	oplied hardware.

## A TOP RAIL

PALLET QUANTITY = 138

2" x 4" x 95-1/2"

Note: Arbor Blend, Arctic Blend, Brazilian Blend, Clay, Frontier Blend, Sierra Blend, Timber Blend and Weathered Blend colors include steel in top rail.

B MID RAIL

PALLET QUANTITY = 138 2" x 4" x 95-1/2"

PICKETS

PALLET QUANTITY = 480 15 pieces of 7/8" x 3" x 71-5/8"

D BOTTOM RAIL

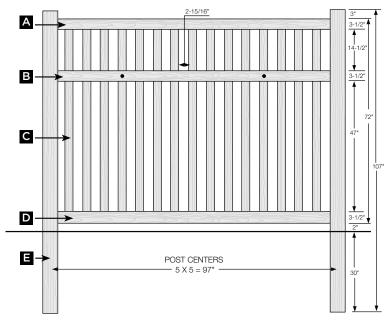
PALLET QUANTITY = 138 2" x 4" x 95-1/2" Includes steel channel.

**POST** PALLET QUANTITY = 48 5" x 5" x 107"

Racks up to 5 degrees



Note: 2" x 4" = 1-3/4" x 3-1/2"



Note: Mixed color sections must be ordered as components; pricing will be higher than standard sections	
PRODUCT	

QUANTITY	NUMBER	DESCRIPTION
FENCE SECT		
	202748	Countess Fence Section (4 ft. x 8 ft.)
		A, B, C and section hardware. Post and caps sold separately.
4 IN. X 4 IN		
	64471	Corner Post 4 in. x 4 in. x 84 in.
	64472	Line Post 4 in. x 4 in. x 84 in.
	64473	End Post 4 in. x 4 in. x 84 in.
	649084	Blank Post 4 in. x 4 in. x 84 in.
POST CAPS	70409	Cathia Can Evt 4 in y 4 in
		Gothic Cap Ext 4 in. x 4 in.
	70411	Flat Cap Int 4 in. x 4 in.
	70492	Ball Cap 4 in. x 4 in.
	70414	Flat Cap Ext 4 in. x 4 in.
CATEC (bar	70426 dware ordered	New England Cap 4 in. x 4 in.
GATES (Har	42716	Gate Kit (builds up to 50 in. wide gate)
	70029	Gate Extension Kit (builds to 72 in. wide gate) gate kit must also be ordered
	437033	Countess Pressembled Gate 50 in. Wide
	70082	Aluminum 4 in. x 4 in. x 82 in. Gate Post Stiffener
	27630	MagnaLatch
	27635	Drop Pin Kit
	27741	3 ft. to 4 ft. Height Gate Hardware (self-closing hinges and latch)
	27744	Deluxe Key Entry Nylon Gate Hardware (3 ft. and 4 ft. height fence)
	27751	Plus Key Entry Nylon Gate Hardware (3 ft. and 4 ft. height fence)
	27731	Standard Stainless Steel Gate Hardware Pebble Black Finish
		/2 in. x 4 in. up-rights, caps and screws. Rails and pickets ordered separately.
OPTIONAL/	EXTRA MATER	
	70292	Aluminum Reinforcement Channel x 92 in. or 2 in. x 4 in. (optional)
	70092	Steel Reinforcement Channel x 92 in. for 2 in. x 4 in. (required for top rail of WindZone system)
	282618	Countess 2 in. x 4 in. x 95-1/2 in. Routed Top Rail
	282638	Countess 2 in. x 4 in. x 95-1/2 in. Routed Bottom Rail with Steel
	349048	Picket 7/8 in. x 3 in. x 48 in.
	319048	Picket 7/8 in. x 1-1/2 in. x 48 in.
	71413	1-5/8 in. EZ Set Post Brackets (pair with hardware - optional)

Note: 2" x 4" = 1-3/4" x 3-1/2"

**TOP RAIL** PALLET QUANTITY = 138 2" x 4" x 95-1/2"

B PICKETS

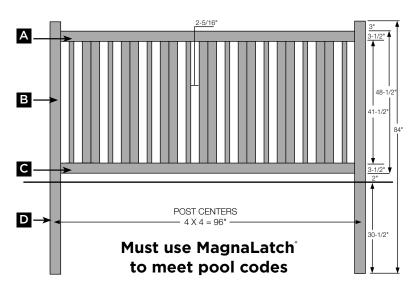
14 pieces of 7/8" x 3" x 48" PALLET QUANTITY = 480 8 pieces of 7/8" x 1-1/2" x 48" PALLET QUANTITY = 1000

C BOTTOM RAIL

PALLET QUANTITY = 138 2" x 4" x 95-1/2" Includes steel channel.

**D POST** PALLET QUANTITY = 60 4" x 4" x 84"





r or r innerial, and (r iz) to real real real real real real real real
Note: Mixed color sections must be ordered as components; pricing will be higher than standard sections.
PRODUCT

QUANTITY	NUMBER	DESCRIPTION
FENCE SEC		
	202758	Countess Fence Section (5 ft. x 8 ft.)
		A, B, C, D and section hardware. Post and caps sold separately.
5 IN. X 5 IN		
	52111	Corner Post 5 in. x 5 in. x 96 in.
	52112	Line Post 5 in. x 5 in. x 96 in.
	52113	End Post 5 in. x 5 in. x 96 in.
	539096	Blank Post 5 in. x 5 in. x 96 in.
POST CAPS		D. H.O
	70493	Ball Cap 5 in. x 5 in.
	70416	Gothic Cap Ext 5 in. x 5 in.
	70417	Flat Cap Int 5 in. x 5 in.
	70418	Flat Cap Ext 5 in. x 5 in.
===	70427	New England Cap Ext 5 in. x 5 in.
GATES (har	dware ordered	
	42717	Gate Kit (builds up to 50 in. wide gate)
	70029	Gate Extension Kit (builds to 72 in. wide gate) gate kit must also be ordered
	437039	Countess Preassembled Gate 50 in. Wide
	70095	Aluminum 5 in. x 5 in. x 94 in. Gate Post Stiffener
	27635	Drop Pin Kit
	27742	5 ft. to 6 ft. Height Gate Hardware (self-closing hinges and latch)
	27745	Deluxe Key Entry Nylon Gate Hardware (5 ft. and 6 ft. height fence)
	27752	Plus Key Entry Nylon Gate Hardware (5 ft. and 6 ft. height fence)
	27747	LokkLatch Magnetic Gate Hardware (5 ft. and 6 ft. height fence)
	27731	Standard Stainless Steel Gate Hardware Pebble Black Finish
		/2 in. x 4 in. up-rights, caps and screws. Rails and pickets ordered separately.
OPTIONAL/	EXTRA MATER 70292	Aluminum Reinforcement Channel x 92 in. or 2 in. x 4 in. (optional)
	70092	Steel Reinforcement Channel x 92 in. for 2 in. x 4 in. (required for top rail of WindZone
	70092	system)
	282618	Countess 2 in. x 4 in. x 95-1/2 in. Routed Top Rail
	282718	Countess 2 in. x 4 in. x 95-1/2 in. Routed Mid Rail
	282638	Countess 2 in. x 4 in. x 95-1/2 in. Routed Bottom Rail with Steel
	349060	Picket 7/8 in. x 3 in. x 59-5/8 in.
	319060	Picket 7/8 in. x 1-1/2 in. x 59-5/8 in.
	71414	2 in. EZ Set Post Brackets (pair with hardware - optional)
Note: Attach	Mid Rail with sup	oplied hardware.

Note: 2" x 4" = 1-3/4" x 3-1/2"

**A TOP RAIL** PALLET QUANTITY = 138 2" × 4" × 95-1/2"

**B** MID RAIL PALLET QUANTITY = 138 2" x 4" x 95-1/2"

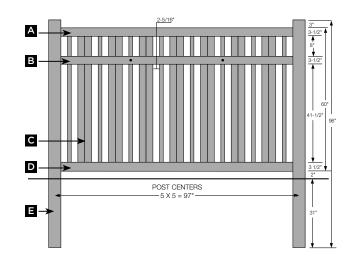
C PICKETS

14 pieces of 7/8" x 3" x 59-5/8" PALLET QUANTITY = 480 8 pieces of 7/8" x 1-1/2" x 59-5/8" PALLET QUANTITY = 1000

PALLET QUANTITY = 138
2" × 4" × 95-1/2"
Includes steel channel.

**POST** PALLET QUANTITY = 48 5" x 5" x 96"





Note: Mixed color sections must be ordered as components; pricing wi	
PRODUCT	

QUANTITY	NUMBER	DESCRIPTION
FENCE SEC		
	202768	Countess Fence Section (6 ft. x 8 ft.)
		A, B, C, D and section hardware. Post and caps sold separately.
5 IN. X 5 IN.	67491	Corner Post 5 in. x 5 in. x 107 in.
		Line Post 5 in. x 5 in. x 107 in.
	67492	
	67493	End Post 5 in. x 5 in. x 107 in.
POST CAPS	679108	Blank Post Heavy Wall 5 in. x 5 in. x 107 in.
PUST CAPS	70493	Ball Cap 5 in. x 5 in.
	70416	Gothic Cap Ext 5 in. x 5 in.
	70418	Flat Cap Ext 5 in. x 5 in.
	70410	New England Cap Ext 5 in. x 5 in.
GATES (hard	dware ordered	
071120 (11011	42718	Gate Kit (builds up to 50 in. wide gate)
	70029	Gate Extension Kit (builds to 72 in. wide gate) gate kit must also be ordered
	437045	Countess Preassembled Gate 50 in. Wide
	70106	Aluminum 5 in. x 5 in. x 106 in. Gate Post Stiffener
	27635	Drop Pin Kit
	27742	5 ft. to 6 ft. Height Gate Hardware (self-closing hinges and latch)
	27745	Deluxe Key Entry Nylon Gate Hardware (5 ft. and 6 ft. height fence)
	27752	Plus Key Entry Nylon Gate Hardware (5 ft. and 6 ft. height fence)
	27747	LokkLatch Magnetic Gate Hardware (5 ft. and 6 ft. height fence)
	27731	Standard Stainless Steel Gate Hardware Pebble Black Finish
Note: Gate kit	s include (2) 2-1/	<sup>2</sup> in. x 4 in. up-rights, caps and screws. Rails and pickets ordered separately.
OPTIONAL/I	EXTRA MATER	
	70292	Aluminum Reinforcement Channel x 92 in. or 2 in. x 4 in. (optional)
	70092	Steel Reinforcement Channel x 92 in. for 2 in. x 4 in. (required for top rail of WindZone system)
	282618	Countess 2 in. x 4 in. x 95-1/2 in. Routed Top Rail
	282718	Countess 2 in. x 4 in. x 95-1/2 in. Routed Mid Rail
	282638	Countess 2 in. x 4 in. x 95-1/2 in. Routed Bottom Rail with Steel
	349072	Picket 7/8 in. x 3 in. x 71-5/8 in.
	319072	Picket 7/8 in. x 1-1/2 in. x 71-5/8 in.
	71414	2 in. EZ Set Post Brackets (pair with hardware - optional)
Note: Attach	Mid Rail with sup	pplied hardware.

Note: 2" x 4" = 1-3/4" x 3-1/2"

**TOP RAIL** PALLET QUANTITY = 138 2" x 4" x 95-1/2"

**MID RAIL** PALLET QUANTITY = 138 2" x 4" x 95-1/2"

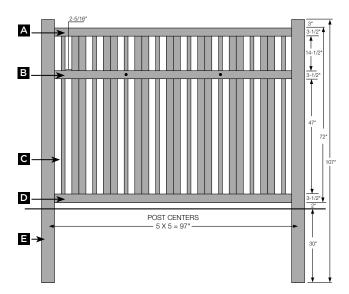
C PICKETS

14 pieces of 7/8" x 3" x 71-5/8" PALLET QUANTITY = 480 8 pieces of 7/8" x 1-1/2" x 71-5/8" PALLET QUANTITY = 1000

**D BOTTOM RAIL**PALLET QUANTITY = 138
2" × 4" × 95-1/2"
Includes steel channel.

**POST** PALLET QUANTITY = 48 5" x 5" x 107"





For Almond, add (AL) to item number. Note: Mixed color sections must be ordered as components; pricing will be higher than standard sections.

	PRODUCT	r color sections must be ordered as components, pricing will be nigher than standard sections.
QUANTITY	NUMBER	DESCRIPTION
FENCE SEC		
	205748	Princeton Fence Section (4 ft. x 8 ft.)
		A, B, C and section hardware. Post and caps sold separately.
4 IN. X 4 IN		
	64471	Corner Post 4 in. x 4 in. x 84 in.
	64472	Line Post 4 in. x 4 in. x 84 in.
	64473	End Post 4 in. x 4 in. x 84 in.
	649084	Blank Post 4 in. x 4 in. x 84 in.
POST CAPS		
	70409	Gothic Cap Ext 4 in. x 4 in.
	70411	Flat Cap Int 4 in. x 4 in.
	70492	Ball Cap 4 in. x 4 in.
	70414	Flat Cap Ext 4 in. x 4 in.
	70426	New England Cap 4 in. x 4 in.
GATES (har	dware ordered	
	42716	Gate Kit (builds up to 50 in. wide gate)
	70029	Gate Extension Kit (builds to 72 in. wide gate) gate kit must also be ordered
	437035	Princeton Preassembled Gate 50 in. Wide
	70082	Aluminum 4 in. x 4 in. x 82 in. Gate Post Stiffener
	27630	MagnaLatch
	27635	Drop Pin Kit
	27741	3 ft. to 4 ft. Height Gate Hardware (self-closing hinges and latch)
	27744	Deluxe Key Entry Nylon Gate Hardware (3 ft. and 4 ft. height fence)
	27751	Plus Key Entry Nylon Gate Hardware (3 ft. and 4 ft. height fence)
	27731	Standard Stainless Steel Gate Hardware Pebble Black Finish
Note: Gate kit	ts include (2) 2-1,	/2 in. x 4 in. up-rights, caps and screws. Rails and pickets ordered separately.
OPTIONAL/	EXTRA MATER	
	70292	Aluminum Reinforcement Channel x 92 in. or 2 in. x 4 in. (optional)
	70092	Steel Reinforcement Channel x 92 in. for 2 in. x 4 in. (required for top rail of WindZone system)
	285618	Princeton 2 in. x 4 in. x 95-1/2 in. Routed Top Rail
	285638	Princeton 2 in. x 4 in. x 95-1/2 in. Routed Bottom Rail with Steel

1-5/8 in. EZ Set Post Brackets (pair with hardware - optional)

Note: 2" x 4" = 1-3/4" x 3-1/2"

**A TOP RAIL** PALLET QUANTITY = 138 2" x 4" x 95-1/2"

319048 71413

**PICKETS** PALLET QUANTITY = 1000 28 pieces of 7/8" x 1-1/2" x 48"

BOTTOM RAIL
PALLET QUANTITY = 138

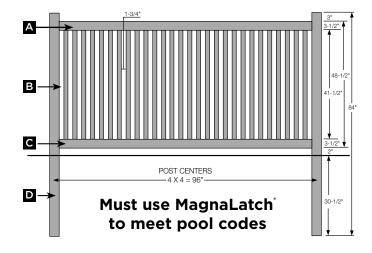
2" x 4" x 95-1/2" Includes steel channel.

**D POST** PALLET QUANTITY = 60 4" x 4" x 84"

Racks up to 10 degrees



Picket 7/8 in. x 1-1/2 in. x 48 in.



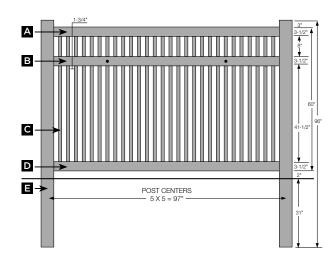
Note: Mixed color sections must be ordered as components; pricing	will	be higher than .	standard sect	tions.
PRODUCT				

QUANTITY	NUMBER	DESCRIPTION
FENCE SEC		
	205758	Princeton Fence Section (5 ft. x 8 ft.)
		A, B, C, D and section hardware. Post and caps sold separately.
5 IN. X 5 IN		
	52111	Corner Post 5 in. x 5 in. x 96 in.
	52112	Line Post 5 in. x 5 in. x 96 in.
	52113	End Post 5 in. x 5 in. x 96 in.
	539096	Blank Post 5 in. x 5 in. x 96 in.
POST CAPS		Dall Con F in y F in
	70493	Ball Cap 5 in. x 5 in.
	70416	Gothic Cap Ext 5 in. x 5 in.
	70417	Flat Cap Int 5 in. x 5 in.
	70418	Flat Cap Ext 5 in. x 5 in.
CATECAL	70427	New England Cap Ext 5 in. x 5 in.
GATES (nar	dware ordered	
	70029	Gate Kit (builds up to 50 in. wide gate)
		Gate Extension Kit (builds to 72 in. wide gate) gate kit must also be ordered  Princeton Preassembled Gate 50 in. Wide
	437041 70095	Aluminum 5 in, x 5 in, x 94 in, Gate Post Stiffener
	27635	Drop Pin Kit
	27742	5 ft. to 6 ft. Height Gate Hardware (self-closing hinges and latch)
	27745	Deluxe Key Entry Nylon Gate Hardware (5 ft. and 6 ft. height fence)
	27752	Plus Key Entry Nylon Gate Hardware (5 ft. and 6 ft. height fence)
	27747	LokkLatch Magnetic Gate Hardware (5 ft. and 6 ft. height fence)
	27731	Standard Stainless Steel Gate Hardware Pebble Black Finish
	ts include (2) 2-1, EXTRA MATER	/2 in. x 4 in. up-rights, caps and screws. Rails and pickets ordered separately.
01 11011/1L/	70292	Aluminum Reinforcement Channel x 92 in. or 2 in. x 4 in. (optional)
	70092	Steel Reinforcement Channel x 92 in. for 2 in. x 4 in. (required for top rail of WindZone
		system)
	285618	Princeton 2 in. x 4 in. x 95-1/2 in. Routed Top Rail
	285638	Princeton 2 in. x 4 in. x 95-1/2 in. Routed Bottom Rail with Steel
	285718	Princeton 2 in. x 4 in. x 95-1/2 in. Routed Mid Rail
	319060	Picket 7/8 in. x 1-1/2 in. x 59-5/8 in.
	71414	2 in. EZ Set Post Brackets (pair with hardware - optional)
Note: Attach	Mid Rail with sup	· · · · · · · · · · · · · · · · · · ·

Note: 2" x 4" = 1-3/4" x 3-1/2"

- **A TOP RAIL** PALLET QUANTITY = 138 2" × 4" × 95-1/2"
- **MID RAIL** PALLET QUANTITY = 138 2" x 4" x 95-1/2"
- PICKETS PALLET QUANTITY = 1000 28 pieces of 7/8" x 1-1/2" x 59-5/8"
- PALLET QUANTITY = 138
  2" x 4" x 95-1/2"
  Includes steel channel.
- POST PALLET QUANTITY = 48 5" x 5" x 96"





For Almond, add (AL) to item number. Note: Mixed color sections must be ordered as components; pricing will be higher than standard sections.

**PRODUCT** QUANTITY **DESCRIPTION** NUMBER FENCE SECTIONS 205768 Princeton Fence Section (6 ft. x 8 ft.) Note: Fence section includes A, B, C, D and section hardware. Post and caps sold separately. 5 IN. X 5 IN. POSTS Corner Post 5 in. x 5 in. x 107 in. 67491 Line Post 5 in. x 5 in. x 107 in. 67492 End Post 5 in. x 5 in. x 107 in. 67493 679108 Blank Post Heavy Wall 5 in. x 5 in. x 107 in. POST CAPS 70493 Ball Cap 5 in. x 5 in. 70416 Gothic Cap Ext 5 in. x 5 in. 70418 Flat Cap Ext 5 in. x 5 in. 70427 New England Cap Ext 5 in. x 5 in. GATES (hardware ordered separately) 42718 Gate Kit (builds up to 50 in. wide gate) Gate Extension Kit (builds to 72 in. wide gate) gate kit must also be ordered 70029 437047 Princeton Preassembled Gate 50 in. Wide 70106 Aluminum 5 in. x 5 in. x 106 in. Gate Post Stiffener 27635 Drop Pin Kit 27742 5 ft. to 6 ft. Height Gate Hardware (self-closing hinges and latch) 27745 Deluxe Key Entry Nylon Gate Hardware (5 ft. and 6 ft. height fence) Plus Key Entry Nylon Gate Hardware (5 ft. and 6 ft. height fence) 27752 27747 LokkLatch Magnetic Gate Hardware (5 ft. and 6 ft. height fence) Standard Stainless Steel Gate Hardware Pebble Black Finish 27731 Note: Gate kits include (2) 2-1/2 in. x 4 in. up-rights, caps and screws. Rails and pickets ordered separately. OPTIONAL/EXTRA MATERIAL 70292 Aluminum Reinforcement Channel x 92 in, or 2 in, x 4 in, (optional) 70092 Steel Reinforcement Channel x 92 in. for 2 in. x 4 in. (required for top rail of WindZone 285618 Princeton 2 in. x 4 in. x 95-1/2 in. Routed Top Rail Princeton 2 in. x 4 in. x 95-1/2 in. Routed Bottom Rail with Steel 285638 Princeton 2 in. x 4 in. x 95-1/2 in. Routed Mid Rail 285718

2 in. EZ Set Post Brackets (pair with hardware - optional)

Note: 2" x 4" = 1-3/4" x 3-1/2"

**A TOP RAIL** PALLET QUANTITY = 138 2" x 4" x 95-1/2"

319072

Note: Attach Mid Rail with supplied hardware.

71414

**MID RAIL** PALLET QUANTITY = 138 2" x 4" x 95-1/2"

PICKETS PALLET QUANTITY = 1000 28 pieces of 7/8" x 1-1/2" x 71-5/8"

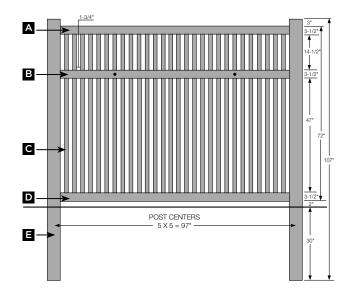
PALLET QUANTITY = 138
2" x 4" x 95-1/2"
Includes steel channel.

POST PALLET QUANTITY = 48 5" x 5" x 107"

Racks up to 5 degrees



Picket 7/8 in. x 1-1/2 in. x 71-5/8 in.

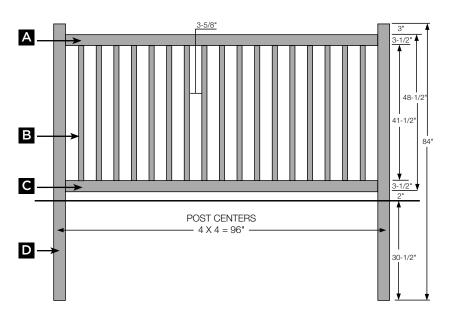


Note: Mixed color sections must be ordered as components; pricing will be higher than standard sections.	
PRODUCT	

QUANTITY	NUMBER	DESCRIPTION
FENCE SEC	TIONS	
	207948	Victorian Fence Section (4 ft. x 8 ft.)
		A, B, C and section hardware. Post and caps sold separately.
4 IN. X 4 IN		Courses Book 4 in 11 4 in 11 04 in
	64471	Corner Post 4 in. x 4 in. x 84 in.
	64472	Line Post 4 in. x 4 in. x 84 in.
	64473	End Post 4 in. x 4 in. x 84 in.
	649084	Blank Post 4 in. x 4 in. x 84 in.
POST CAPS		Calle's Control Attack Attack
	70409	Gothic Cap Ext 4 in. x 4 in.
	70411	Flat Cap Int 4 in. x 4 in.
	70492	Ball Cap 4 in. x 4 in.
	70414	Flat Cap Ext 4 in. x 4 in.
- · <del> · ·</del>	70426	New England Cap 4 in. x 4 in.
GATES (har	dware ordered	
	42716	Gate Kit (builds up to 50 in. wide gate)
	70029	Gate Extension Kit (builds to 72 in. wide gate) gate kit must also be ordered
	437036	Preassembled Gate 50 in. Wide
	70082	Aluminum 4 in. x 4 in. x 82 in. Gate Post Stiffener
	27635	Drop Pin Kit
	27741	3 ft. to 4 ft. Height Gate Hardware (self-closing hinges and latch)
	27744	Deluxe Key Entry Nylon Gate Hardware (3 ft. and 4 ft. height fence)
	27751	Plus Key Entry Nylon Gate Hardware (3 ft. and 4 ft. height fence)
	27731	Standard Stainless Steel Gate Hardware Pebble Black Finish
		2 in. x 4 in. up-rights, caps and screws. Rails and pickets ordered separately.
OPTIONAL/I	EXTRA MATER	
	70292	Aluminum Reinforcement Channel x 92 in. or 2 in. x 4 in. (optional)
	70092	Steel Reinforcement Channel $x$ 92 in. for 2 in. $x$ 4 in. (required for top rail of WindZone system)
	287818	Victorian 2 in. x 4 in. x 95-1/2 in. Routed Top Rail
	287838	Victorian 2 in. x 4 in. x 95-1/2 in. Routed Bottom Rail with Steel
	319048	Picket 7/8 in. x 1-1/2 in. x 48 in.
<del></del>	71413	1-5/8 in. EZ Set Post Brackets (pair with hardware - optional)

Note: 2" x 4" = 1-3/4" x 3-1/2"

- **A TOP RAIL** PALLET QUANTITY = 138 2" × 4" × 95-1/2"
- **PICKETS** PALLET QUANTITY = 1000 17 pieces of 7/8" x 1-1/2" x 48"
- BOTTOM RAIL
  PALLET QUANTITY = 138
  2" x 4" x 95-1/2"
  Includes steel channel
- **POST** PALLET QUANTITY = 60 4" x 4" x 84"

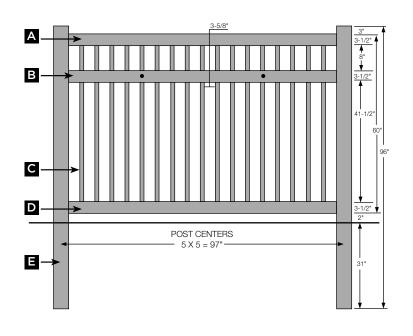


To Timona, add (TE) to item nameer
Note: Mixed color sections must be ordered as components; pricing will be higher than standard sections
PRODUCT

QUANTITY	NUMBER	DESCRIPTION			
FENCE SECTIONS					
	207958	Victorian Fence Section (5 ft. x 8 ft.)			
Note: Fence section includes A, B, C, D and section hardware. Post and caps sold separately.					
5 IN. X 5 IN					
	52111	Corner Post 5 in. x 5 in. x 96 in.			
	52112	Line Post 5 in. x 5 in. x 96 in.			
	52113	End Post 5 in. x 5 in. x 96 in.			
	539096	Blank Post 5 in. x 5 in. x 96 in.			
POST CAPS					
	70493	Ball Cap 5 in. x 5 in.			
	70416	Gothic Cap Ext 5 in. x 5 in.			
	70417	Flat Cap Int 5 in. x 5 in.			
	70418	Flat Cap Ext 5 in. x 5 in.			
	70427	New England Cap Ext 5 in. x 5 in.			
GATES (har	dware ordered				
	42717	Gate Kit (builds up to 50 in. wide gate)			
	70029	Gate Extension Kit (builds to 72 in. wide gate) gate kit must also be ordered			
	437042	Preassembled Gate 50 in. Wide			
	70095	Aluminum 5 in. x 5 in. x 94 in. Gate Post Stiffener			
	27635	Drop Pin Kit			
	27742	5 ft. to 6 ft. Height Gate Hardware (self-closing hinges and latch)			
	27745	Deluxe Key Entry Nylon Gate Hardware (5 ft. and 6 ft. height fence)			
	27752	Plus Key Entry Nylon Gate Hardware (5 ft. and 6 ft. height fence)			
	27747	LokkLatch Magnetic Gate Hardware (5 ft. and 6 ft. height fence)			
	27731	Standard Stainless Steel Gate Hardware Pebble Black Finish			
		/2 in. x 4 in. up-rights, caps and screws. Rails and pickets ordered separately.			
OPTIONAL/	EXTRA MATER				
	70292	Aluminum Reinforcement Channel x 92 in. or 2 in. x 4 in. (optional)			
	70092	Steel Reinforcement Channel $x$ 92 in. for 2 in. $x$ 4 in. (required for top rail of WindZone system)			
	287818	Victorian 2 in. x 4 in. x 95-1/2 in. Routed Top Rail			
	287838	Victorian 2 in. x 4 in. x 95-1/2 in. Routed Bottom Rail with Steel			
	287918	Victorian 2 in. x 4 in. x 95-1/2 in. Routed Mid Rail			
	319060	Picket 7/8 in. x 1-1/2 in. x 59-5/8 in.			
	71414	2 in. EZ Set Post Brackets (pair with hardware - optional)			
Note: Attach	Mid Rail with sup	oplied hardware.			

Note: 2" x 4" = 1-3/4" x 3-1/2"

- **TOP RAIL** PALLET QUANTITY = 138 2" x 4" x 95-1/2"
- **B** MID RAIL PALLET QUANTITY = 138 2" x 4" x 95-1/2"
- PICKETS PALLET QUANTITY = 1000 17 pieces of 7/8" x 1-1/2" x 59-5/8"
- **D BOTTOM RAIL**PALLET QUANTITY = 138
  2" × 4" × 95-1/2"
  Includes steel channel.
- **POST** PALLET QUANTITY = 48 5" x 5" x 96"

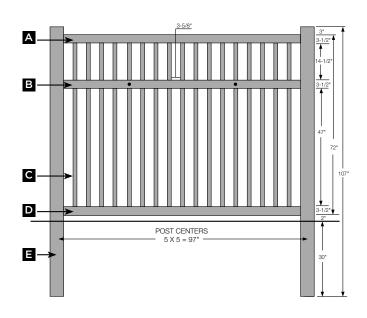


Note: Mixed color sections must be ordered as components; pricing will be higher than standard sections.
PRODUCT

QUANTITY	NUMBER	DESCRIPTION
FENCE SEC		
	207968	Victorian Fence Section (6 ft. x 8 ft.)
		A, B, C, D and section hardware. Post and caps sold separately.
5 IN. X 5 IN		C D   E'
	67491	Corner Post 5 in. x 5 in. x 107 in.
	67492	Line Post 5 in. x 5 in. x 107 in.
	67493	End Post 5 in. x 5 in. x 107 in.
POST CAPS	679108	Blank Post Heavy Wall 5 in. x 5 in. x 107 in.
PUST CAPS	70493	Ball Cap 5 in. x 5 in.
	70433	Gothic Cap Ext 5 in. x 5 in.
	70418	Flat Cap Ext 5 in. x 5 in.
	70418	New England Cap Ext 5 in. x 5 in.
GATES (har	dware ordered	9 1
O/(TES (Har	42718	Gate Kit (builds up to 50 in. wide gate)
	70029	Gate Extension Kit (builds to 72 in. wide gate) gate kit must also be ordered
	437048	Preassembled Gate 50 in. Wide
	70106	Aluminum 5 in, x 5 in, x 106 in, Gate Post Stiffener
	27635	Drop Pin Kit
	27742	5 ft. to 6 ft. Height Gate Hardware (self-closing hinges and latch)
	27745	Deluxe Key Entry Nylon Gate Hardware (5 ft. and 6 ft. height fence)
	27752	Plus Key Entry Nylon Gate Hardware (5 ft. and 6 ft. height fence)
	27747	LokkLatch Magnetic Gate Hardware (5 ft. and 6 ft. height fence)
	27731	Standard Stainless Steel Gate Hardware Pebble Black Finish
Note: Gate kit	ts include (2) 2-1/	'2 in. x 4 in. up-rights, caps and screws. Rails and pickets ordered separately.
OPTIONAL/	EXTRA MATER	
	70292	Aluminum Reinforcement Channel x 92 in. or 2 in. x 4 in. (optional)
	70092	Steel Reinforcement Channel x 92 in. for 2 in. x 4 in. (required for top rail of WindZone system)
	287818	Victorian 2 in. x 4 in. x 95-1/2 in. Routed Top Rail
	287838	Victorian 2 in. x 4 in. x 95-1/2 in. Routed Bottom Rail with Steel
	287918	Victorian 2 in. x 4 in. x 95-1/2 in. Routed Mid Rail
	319072	Picket 7/8 in. x 1-1/2 in. x 71-5/8 in.
	71414	2 in. EZ Set Post Brackets (pair with hardware - optional)
Note: Attach	Mid Rail with sup	

Note: 2" x 4" = 1-3/4" x 3-1/2"

- **TOP RAIL** PALLET QUANTITY = 138 2" x 4" x 95-1/2"
- **B** MID RAIL PALLET QUANTITY = 138 2" × 4" × 95-1/2"
- PICKETS PALLET QUANTITY = 1000 17 pieces of 7/8" x 1-1/2" x 71-5/8"
- **D BOTTOM RAIL**PALLET QUANTITY = 138
  2" × 4" × 95-1/2"
  Includes steel channel.
- **POST** PALLET QUANTITY = 48 5" x 5" x 107"



For Almond, add (AL) to item number. Note: Mixed color sections must be ordered as components; pricing will be higher than standard sections.

PRODUCT

QUANTITY	NUMBER	DESCRIPTION
FENCE SEC		
	22023	Manchester Fence Section (3 ft. x 8 ft.)
Note: Fence S	Section includes .	A, B, C and section hardware. Post and caps sold separately.
5 IN. X 5 IN.		
	54021	Manchester Corner Post 5 in. x 5 in. x 72 in.
	54022	Manchester Line Post 5 in. x 5 in. x 72 in.
	54023	Manchester End Post 5 in. x 5 in. x 72 in.
	539072	Blank Post 5 in. x 5 in. x 72 in.
POST CAPS		
	70416	Gothic Cap Ext 5 in. x 5 in.
	70417	Flat Cap Int 5 in. x 5 in.
	70493	Ball Cap 5 in. x 5 in.
	70418	Flat Cap Ext 5 in. x 5 in.
	70427	New England Cap Ext 5 in. x 5 in.
GATES (har	dware ordered	
	42711	Manchester Gate Kit (builds up to 50 in. wide gate)
	437024	Manchester Preassembled Gate 50 in. Wide
	70095	Aluminum 5 in. x 5 in. x 94 in. Gate Post Stiffener
	27635	Drop Pin Kit
	27742	5 ft. to 6 ft. Height Gate Hardware (self-closing hinges and latch)
	27747	LokkLatch Magnetic Gate Hardware (5 ft. and 6 ft. height fence)
	27745	Deluxe Key Entry Nylon Gate Hardware (5 ft. and 6 ft. height fence)
	27752	Plus Key Entry Nylon Gate Hardware (5 ft. and 6 ft. height fence)
	27731	Standard Stainless Steel Gate Hardware Pebble Black Finish
		/2 in. x 4 in. up-rights, caps and screws. Rails and pickets ordered separately.
OPTIONAL/	EXTRA MATER	
	70090	Steel Reinforcement Channel x 92 in. for 2 in. x 6 in. Rail
	60783P	Lock Rings (order 2 per rail) Qty: 24
	286528	2 in. x 6 in. x 94-1/2 in. Routed Bottom Rail with Steel
	290564	2 in. x 3-1/2 in. x 95 in. Routed Mid Rail
	388032	Picket 1-1/2 in. x 1-1/2 in. x 31-3/4 in. with Pointed Cap
	71414	2 in. EZ Set Post Brackets (pair with hardware - optional)



PALLET QUANTITY = 120 2" x 3 1/2" x 95"

PICKETS (with caps attached)
PALLET QUANTITY = 300
29 pieces of 1-1/2" x 1-1/2" x 31-3/4"

#### PICKET CAPS

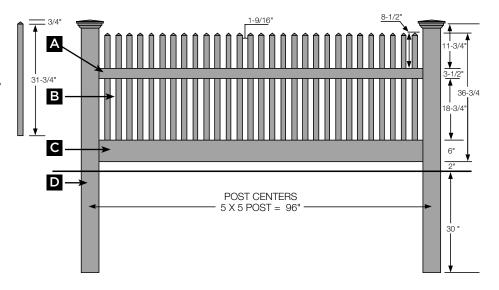
 $1-1/2" \times 1-1/2" \times 3/4"$ Pointed picket caps.

BOTTOM RAIL
PALLET QUANTITY = 84

2" x 6" x 94-1/2" Ribbed. Includes steel channel.

D POST

PALLET QUANTITY = 48 5" x 5" x 72"



Note: Mixed color sections must be ordered as components; pricing will be higher than standard sections. PRODUCT

QUANTITY	NUMBER	DESCRIPTION
FENCE SECT	TIONS	
	22024	Manchester Fence Section (4 ft. x 8 ft.)
		A, B, C and section hardware. Post and caps sold separately.
5 IN. X 5 IN.		M
	54041	Manchester Corner Post 5 in. x 5 in. x 84 in.
	54042	Manchester Line Post 5 in. x 5 in. x 84 in.
	54043	Manchester End Post 5 in. x 5 in. x 84 in.
	539084	Blank Post 5 in. x 5 in. x 84 in.
POST CAPS	70.410	Cabbia Can Fish Film v. Film
	70416	Gothic Cap Ext 5 in. x 5 in.
	70417	Flat Cap Int 5 in. x 5 in.
	70493	Ball Cap 5 in. x 5 in.
	70418	Flat Cap Ext 5 in. x 5 in.
	70427	New England Cap Ext 5 in. x 5 in.
GATES (hard	dware ordered	
	42713	Manchester Gate Kit (builds up to 50 in. wide gate)
	437025	Manchester Preassembled Gate 50 in. Wide
	70095	Aluminum 5 in. x 5 in. x 94 in. Gate Post Stiffener
	27635	Drop Pin Kit
	27742	5 ft. to 6 ft. Height Gate Hardware (self-closing hinges and latch)
	27745	Deluxe Key Entry Nylon Gate Hardware (5 ft. and 6 ft. height fence)
	27752	Plus Key Entry Nylon Gate Hardware (5 ft. and 6 ft. height fence)
	27747	LokkLatch Magnetic Gate Hardware (5 ft. and 6 ft. height fence)
	27731	Standard Stainless Steel Gate Hardware Pebble Black Finish
		/2 in. x 4 in. up-rights, caps and screws. Rails and pickets ordered separately.
OPTIONAL/I	EXTRA MATER	
	70090	Steel Reinforcement Channel x 92 in. for 2 in. x 6 in. Rail
	60783P	Lock Rings (order 2 per rail) Qty: 24
	286528	2 in. x 6 in. x 94-1/2 in. Routed Bottom Rail with Steel
	290564	2 in. x 3-1/2 in. x 95 in. Routed Mid Rail
	388044	Picket 1-1/2 in. x 1-1/2 in. x 43-3/4 in. with Pointed Cap
	71414	2 in. EZ Set Post Brackets (pair with hardware - optional)

MID RAIL

PALLET QUANTITY = 120

2" × 3 1/2" × 95"

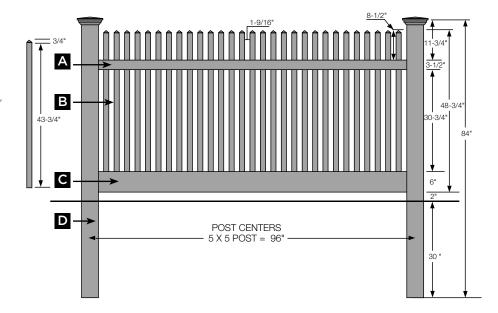
PICKETS (with caps attached)
PALLET QUANTITY = 300
29 pieces of 1-1/2" x 1-1/2" x 43-3/4"

PICKET CAPS

 $1-1/2" \times 1-1/2" \times 3/4"$  Pointed picket caps.

PALLET QUANTITY = 84
2" x 6" x 94-1/2" Ribbed.
Includes steel channel.

POST PALLET QUANTITY = 48 5" x 5" x 84"



	, ,	01 / 111	moria, a	44 (7	L) to item	i iidiiibci.
Note: Mixed color sections must be ordered as components; pricin	ng i	will be	e highe	r than	standard	l sections.
PRODUCT						

QUANTITY	NUMBER	DESCRIPTION
FENCE SEC		DESCRIF HON
. ZIVOL SEC	22033	Manchester Concave Fence Section (3 to 3-1/2 ft. x 8 ft.)
Note: Fence S		A, B, C and section hardware. Post and caps sold separately.
5 IN. X 5 IN.		, ,
	54031	Manchester Corner Post 5 in. x 5 in. x 78 in.
	54032	Manchester Line Post 5 in. x 5 in. x 78 in.
	54033	Manchester End Post 5 in. x 5 in. x 78 in.
	539078	Blank Post 5 in. x 5 in. x 78 in.
POST CAPS		
	70416	Gothic Cap Ext 5 in. x 5 in.
	70417	Flat Cap Int 5 in. x 5 in.
	70493	Ball Cap 5 in. x 5 in.
	70418	Flat Cap Ext 5 in. x 5 in.
	70427	New England Cap Ext 5 in. x 5 in.
GATES (har	dware ordered	• •
	42712	Manchester Gate Kit Scalloped (builds up to 50 in. wide gate)
	70095	Aluminum 5 in. x 5 in. x 94 in. Gate Post Stiffener
	27635	Drop Pin Kit
	27742	5 ft. to 6 ft. Height Gate Hardware (self-closing hinges and latch)
	27745	Deluxe Key Entry Nylon Gate Hardware (5 ft. and 6 ft. height fence)
	27752	Plus Key Entry Nylon Gate Hardware (5 ft. and 6 ft. height fence)
	27747	LokkLatch Magnetic Gate Hardware (5 ft. and 6 ft. height fence)
	27731	Standard Stainless Steel Gate Hardware Pebble Black Finish
		/2 in. x 4 in. up-rights, caps and screws. Rails and pickets ordered separately.
OPTIONAL/	EXTRA MATER	
	388038	Picket 1-1/2 in. x 1-1/2 in. x 37-3/4 in. with Pointed Cap
	388032	Picket 1-1/2 in. x 1-1/2 in. x 31-3/4 in. with Pointed Cap
	60783P	Lock Rings (order 2 per rail) Qty: 24
	70090	Steel Reinforcement Channel x 92 in. for 2 in. x 6 in. Rail
	286528	2 in. x 6 in. x 94-1/2 in. Routed Bottom Rail with Steel
	290564	2 in. x 3-1/2 in. x 95 in. Routed Mid Rail
	71414	2 in. EZ Set Post Brackets (pair with hardware - optional)

# MID RAIL PALLET QUANTITY = 120 2" × 3 1/2" × 95"

B PICKETS (with caps attached)

21 pieces of 1-1/2" x 1-1/2" x 31-3/4" 8 pieces of

1-1/2" × 1-1/2" × 37-3/4"

#### PICKET CAPS

1-1/2" x 1-1/2" x 3/4" Pointed picket caps.

C BOTTOM RAIL

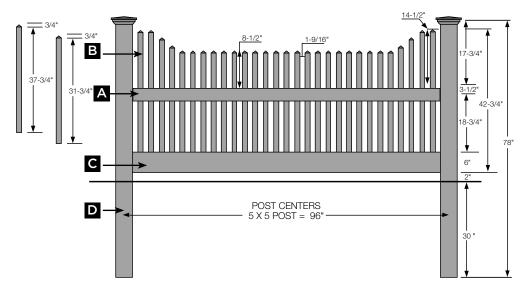
PALLET QUANTITY = 84 2" x 6" x 94-1/2" Ribbed. Includes steel channel.

D POST

PALLET QUANTITY = 48 5" x 5" x 78"

Racks up to 5 degrees

# LAST 4 PICKETS ON EACH END OF SECTION SUPPLIED 37-3/4" WITH CAPS ATTACHED. FIELD CUT TO ACHIEVE DESIRED SCALLOP HOLD IN RAIL WITH BULLET CLIP OR CRIMP.



r or r introttal adda (r	12, 00 100111 1101110011
Note: Mixed color sections must be ordered as components; pricing will be higher that	n standard sections.
PRODUCT	

QUANTITY	NUMBER	DESCRIPTION
FENCE SEC	TIONS	
	22034	Manchester Concave Fence Section (4 to 4-1/2 ft. x 8 ft.)
		A, B, C and section hardware. Post and caps sold separately.
5 IN. X 5 IN.		Marchard Company But Eth. Eth. 2001
	54051	Manchester Corner Post 5 in. x 5 in. x 90 in.
	54052	Manchester Line Post 5 in. x 5 in. x 90 in.
	54053	Manchester End Post 5 in. x 5 in. x 90 in.
DOCT CARC	539090	Blank Post 5 in. x 5 in. x 90 in.
POST CAPS	70416	Gothic Cap Ext 5 in. x 5 in.
	70410	·
	70417	Flat Cap Int 5 in. x 5 in.  Ball Cap 5 in. x 5 in.
		•
	70418	Flat Cap Ext 5 in. x 5 in.
CATEC (bar	70427	New England Cap Ext 5 in. x 5 in.
GATES (Har	dware ordered 42714	Manchester Gate Kit Scalloped (builds up to 50 in. wide gate)
	70095	Aluminum 5 in. x 5 in. x 94 in. Gate Post Stiffener
	27635	Drop Pin Kit
	27742	5 ft. to 6 ft. Height Gate Hardware (self-closing hinges and latch)
	27745	Deluxe Key Entry Nylon Gate Hardware (5 ft. and 6 ft. height fence)
	27752	Plus Key Entry Nylon Gate Hardware (5 ft. and 6 ft. height fence)
	27747	LokkLatch Magnetic Gate Hardware (5 ft. and 6 ft. height fence)
	27747	Standard Stainless Steel Gate Hardware Pebble Black Finish
Note: Gate kit		/2 in. x 4 in. up-rights, caps and screws. Rails and pickets ordered separately.
	EXTRA MATER	
,	388050	Picket 1-1/2 in. x 1-1/2 in. x 49-3/4 in. with Pointed Cap
	388044	Picket 1-1/2 in. x 1-1/2 in. x 43-3/4 in. with Pointed Cap
	60783P	Lock Rings (order 2 per rail) Qty: 24
	70090	Steel Reinforcement Channel x 92 in. for 2 in. x 6 in. Rail
	286528	2 in. x 6 in. x 94-1/2 in. Routed Bottom Rail with Steel
	290564	2 in. x 3-1/2 in. x 95 in. Routed Mid Rail
	71414	2 in. EZ Set Post Brackets (pair with hardware - optional)



PALLET QUANTITY = 120 2" x 3 1/2" x 95"

## B PICKETS

(with caps attached) 21 pickets of 1-1/2" x 1-1/2" x 43-3/4" 8 pickets of 1-1/2" x 1-1/2" x 49-3/4"

#### PICKET CAPS

1-1/2" x 1-1/2" x 3/4" Pointed picket caps

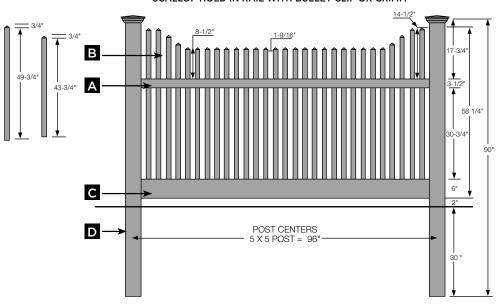
BOTTOM RAIL
PALLET QUANTITY = 84 2" x 6" x 94-1/2" Ribbed. Includes steel channel.

## D POST

PALLET QUANTITY = 48 5" × 5" × 90"

Racks up to 5 degrees

#### LAST 4 PICKETS ON EACH END OF SECTION SUPPLIED 49-3/4" WITH CAPS ATTACHED. FIELD CUT TO ACHIEVE DESIRED SCALLOP HOLD IN RAIL WITH BULLET CLIP OR CRIMP.



## **Traditional** Cape Cod

### 3 ft. High / 6 ft. Wide

	PRODUCT	
QUANTITY	NUMBER	DESCRIPTION
FENCE SECT		
	20323	Cape Cod Fence Section (3 ft. x 6 ft.)
		A, B, C and section hardware. Post and caps sold separately.
4 IN. X 4 IN	64101	T12 Corner Post 4 in. x 4 in. x 64 in.
	64101	T12 Line Post 4 in. x 4 in. x 64 in.
		T12 End Post 4 in. x 4 in. x 64 in. T12 End Post 4 in. x 4 in. x 64 in.
	64103	
DOCT CARC	649064	Blank Post 4 in. x 4 in. x 64 in.
POST CAPS	70409	Gothic Cap Ext 4 in. x 4 in.
	70409 70411	·
		Flat Cap Int 4 in. x 4 in.
	70492	Ball Cap 4 in. x 4 in.
	70414	Flat Cap Ext 4 in. x 4 in.
CATEC	70426	New England Cap 4 in. x 4 in.
GATES (nar	dware ordered 42701	T12 Gate Kit (builds up to 50 in. wide gate)
	70035	T12 Gate Kit (builds up to 50 in. wide gate) T12 Gate Extension Kit (builds up to 60 in. wide gate) gate kit must also be ordered
	437001	Assembled Gate 50 in. Wide
		Aluminum 4 in. x 4 in. x 72 in. Gate Post Stiffener
	70072	
	27635	Drop Pin Kit
	27741	3 ft. to 4 ft. Height Gate Hardware (self-closing hinges and latch)
	27744	Deluxe Key Entry Nylon Gate Hardware (3 ft. and 4 ft. height fence)
	27751	Plus Key Entry Nylon Gate Hardware (3 ft. and 4 ft. height fence)
	27731	Standard Stainless Steel Gate Hardware Pebble Black Finish
		/2 in. x 4 in. up-rights, caps and screws. Rails and pickets ordered separately.
OPTIONAL/I	EXTRA MATER 28212	T12 2 in. x 4 in. x 71-1/2 in. Drilled Rail
	3533000	,
		T12 Picket 7/8 in. x 3 in. x 33 in. with Pointed Cap, Drilled
	71413	1-5/8 in. EZ Set Post Brackets (pair with hardware - optional)
	70814	12 Picket Hardware Bag

Note: 2" x 4" = 1-3/4" x 3-1/2"



A TOP RAIL
PALLET QUANTITY = 138 2" × 4" × 71-1/2"

**B PICKETS** (with caps attached) PALLET QUANTITY = 576 12 pickets of 7/8" x 3" x 33" Length does not include cap.

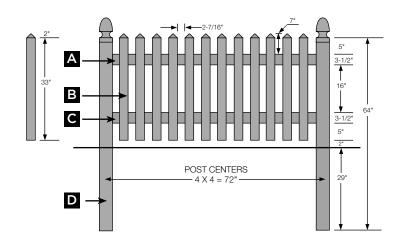
#### PICKET CAPS

12 pieces of 7/8" x 3" x 2" Pointed picket caps.

C BOTTOM RAIL PALLET QUANTITY = 138 2" × 4" × 71-1/2"

D POST

PALLET QUANTITY = 60  $4''\times4''\times64''$ 



### Traditional Cape Cod

### 4 ft. High / 6 ft. Wide

	PRODUCT				
QUANTITY	NUMBER	DESCRIPTION			
FENCE SECT					
	20324	Cape Cod Fence Section (4 ft. x 6 ft.)			
	Note: Fence section includes A, B, C and section hardware. Post and caps sold separately.				
4 IN. X 4 IN.		T10 Court Dath 4 in 14 in 15 in			
	64111	T12 Corner Post 4 in. x 4 in. x 75 in.			
	64112	T12 Line Post 4 in. x 4 in. x 75 in.			
	64113	T12 End Post 4 in. x 4 in. x 75 in.			
	649075	Blank Post 4 in. x 4 in. x 75 in.			
POST CAPS	70400	Cathia Can Fut Ain y Ain			
	70409	Gothic Cap Ext 4 in. x 4 in.			
	70411	Flat Cap Int 4 in. x 4 in.			
	70492	Ball Cap 4 in. x 4 in.			
	70414	Flat Cap Ext 4 in. x 4 in.			
	70426	New England Cap 4 in. x 4 in.			
GATES (hard	dware ordered				
	42703	T12 Gate Kit (builds up to 50 in. wide gate)			
	70035	T12 Gate Extension Kit (builds up to 60 in. wide gate) gate kit must also be ordered			
	437007	Assembled Gate 50 in. Wide			
	70072	Aluminum 4 in. x 4 in. x 72 in. Gate Post Stiffener			
	27635	Drop Pin Kit			
	27741	3 ft. to 4 ft. Height Gate Hardware (self-closing hinges and latch)			
	27744	Deluxe Key Entry Nylon Gate Hardware (3 ft. and 4 ft. height fence)			
	27751	Plus Key Entry Nylon Gate Hardware (3 ft. and 4 ft. height fence)			
	27731	Standard Stainless Steel Gate Hardware Pebble Black Finish			
		/2 in. x 4 in. up-rights, caps, and screws. Rails and pickets ordered separately.			
OPTIONAL/	EXTRA MATER				
	28212	T12 2 in. x 4 in. x 71-1/2 in. Drilled Rail			
	3545000	T12 Picket 7/8 in. x 3 in. x 45 in. with Pointed Cap, Drilled			
	71413	1-5/8 in. EZ Set Post Brackets (pair with hardware - optional)			
	70814	12 Picket Hardware Bag			

Note: 2" x 4" = 1-3/4" x 3-1/2"

**TOP RAIL** PALLET QUANTITY = 138 2" x 4" x 71-1/2"

PICKETS (with caps attached)
PALLET QUANTITY = 576
12 pickets of 7/8" x 3" x 45"
Length does not include cap.

PICKET CAPS

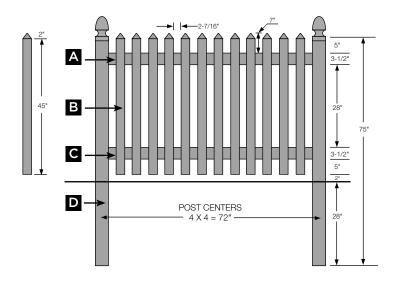
12 pieces of 7/8" x 3" x 2" Pointed picket caps.

BOTTOM RAIL

PALLET QUANTITY = 138

2" × 4" × 71-1/2"

**POST** PALLET QUANTITY = 60 4" x 4" x 75"



	PRODUCT	
QUANTITY	NUMBER	DESCRIPTION
FENCE SEC		
	20343	Cape Cod Concave Fence Section (3 to 3-1/2 ft. x 6 ft.)
Note: Fence s		A, B, C and section hardware. Post and caps sold separately.
7 IIV. X 7 IIV	64121	T12 Concave Corner Post 4 in. x 4 in. x 75 in.
	64122	T12 Concave Line Post 4 in. x 4 in. x 75 in.
	64123	T12 Concave End Post 4 in. x 4 in. x 75 in.
	649075	Blank Post 4 in. x 4 in. x 75 in.
POST CAPS		Diametrosce that A that A to the
	70409	Gothic Cap Ext 4 in. x 4 in.
	70411	Flat Cap Int 4 in. x 4 in.
	70492	Ball Cap 4 in. x 4 in.
	70414	Flat Cap Ext 4 in. x 4 in.
	70426	New England Cap 4 in. x 4 in.
GATES (har	dware ordered	d separately)
	42702	T12 Concave Gate Kit (builds up to 50 in. wide gate)
	70035	T12 Gate Extension Kit (builds up to 60 in. wide gate) gate kit must also be ordered
	437004	Concave Assembled Gate 50 in. Wide
	70072	Aluminum 4 in. x 4 in. x 72 in. Gate Post Stiffener
	27635	Drop Pin Kit
	27741	3 ft. to 4 ft. Height Gate Hardware (self-closing hinges and latch)
	27744	Deluxe Key Entry Nylon Gate Hardware (3 ft. and 4 ft. height fence)
	27751	Plus Key Entry Nylon Gate Hardware (3 ft. and 4 ft. height fence)
	27731	Standard Stainless Steel Gate Hardware Pebble Black Finish
		l/2 in. x 4 in. up-rights, caps and screws. Rails and pickets ordered separately.
OPTIONAL/	EXTRA MATER	
	28212	T12 2 in. x 4 in. x 71-1/2 in. Drilled Rail
	34841	T12 Concave Fence Fill Kit 7/8 in. x 3 in. Pickets (12 pc) 3 ft. CC
	3764000	T12 Picket 7/8 in. x 3 in. x 64 in. with Pointed Cap, Undrilled
	71413	1-5/8 in. EZ Set Post Brackets (pair with hardware - optional)
	70814	12 Picket Hardware Bag

Note: 2" x 4" = 1-3/4" x 3-1/2"

**TOP RAIL** PALLET QUANTITY = 138 2" x 4" x 71-1/2"

**B PICKETS** (with caps attached) 12 pickets of 7/8" x 3"

PALLET QUANTITY = 48 Fill Kits Picket lengths:

#1 = 40" #4 = 34-1/2" #2 = 37-1/2" #5 = 33-5/8" #3 = 35-3/4" #6 = 33"

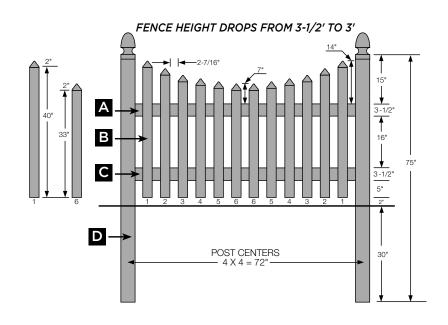
(pickets = 2 of each number) Length does not include cap.

**PICKET CAPS** 

12 pieces of 7/8" x 3" x 2" Pointed picket caps

**BOTTOM RAIL** PALLET QUANTITY = 138 2" x 4" x 71-1/2"

**D POST** PALLET QUANTITY = 60 4" x 4" x 75"



	PRODUCT	
QUANTITY	NUMBER	DESCRIPTION
FENCE SEC		
	20344	Cape Cod Concave Fence Section (4 to 4-1/2 ft. x 6 ft.)
		A, B, C and section hardware. Post and caps sold separately.
4 IN. X 4 IN	64131	T12 Concave Corner Post 4 in. x 4 in. x 90 in.
	64132	T12 Concave Line Post 4 in. x 4 in. x 90 in.
	64133	T12 Concave End Post 4 in. x 4 in. x 90 in.
	649090	Blank Post 4 in. x 4 in. x 90 in.
POST CAPS		Blank Post 4 In. X 4 In. X 90 In.
PUST CAPS	70409	Gothic Cap Ext 4 in. x 4 in.
	70403	Flat Cap Int 4 in. x 4 in.
	70492	Ball Cap 4 in. x 4 in.
	70432	Flat Cap Ext 4 in. x 4 in.
	70414	New England Cap 4 in. x 4 in.
GATES (har	dware ordered	• .
GATES (IIdi	42704	T12 Concave Gate Kit (builds up to 50 in. wide gate)
	70035	T12 Gate Extension Kit (builds up to 60 in. wide gate) gate kit must also be ordered
	437011	Concave Assembled Gate 50 in. Wide
	70082	Aluminum 4 in. x 4 in. x 82 in. Gate Post Stiffener
	27635	Drop Pin Kit
	27741	3 ft. to 4 ft. Height Gate Hardware (self-closing hinges and latch)
	27744	Deluxe Key Entry Nylon Gate Hardware (3 ft. and 4 ft. height fence)
	27751	
		Plus Key Entry Nylon Gate Hardware (3 ft. and 4 ft. height fence) Standard Stainless Steel Gate Hardware Pebble Black Finish
Notae Cata la	27731	
	EXTRA MATER	1/2 in. x 4 in. up-rights, caps, and screws. Rails and pickets ordered separately.
OI HOWAL	28212	T12 2 in. x 4 in. x 71-1/2 in. Drilled Rail
	34842	T12 Concave Fence Fill Kit 7/8 in. x 3 in. Pickets (12 pc) 4 ft. CC
	3764000	T12 Picket 7/8 in. x 3 in. x 64 in. with Pointed Cap, Undrilled
	71413	1-5/8 in. EZ Set Post Brackets (pair with hardware - optional)
	70814	12 Picket Hardware Bag
	70014	12 Floret Hardware Dag

Note: 2" x 4" = 1-3/4" x 3-1/2"



**B PICKETS** (with caps attached)

12 pickets of 7/8" x 3" PALLET QUANTITY = 48 Fill Kits

Picket lengths:

#1 = 52" #4 = 46-1/2" #2 = 49-1/2" #5 = 45-5/8"

#3 = 47-3/4" #6 = 45"

(pickets = 2 of each number)

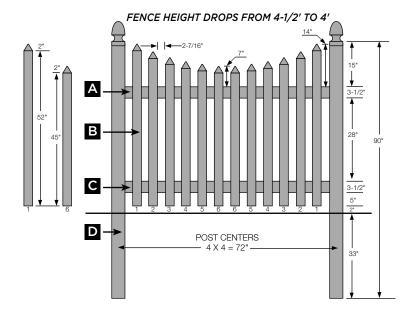
Length does not include cap.

#### **PICKET CAPS**

12 pieces of  $7/8" \times 3" \times 2"$  Pointed picket caps.

BOTTOM RAIL PALLET QUANTITY = 138  $2'' \times 4'' \times 71-1/2''$ 

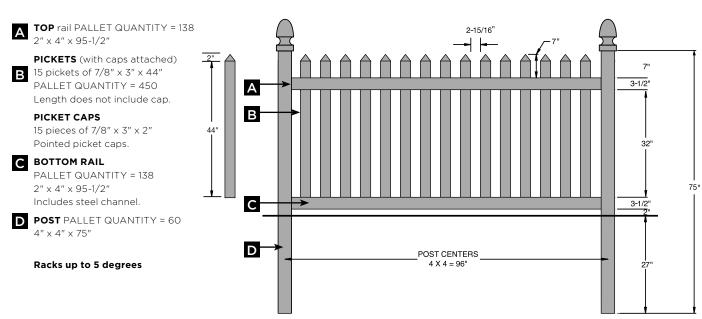
**D POST** PALLET QUANTITY = 60 4" × 4" × 90"



For colors, add color letters to item number: Almond (AL), Clay (C).
Note: Mixed color sections must be ordered as components; pricing will be higher than standard sections.

OLIANITITY (	PRODUCI	DESCRIPTION
QUANTITY	NUMBER	DESCRIPTION
FENCE SECT		Port of Francisco (A.C., O.C.)
N	20352	Danbury Fence Section (4 ft. x 8 ft.)
4 IN. X 4 IN		A, B, C and section hardware. Post and caps sold separately.
4 114. 7. 4 114	64311	T15 Corner Post 4 in. x 4 in. x 75 in.
	64312	T15 Line Post 4 in. x 4 in. x 75 in.
	64313	T15 End Post 4 in. x 4 in. x 75 in.
	649075	Blank Post 4 in. x 4 in. x 75 in.
POST CAPS		DIGITIK POSE 4 III. X 4 III. X 73 III.
PUST CAPS	70409	Gothic Cap Ext 4 in. x 4 in.
	70403	Flat Cap Int 4 in. x 4 in.
	70411	Ball Cap 4 in. x 4 in.
	70492 70414	Flat Cap Ext 4 in. x 4 in.
		·
CATEC (bar	70426	New England Cap 4 in. x 4 in.
GATES (Har	dware ordered 42707	T15 Gate Kit (builds up to 50 in. wide gate)
	437018	Danbury Preassembled Gate 50 in. Wide
		Aluminum 4 in. x 4 in. x 72 in. Gate Post Stiffener
	70072	
	27635	Drop Pin Kit
	27741	3 ft. to 4 ft. Height Gate Hardware (self-closing hinges and latch)
	27744	Deluxe Key Entry Nylon Gate Hardware (3 ft. and 4 ft. height fence)
	27751	Plus Key Entry Nylon Gate Hardware (3 ft. and 4 ft. height fence)
	27731	Standard Stainless Steel Gate Hardware Pebble Black Finish
		/2 in. x 4 in. up-rights, caps and screws. Rails and pickets ordered separately.
OPTIONAL/I	EXTRA MATER	
	28453	T15 2 in. x 4 in. x 95-1/2 in. Routed Mid Rail
	28454	T15 2 in. x 4 in. x 95-1/2 in. Routed Bottom Rail with Steel
	4144000	Danbury Picket 7/8 in. x 3 in. x 44 in. with Pointed Cap, Crimped
	71413	1-5/8 in. EZ Set Post Brackets (pair with hardware - optional)

Note: 2" x 4" = 1-3/4" x 3-1/2"



For colors, add color letters to item number: Almond (AL), Clay (C). Note: Mixed color sections must be ordered as components; pricing will be higher than standard sections. **PRODUCT** 

QUANTITY	NUMBER	DESCRIPTION		
FENCE SEC	TIONS			
	20350	Danbury Concave Fence Section (4 to 3-1/2 ft. x 8 ft.)		
		A, B, C and section hardware. Post and caps sold separately.		
4 IN. X 4 IN		75.0		
	64321	T15 Concave Corner Post 4 in. x 4 in. x 75 in.		
	64322	T15 Concave Line Post 4 in. x 4 in. x 75 in.		
	64323	T15 Concave End Post 4 in. x 4 in. x 75 in.		
	649075	Blank Post 4 in. x 4 in. x 75 in.		
POST CAPS				
	70409	Gothic Cap Ext 4 in. x 4 in.		
	70411	Flat Cap Int 4 in. x 4 in.		
	70492	Ball Cap 4 in. x 4 in.		
	70414	Flat Cap Ext 4 in. x 4 in.		
	70426	New England Cap 4 in. x 4 in.		
GATES (har	GATES (hardware ordered separately)			
	42708	T15 Concave Gate Kit (builds up to 50 in. wide gate)		
	437020	Danbury Concave Preassembled Gate 50 in. Wide		
	70072	Aluminum 4 in. x 4 in. x 72 in. Gate Post Stiffener		
	27635	Drop Pin Kit		
	27741	3 ft. to 4 ft. Height Gate Hardware (self-closing hinges and latch)		
	27744	Deluxe Key Entry Nylon Gate Hardware (3 ft. and 4 ft. height fence)		
	27751	Plus Key Entry Nylon Gate Hardware (3 ft. and 4 ft. height fence)		
	27731	Standard Stainless Steel Gate Hardware Pebble Black Finish		
	ts include (2) 2-1/ EXTRA MATER	/2 in. x 4 in. up-rights, caps and screws. Rails and pickets ordered separately.		
	28453	T15 2 in. x 4 in. x 95-1/2 in. Routed Mid Rail		
	28454	T15 2 in. x 4 in. x 95-1/2 in. Routed Bottom Rail with Steel		
	34604	Danbury Concave Fence Fill Kit 7/8 in. x 3 in. Picket (15 pc with pointed caps)		
	4144000	Danbury Picket 7/8 in. x 3 in. x 44 in. with Pointed Cap, Crimped		
	71413	1-5/8 in. EZ Set Post Brackets (pair with hardware - optional)		

Note: 2" x 4" = 1-3/4" x 3-1/2"

A TOP RAIL
PALLET QUANTITY = 138 2" x 4" x 95-1/2"

## **PICKETS** (with caps attached) 15 pickets of 7/8" x 3"

PALLET QUANTITY = 30 Fill Kits Picket lengths:

#1 = 44" #5 = 39-3/8"

#2 = 42-3/4" #6 = 38-3/8"

#3 = 41-1/2" #7 = 37-1/2"

#4 = 40-3/8" #8 = 37"

(pickets = 2 of each number

except only 1 of number 8)

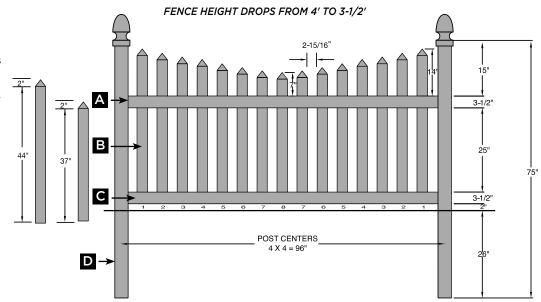
Length does not include cap.

#### **PICKET CAPS**

15 pieces of 7/8"  $\times$  3"  $\times$  2" Pointed picket caps.

C BOTTOM RAIL
PALLET QUANTITY = 138 2" x 4" x 95-1/2" Includes steel channel.

**D POST** PALLET QUANTITY = 60 4" × 4" × 75"



## 4 ft. High / 8 ft. Wide

Select one of the available colors

■ Almond ■ Arbor Blend ■ Arctic Blend
■ Clay ■ Sierra Blend
■ Weathered Blend ■ White

For colors, add color letters to item number: Almond (AL), Arbor Blend (AR4), Arctic Blend (AC4), Clay (C), Sierra Blend (SB4), Weathered Blend (WB4).

Note: Mixed color sections must be ordered as components; pricing will be higher than standard sections.

QUANTITY	NUMBER	DESCRIPTION	
FENCE SECTI	ONS		
	30424	Danbury Select Cedar Texture Fence Section (4 ft. x 8 ft.)	
		, B, C and section hardware. Post and caps sold separately.	
5 IN. X 5 IN. P			
	75731	T15 Textured Corner Post 5 in. x 5 in. x 75 in.	
	75732	T15 Textured Line Post 5 in. x 5 in. x 75 in.	
	75733	T15 Textured End Post 5 in. x 5 in. x 75 in.	
	759075	CertaGrain Blank Post Heavy Wall 5 in. x 5 in. x 75 in.	
POST CAPS			
	70444	CertaGrain Flat Top Cap Ext 5 in. x 5 in.	
	70459	Textured New England Cap 5 in. x 5 in.	
GATES (hardware ordered separately)			
	42745	T15 Textured Gate Kit (builds up to 50 in. wide gate)	
- <u></u> -	437081	Danbury Select Cedar Preassembled Gate 50 in. Wide	
	70095	Aluminum 5 in. x 5 in. x 94 in. Gate Post Stiffener	
	27635	Drop Pin Kit	
	27742	5 ft. to 6 ft. Height Gate Hardware (self-closing hinges and latch)	
	27745	Deluxe Key Entry Nylon Gate Hardware (5 ft. and 6 ft. height fence)	
	27752	Plus Key Entry Nylon Gate Hardware (5 ft. and 6 ft. height fence)	
	27747	LokkLatch Magnetic Gate Hardware (5 ft. and 6 ft. height fence)	
	27731	Standard Stainless Steel Gate Hardware Pebble Black Finish	
Note: Gate kit	s include (2) 2-1/.	2 in. x 4 in. up-rights, caps and screws. Rails and pickets ordered separately.	
OPTIONAL/EX	XTRA MATÉRIAL		
	906003	T15 Select Cedar 2 in. x 4 in. x 95-1/2 in. Routed Mid Rail	
	906002	T15 Select Cedar 2 in. x 4 in. x 95-1/2 in. Routed Bottom Rail with Steel	
	71414	2 in. EZ Set Post Brackets (pair with hardware - optional)	
	92844	T15 Select Cedar Textured Picket 7/8 in. x 3 in. x 44 in. with Pointed Cap, Crimped	

Note: 2" x 4" = 1-3/4" x 3-1/2"

A TOP RAIL

PALLET QUANTITY = 138 2" x 4" x 95-1/2"

PICKETS (with caps attached)
15 pickets of 7/8" x 3" x 44"
PALLET QUANTITY = 450
Length does not include cap.

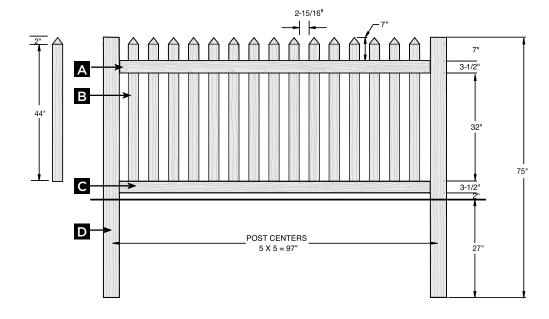
PICKET CAPS

15 pieces of  $7/8" \times 3" \times 2"$ Pointed picket caps.

BOTTOM RAIL

PALLET QUANTITY = 138 2" x 4" x 95-1/2" Includes steel channel.

**POST** PALLET QUANTITY = 48 5" x 5" x 75"



DDODLICT

#### 3.5-4 ft. High / 8 ft. Wide

Select one of the available colors

■ Almond ■ Arbor Blend ■ Arctic Blend
■ Clay ■ Sierra Blend
■ Weathered Blend ■ White

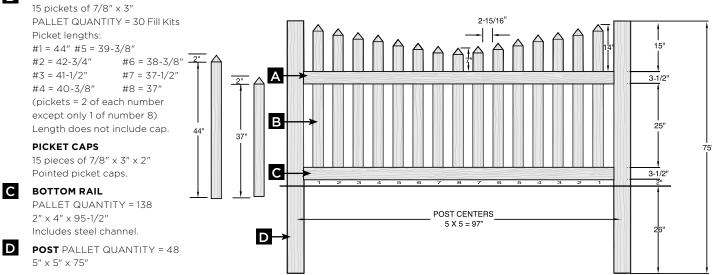
For colors, add color letters to item number: Almond (AL), Arbor Blend (AR4), Arctic Blend (AC4),
Clay (C), Sierra Blend (SB4), Weathered Blend (WB4).
Note: Mixed color sections must be ordered as components; pricing will be higher than standard sections.

	PRODUCT	
QUANTITY	NUMBER	DESCRIPTION
FENCE SECTI		Dark and Calculate Land Francisco (Calculate Aliculate A
	30434	Danbury Select Cedar Texture Fence Section (4 to 3-1/2 ft. x 8 ft.)
5 IN. X 5 IN. P		A, B, C and section hardware. Post and caps sold separately.
J IIV. A J IIV. P	75771	T15 Textured Concave Corner Post 5 in. x 5 in. x 75 in.
	75772	T15 Textured Concave Line Post 5 in. x 5 in. x 75 in.
	75773	T15 Textured Concave End Post 5 in. x 5 in. x 75 in.
	759075	CertaGrain Blank Post Heavy Wall 5 in. x 5 in. x 75 in.
POST CAPS	733073	Certa Grain Blank i Ost ricavy Wali S III. X S III. X 75 III.
	70444	CertaGrain Flat Top Cap Ext 5 in. x 5 in.
	70459	Textured New England Cap 5 in. x 5 in.
GATES (hardy	ware ordered sep	
	42746	T15 Textured Concave Gate Kit (builds up to 50 in. wide gate)
	437082	Danbury Select Cedar Concave Preassembled Gate 50 in. Wide
	70095	Aluminum 5 in. x 5 in. x 94 in. Gate Post Stiffener
	27635	Drop Pin Kit
	27742	5 ft. to 6 ft. Height Gate Hardware (self-closing hinges and latch)
	27745	Deluxe Key Entry Nylon Gate Hardware (5 ft. and 6 ft. height fence)
	27752	Plus Key Entry Nylon Gate Hardware (5 ft. and 6 ft. height fence)
	27747	LokkLatch Magnetic Gate Hardware (5 ft. and 6 ft. height fence)
	27731	Standard Stainless Steel Gate Hardware Pebble Black Finish
Note: Gate kit	s include (2) 2-1/	/2 in. x 4 in. up-rights, caps and screws. Rails and pickets ordered separately.
OPTIONAL/E	XTRA MATERIAL	
	906003	T15 Select Cedar 2 in. x 4 in. x 95-1/2 in. Routed Mid Rail
	906002	T15 Select Cedar 2 in. x 4 in. x 95-1/2 in. Routed Bottom Rail with Steel
	92844	T15 Select Cedar Textured Picket 7/8 in. x 3 in. x 44 in. with Pointed Cap, Crimped
	71414	2 in. EZ Set Post Brackets (pair with hardware - optional)
	92604	T15 Select Cedar Fence Fill Kit 7/8 in. x 3 in. Picket (15 pc with pointed caps)

Note: 2" x 4" = 1-3/4" x 3-1/2"

# A TOP RAIL PALLET QUANTITY = 138 2" x 4" x 95-1/2" B PICKETS (with caps attached) 15 pickets of 7/8" x 3" PALLET QUANTITY = 30 Fill Kits Picket lengths:

#### FENCE HEIGHT DROPS FROM 4' TO 3-1/2'



Note: Mixed color sections must be ordered as components; pricing will be higher than standard sections.

OLIANITITY (	PRODUCT	DESCRIPTION
QUANTITY	NUMBER	DESCRIPTION
FENCE SECT		Public Francisco (Add 0.0)
A / - /	20355	Rothbury Fence Section (4 ft. x 8 ft.)
4 IN. X 4 IN		A, B, C and section hardware. Post and caps sold separately.
4 114. 7. 4 114	64311	T15 Corner Post 4 in, x 4 in, x 75 in.
	64312	T15 Line Post 4 in. x 4 in. x 75 in.
	64313	T15 End Post 4 in. x 4 in. x 75 in.
	649075	Blank Post 4 in. x 4 in. x 75 in.
POST CAPS	649075	DIGITIK POSE 4 III. X 4 III. X 73 III.
PUST CAPS	70409	Gothic Cap Ext 4 in. x 4 in.
	70403	Flat Cap Int 4 in. x 4 in.
	70411	Ball Cap 4 in. x 4 in.
	70492 70414	Flat Cap Ext 4 in. x 4 in.
		•
CATEC (bar	70426	New England Cap 4 in. x 4 in.
GATES (Har	dware ordered 42707	T15 Gate Kit (builds up to 50 in. wide gate)
	437019	Rothbury Preassembled Gate 50 in. Wide
		Aluminum 4 in. x 4 in. x 72 in. Gate Post Stiffener
	70072	
	27635	Drop Pin Kit
	27741	3 ft. to 4 ft. Height Gate Hardware (self-closing hinges and latch)
	27744	Deluxe Key Entry Nylon Gate Hardware (3 ft. and 4 ft. height fence)
	27751	Plus Key Entry Nylon Gate Hardware (3 ft. and 4 ft. height fence)
	27731	Standard Stainless Steel Gate Hardware Pebble Black Finish
		/2 in. x 4 in. up-rights, caps and screws. Rails and pickets ordered separately.
OPTIONAL/I	EXTRA MATER 28453	
		T15 2 in. x 4 in. x 95-1/2 in. Routed Mid Rail
	28454	T15 2 in. x 4 in. x 95-1/2 in. Routed Bottom Rail with Steel
	4144001	Rothbury Picket 7/8 in. x 3 in. x 44 in. with Dog Ear Cap, Crimped
	71413	1-5/8 in. EZ Set Post Brackets (pair with hardware - optional)

Note: 2" x 4" = 1-3/4" x 3-1/2"

A TOP RAIL

PALLET QUANTITY = 138 2" x 4" x 95-1/2"

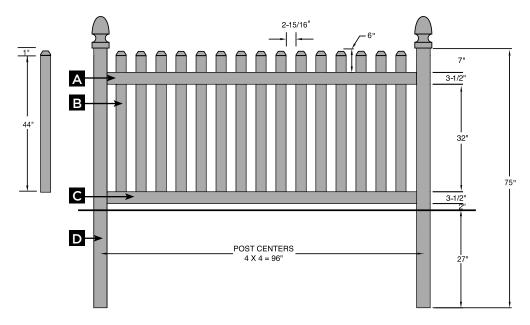
B PICKETS (with caps attached)
15 pickets of 7/8" x 3" x 44"
PALLET QUANTITY = 450
Length does not include cap.

PICKET CAPS

15 pieces of  $7/8" \times 3" \times 1"$ Dog Ear Picket Caps.

PALLET QUANTITY = 138
2" x 4" x 95-1/2"
Includes steel channel.

**POST** PALLET QUANTITY = 60 4" x 4" x 75"



Note: Mixed color sections must be ordered as components; pricing will be higher than standard sections. PRODUCT

QUANTITY	NUMBER	DESCRIPTION		
FENCE SEC	TIONS			
	20356	Rothbury Concave Fence Section (4 ft. to 3-1/2 ft. x 8 ft.)		
Note: Fence s	section includes A	A, B, C and section hardware. Post and caps sold separately.		
4 IN. X 4 IN				
	64321	T15 Concave Corner Post 4 in. x 4 in. x 75 in.		
	64322	T15 Concave Line Post 4 in. x 4 in. x 75 in.		
	64323	T15 Concave End Post 4 in. x 4 in. x 75 in.		
	649075	Blank Post 4 in. x 4 in. x 75 in.		
POST CAPS				
	70409	Gothic Cap Ext 4 in. x 4 in.		
	70411	Flat Cap Int 4 in. x 4 in.		
	70492	Ball Cap 4 in. x 4 in.		
	70414	Flat Cap Ext 4 in. x 4 in.		
	70426	New England Cap 4 in. x 4 in.		
GATES (hardware ordered separately)				
	42708	T15 Concave Gate Kit (builds up to 50 in. wide gate)		
	437021	Rothbury Concave Preassembled Gate 50 in. Wide		
	70072	Aluminum 4 in. x 4 in. x 72 in. Gate Post Stiffener		
	27635	Drop Pin Kit		
	27741	3 ft. to 4 ft. Height Gate Hardware (self-closing hinges and latch)		
	27744	Deluxe Key Entry Nylon Gate Hardware (3 ft. and 4 ft. height fence)		
	27751	Plus Key Entry Nylon Gate Hardware (3 ft. and 4 ft. height fence)		
	27731	Standard Stainless Steel Gate Hardware Pebble Black Finish		
		/2 in. x 4 in. up-rights, caps and screws. Rails and pickets ordered separately.		
OPTIONAL/	EXTRA MATER			
	28453	T15 2 in. x 4 in. x 95-1/2 in. Routed Mid Rail		
	28454	T15 2 in. x 4 in. x 95-1/2 in. Routed Bottom Rail with Steel		
	34605	Rothbury Concave Fence Fill Kit $7/8$ in. x 3 in. Picket (15 pc with dog ear caps)		
	4144001	Rothbury Picket 7/8 in. x 3 in. x 44 in. with Dog Ear Cap, Crimped		
	71413	1-5/8 in. EZ Set Post Brackets (pair with hardware - optional)		

A TOP RAIL

PALLET QUANTITY = 138 2" x 4" x 95-1/2" Note: 2" x 4" = 1-3/4" x 3-1/2"

B PICKETS (with caps attached)
15 pickets of 7/8" x 3"
PALLET QUANTITY = 30 Fill Kits
Picket lengths:
#1 = 44" #5 = 39-3/8"
#2 = 42-3/4" #6 = 38-3/8"

#3 = 41-1/2" #7 = 37-1/2" #4 = 40-3/8" #8 = 37" (pickets = 2 of each number except only 1 of number 8) Length does not include cap.

PICKET CAPS

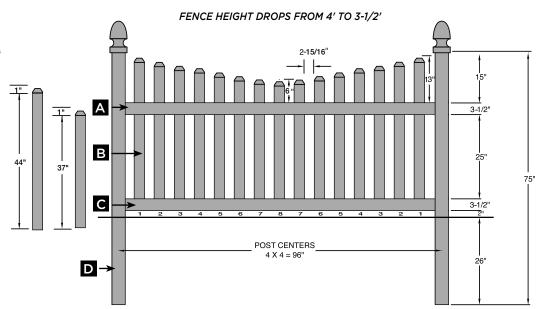
15 pieces of 7/8" x 3" x 1" Dog Ear Picket Caps.

C BOTTOM RAIL

PALLET QUANTITY = 138 2" x 4" x 95-1/2" Includes steel channel.

D POST

PALLET QUANTITY = 60 4" x 4" x 75"



### **Gate Applications**

Select one of the available colors

Almond ■ Arbor Blend ■ Arctic Blend

Brazilian Blend ■ Clay

Frontier Blend ■ Grey ■ Sierra Blend

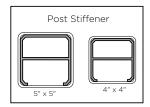
Timber Blend ■ Weathered Blend

White

For colors, add color letters to item number: Almond (AL), Arbor Blend (AR4), Arctic Blend (AC4), Brazilian Blend (BR4), Clay (C), Frontier Blend (FB4), Grey (G), Sierra Blend (SB4), Timber Blend (TB4), Weathered Blend (WB4)

	TRODUCT	
QUANTITY	NUMBER	DESCRIPTION
	70072	Aluminum 4 in. x 4 in. x 72 in. Gate Post Stiffener
	70082	Aluminum 4 in. x 4 in. x 82 in. Gate Post Stiffener
	70095	Aluminum 5 in. x 5 in. x 94 in. Gate Post Stiffener
	70106	Aluminum 5 in. x 5 in. x 106 in. Gate Post Stiffener
	27635	Drop Pin Kit
	27630	MagnaLatch
	27741	3 ft. to 4 ft. Height Gate Hardware (self-closing hinges and latch)
	27742	5 ft. to 6 ft. Height Gate Hardware (self-closing hinges and latch)
	27744	Deluxe Key Entry Nylon Gate Hardware (3 ft. and 4 ft. height fence)
	27751	Plus Key Entry Nylon Gate Hardware (3 ft. and 4 ft. height fence)
	27745	Deluxe Key Entry Nylon Gate Hardware (5 ft. and 6 ft. height fence)
	27752	Plus Key Entry Nylon Gate Hardware (5 ft. and 6 ft. height fence)
	27747	LokkLatch Magnetic Gate Hardware (5 ft. and 6 ft. height fence)
	27731	Standard Stainless Steel Gate Hardware Pebble Black Finish
	71100P	Rebar Separator Clip (4 pair/bag)
	71106	Aluminum 5 in. x 5 in. x 106 in. Line Post Stiffener
	27637	Gate Wheel Black
	219074	2-1/2 in. x 4 in. x 74-1/2 in. Blank Gate Upright
	919074	2-1/2 in. x 4 in. x 74-1/2 in. Blank Gate Upright Select Cedar
	719074	2-1/2 in. x 4 in. x 74-1/2 in. Blank Gate Upright CertaGrain

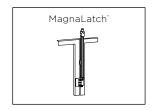
	Pre-Assembled Gate Widths	Unassembled Gate Kit Maximum Width	Extension Kit Required**
Galveston	50-1/2"	50-1/2"	No
Brookline	50-1/2"	70"	Yes
Chesterfield .	36-1/2" 50-1/2" 64-3/4"	70"	Yes
<b>Chesterfield Concave Accent</b>	50-1/2"	na	na
Chesterfield Convex Accent	50-1/2"	na	na
New Lexington	42-1/2" 50-1/2" 65-1/4"	72"	Yes
Breezewood	50"	60"	Yes
Imperial	50"	72"	Yes
Millbrook / Columbia	50"	60"	Yes
Baron	50"	72"	Yes
Princeton	50"	72"	Yes
Countess	50"	72"	Yes
Victorian	50"	72"	Yes
Manchester	50"	50"	No
Manchester Concave	na	50"	No
Danbury	50"	50"	No
Cape Cod	50"	60"	Yes
Rothbury	50"	50"	No
2-Rail*	na	72"	na
3-Rail*	na	96"	na
4-Rail*	na	96"	na
Crossbuck*	na	96"	na



Aluminum gate post stiffeners can be used as a replacement for concrete and rebar at gate hinge/latch posts.



Gate wheel black.



MagnaLatch\* to be used for additional safety to meet swimming pool codes.



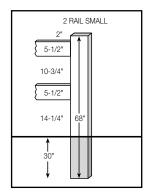
LokkLatch' magnetic.

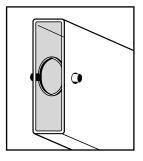
<sup>†</sup> Not all widths availale in all heights.

<sup>\*</sup> All gates are rackable, except Post & Rail (2-Rail, 3-Rail and 4-Rail smooth finish), and Crossbuck styles.

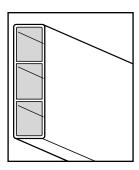
<sup>\*\*</sup> For unassembled gate kits over 50" wide to achieve maximum width

	PRODUCT	
QUANTITY	NUMBER	DESCRIPTION
RAILS 1-1/2	IN. X 5-1/2 IN.	SMALL RAIL
	569096	Ribbed Rail 1-1/2 in. x 5-1/2 in. x 96 in.
	569192	1-1/2 in. x 5-1/2 in. x 192 in. Rail Ribbed (minimum order: 25 pc)
POSTS		
- <u></u> -	53121	Small Rail Corner Post 5 in. x 5 in. x 68 in. (2 rail)
	53122	Small Rail Line Post 5 in. x 5 in. x 68 in. (2 rail)
	53123	Small Rail End Post 5 in. x 5 in. x 68 in. (2 rail)
	539068	Blank Post 5 in. x 5 in. x 68 in.
CAPS		
	70416	Gothic Cap Ext 5 in. x 5 in.
	70417	Flat Cap Int 5 in. x 5 in.
	70418	Flat Cap Ext 5 in. x 5 in.
	70427	New England Cap Ext 5 in. x 5 in.
	60783P	Lock Rings (order 2 per rail) Qty: 24
GATES 1-1/2	IN. X 5-1/2 IN.	. SMALL RAIL GATES (GATES DO NOT INCLUDE RAILS)
	62114	Small Rail Style Gate Kit (2 rail) will allow up to 6 ft. gate (hardware included)
	27636	Double Drive Drop Pin Kit
	70095	Aluminum 5 in. x 5 in. x 94 in. Gate Post Stiffener



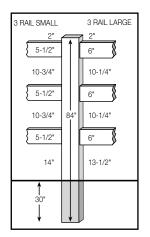


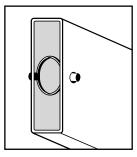
THE LOCK RING SECURES THE RAIL INSIDE THE POST.



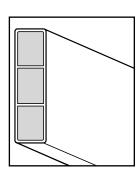
2 RAIL AVAILABLE IN 1-1/2" x 5-1/2" RIBBED.

		For All	mond, add (AL) to item number.
	PRODUCT	D = 0.00   D = 1.01	
QUANTITY	NUMBER	DESCRIPTION	
RAILS 1-1/2	IN. X 5-1/2 IN.		
	569096	Ribbed Rail 1-1/2 in. x 5-1/2 in. x 96 in.	
	569192	1-1/2 in. x 5-1/2 in. x 192 in. Rail Ribbed (minimum order: 25 p	c)
POSTS - SM			
	53331	Small Rail Corner Post 5 in. x 5 in. x 84 in. (3 rail)	
	53332	Small Rail Line Post 5 in. x 5 in. x 84 in. (3 rail)	
	53333	Small Rail End Post 5 in. x 5 in. x 84 in. (3 rail)	
	53811	Small Rail Corner Post 5 in. x 5 in. x 78 in. (3 rail)	
	53812	Small Rail Line Post 5 in. x 5 in. x 78 in. (3 rail)	
	53813	Small Rail End Post 5 in. x 5 in. x 78 in. (3 Rail)	
	539078	Blank Post 5 in. x 5 in. x 78 in.	
GATES 1-1/2		N. SMALL RAIL GATES (GATES DO NOT INCLUDE RAILS	5)
0711201172	62316	Small Rail Style Gate Kit (3 rail) will allow up to 8 ft. gate (ha	•
RAILS 2 IN.	X 6 IN. LARGE	· · · · · · · · · · · · · · · · · · ·	,
	589096	2 in, x 6 in, x 96 in, Ribbed	
	589192	2 in. x 6 in. x 192 in. Ribbed (minimum order: 25 pc)	
POSTS - LA		2 m x c m x 102 m x 102 c (	
. 00.0 =	53431	Large Rail Corner Post 5 in. x 5 in. x 84 in. (3 rail)	
	53432	Large Rail Line Post 5 in. x 5 in. x 84 in. (3 rail)	
	53433	Large Rail End Post 5 in. x 5 in. x 84 in. (3 rail)	
GATES 2 IN		GE RAIL GATES (GATES DO NOT INCLUDE RAILS)	
0/11E3 2 III	62416	Large Rail Style (3 rail) will allow up to 8 ft. gate (hardware i	ncluded)
CAPS	02 110	Edige Nan Style (S ran) win anow up to 5 ht. gate (naraware i	Tioladed)
C/II S	70416	Gothic Cap Ext 5 in. x 5 in.	
	70417	Flat Cap Int 5 in. x 5 in.	
	70418	Flat Cap Ext 5 in. x 5 in.	
	70427	New England Cap Ext 5 in. x 5 in.	
BLANK POS		New England Cap Ext 5 III. X 5 III.	
BLANK PUS	539084	Blank Post 5 in. x 5 in. x 84 in.	
HARDWARE		DIGITA POST 3 III. X 3 III. X 64 III.	
HAKDWAKE	60783P	Lock Rings (order 2 per rail) Qty: 24	
	27636	Double Drive Drop Pin Kit	
		•	
	70095	Aluminum 5 in. x 5 in. x 94 in. Gate Post Stiffener	



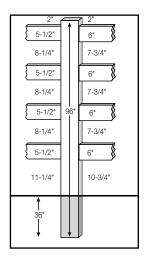


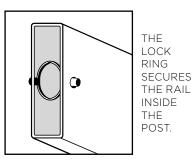
THE LOCK RING SECURES THE RAIL INSIDE THE POST.

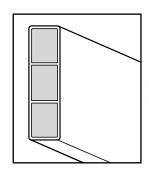


SELECTION OF 1-1/2" x 5-1/2" OR 2" x 6" RAILS.

	PRODUCT	
QUANTITY	NUMBER	DESCRIPTION
RAILS 1-1/2	IN. X 5-1/2 IN.	SMALL RAIL
	569096	Ribbed Rail 1-1/2 in. x 5-1/2 in. x 96 in.
	569192	1-1/2 in. x 5-1/2 in. x 192 in. Rail Ribbed (minimum order: 25 pc)
POSTS - SM	IALL RAIL	
	53741	Small Rail Corner Post 5 in. x 5 in. x 96 in. (4 rail)
	53742	Small Rail Line Post 5 in. x 5 in. x 96 in. (4 rail)
	53743	Small Rail End Post 5 in. x 5 in. x 96 in. (4 rail)
GATES 1-1/2	! IN. X 5-1/2 IN	. SMALL RAIL GATES (GATES DO NOT INCLUDE RAILS)
	62516	Small Rail Style Gate Kit (4 rail) will allow up to 8 ft. gate (hardware included)
RAILS 2 IN.	X 6 IN. LARGE	
	589096	2 in. x 6 in. x 96 in. Ribbed
	589192	2 in. x 6 in. x 192 in. Ribbed (minimum order: 25 pc)
POSTS - LA	RGE RAIL	
	53641	Large Rail Corner Post 5 in. x 5 in. x 96 in. (4 rail)
	53642	Large Rail Line Post 5 in. x 5 in. x 96 in. (4 rail)
	53643	Large Rail End Post 5 in. x 5 in. x 96 in. (4 rail)
GATES 2 IN.	X 6 IN. LARG	E RAIL GATES (GATES DO NOT INCLUDE RAILS)
	62616	Large Rail Style Gate Kit (4 rail) will allow up to 8 ft. gate (hardware included)
CAPS		
	70416	Gothic Cap Ext 5 in. x 5 in.
	70417	Flat Cap Int 5 in. x 5 in.
	70418	Flat Cap Ext 5 in. x 5 in.
	70427	New England Cap Ext 5 in. x 5 in.
BLANK POS	T	
	539096	Blank Post 5 in. x 5 in. x 96 in.
HARDWARE		
	60783P	Lock Rings (order 2 per rail) Qty: 24
	27636	Double Drive Drop Pin Kit
	70095	Aluminum 5 in. x 5 in. x 94 in. Gate Post Stiffener

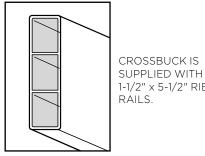


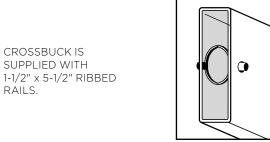




SELECTION OF 1-1/2" x 5-1/2" OR 2" x 6" RAILS.

	PRODUCT	
QUANTITY	NUMBER	DESCRIPTION
FENCE SEC	TIONS	
	569096	Ribbed Rail 1-1/2 in. x 5-1/2 in. x 96 in.
	569192	1-1/2 in. x 5-1/2 in. x 192 in. Rail Ribbed (minimum order: 25 pc)
	569097	1-1/2 in. x 5-1/2 in. x 97 in. Ribbed Cross Rail
POSTS		
	53841	Crossbuck Corner Post 5 in. x 5 in. x 84 in.
	53842	Crossbuck Line Post 5 in. x 5 in. x 84 in.
	53843	Crossbuck End Post 5 in. x 5 in. x 84 in.
	539084	Blank Post 5 in. x 5 in. x 84 in.
CAPS		
	70416	Gothic Cap Ext 5 in. x 5 in.
	70417	Flat Cap Int 5 in. x 5 in.
	70418	Flat Cap Ext 5 in. x 5 in.
	70427	New England Cap Ext 5 in. x 5 in.
	60783P	Lock Rings (order 2 per rail) Qty: 24
GATES (GATES DO NOT INCLUDE RAILS)		
	62826	Crossbuck Gate 8 ft. Wide (includes hardware)
	27636	Double Drive Drop Pin Kit
	70095	Aluminum 5 in. x 5 in. x 94 in. Gate Post Stiffener





THE LOCK RING SECURES THE RAIL INSIDE THE POST.

- TOP RAIL

  1-1/2" x 5-1/2" x 96" or

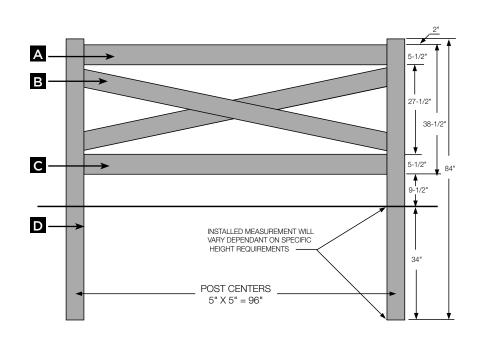
  1-1/2" x 5-1/2" x 192"

  Ribbed rail.
- **DIAGONAL RAILS**1-1/2" x 5-1/2" x 97"
  Ribbed rail.
- BOTTOM RAIL

  1-1/2" x 5-1/2" x 96" or

  1-1/2" x 5-1/2" x 192"

  Ribbed rail.
- **POST** 5" × 5" × 84"



#### 2 in. X 6 in. Large Rail

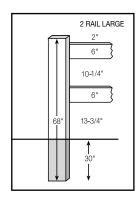
Select one of the available colors

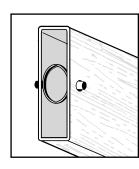
■ Arctic Blend ■ Brazilian Blend
■ Sierra Blend ■ Weathered Blend

For colors, add color letters to item number: Arctic Blend (AC4), Brazilian Blend (BR4), Sierra Blend (SB4), Weathered Blend (WB4).

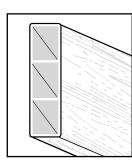
			(VVD4).
	PRODUCT		
QUANTITY	NUMBER	DESCRIPTION	
RAILS 2 IN. X	6 IN. LARGE RA	IL	
	809072	CertaGrain 2 in. x 6 in. x 72 in. Rail Ribbed	
	809144	CertaGrain 2 in. x 6 in. x 144 in. Rail Ribbed	
POSTS			
	74121	2 Rail Large CertaGrain Corner Post 5 in. x 5 in. x 68 in.	
	74122	2 Rail Large CertaGrain Line Post 5 in. x 5 in. x 68 in.	
	74123	2 Rail Large CertaGrain End Post 5 in. x 5 in. 68 in.	
	759068	CertaGrain Blank Post Heavy Wall 5 in. x 5 in. x 68 in.	
CAPS			
	60783P	Lock Rings (order 2 per rail) Qty: 24	
	70459	Textured New England Cap 5 in. x 5 in.	
	70444	CertaGrain Flat Top Cap Ext 5 in. x 5 in.	
<b>GATES RAILS</b>	2 IN. 6 IN. LARG	SE RAIL GATES (GATES DO NOT INCLUDE RAILS)	
	70095	Aluminum 5 in. x 5 in. x 94 in. Gate Post Stiffener	
	72226	CertaGrain 2 Rail Style (builds up to 6 ft. gate) hardware included	
	27636	Double Drive Drop Pin Kit	

Note: Post centers for CertaGrain Post and Rail fence in Arctic Blend, Brazilian Blend, Sierra Blend and Weathered Blend are 6' on center.





THE LOCK RING SECURES THE RAIL INSIDE THE POST.



2" x 6" RIBBED ONLY.

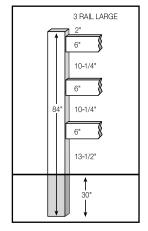
### 2 in. X 6 in. Large Rail

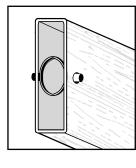
Select one of the available colors
■ Arctic Blend ■ Brazilian Blend
■ Sierra Blend ■ Weathered Blend

For colors, add color letters to item number: Arctic Blend (AC4), Brazilian Blend (BR4), Sierra Blend (SB4), Weathered Blend (WB4).

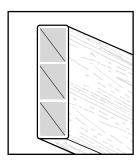
	PRODUCT		(VVD4).
QUANTITY	NUMBER	DESCRIPTION	
RAILS 2 IN. X	6 IN. LARGE RAI	L	
	809072	CertaGrain 2 in. x 6 in. x 72 in. Rail Ribbed	
	809144	CertaGrain 2 in. x 6 in. x 144 in. Rail Ribbed	
POSTS			
	74131	3 Rail Large CertaGrain Corner Post 5 in. x 5 in.x 84 in.	
	74132	3 Rail Large CertaGrain Line Post 5 in. x 5 in. x 84 in.	
	74133	3 Rail Large CertaGrain End Post 5 in. x 5 in. x 84 in.	
	759084	CertaGrain Blank Post 5 in. x 5 in. x 84 in.	
CAPS			
	70444	CertaGrain Flat Top Cap Ext 5 in. x 5 in.	
	70459	Textured New England Cap 5 in. x 5 in.	
	60783P	Lock Rings (order 2 per rail) Qty: 24	
GATES RAILS 2 IN. X 6 IN. LARGE RAIL (GATES DO NOT INCLUDE RAILS)			
	70095	Aluminum 5 in. x 5 in. x 94 in. Gate Post Stiffener	
	72238	CertaGrain 3 Rail Style (builds up to 8 ft. gate) hardware included	
	809095	2 in. x 6 in. x 95 in. Rail	
	27636	Double Drive Drop Pin Kit	

Note: Post centers for CertaGrain Post and Rail fence in Arctic Blend, Brazilian Blend, Sierra Blend and Weathered Blend are 6' on center.





THE LOCK RING SECURES THE RAIL INSIDE THE POST.



2" x 6" RIBBED ONLY.

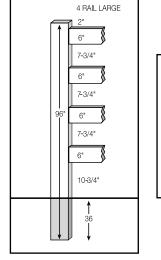
### 2 in. X 6 in. Large Rail

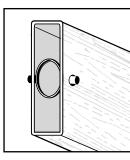
Select one of the available colors
■ Arctic Blend ■ Brazilian Blend
■ Sierra Blend ■ Weathered Blend

For colors, add color letters to item number: Arctic Blend (AC4), Brazilian Blend (BR4), Sierra Blend (SB4), Weathered Blend (WB4).

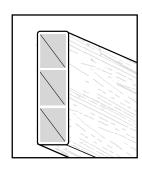
	PRODUCT		
QUANTITY	NUMBER	DESCRIPTION	
RAILS 2 IN. X	6 IN. LARGE RA	dL	
	809072	CertaGrain 2 in. x 6 in. x 72 in. Rail Ribbed	
	809144	CertaGrain 2 in. x 6 in. x 144 in. Rail Ribbed	
POSTS			
	74141	4 Rail Large CertaGrain Corner Post 5 in. x 5 in. x 96 in.	
	74142	4 Rail Large CertaGrain Line Post 5 in. x 5 in. x 96 in.	
	74143	4 Rail Large CertaGrain End Post 5 in. x 5 in. x 96 in.	
	759096	CertaGrain Blank Post Heavy Wall 5 in. x 5 in. x 96 in.	
CAPS			
	70459	Textured New England Cap 5 in. x 5 in.	
	70444	CertaGrain Flat Top Cap Ext 5 in. x 5 in.	
	60783P	Lock Rings (order 2 per rail) Qty: 24	
GATES RAILS 2 IN. X 6 IN. LARGE RAIL (GATES DO NOT INCLUDE RAILS)			
	70095	Aluminum 5 in. x 5 in. x 94 in. Gate Post Stiffener	
	72248	CertaGrain 4 Rail Style (builds up to 8 ft. gate) hardware included	
	809095	2 in. x 6 in. x 95 in. Rail	
	27636	Double Drive Drop Pin Kit	

Note: Post centers for CertaGrain Post and Rail fence in Arctic Blend, Brazilian Blend, Sierra Blend and Weathered Blend are 6' on center.



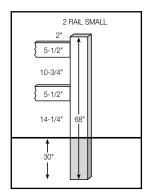


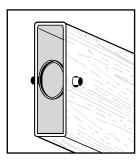
THE LOCK RING SECURES THE RAIL INSIDE THE POST.



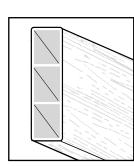
2" x 6" RIBBED ONLY.

	PRODUCT	
QUANTITY	NUMBER	DESCRIPTION
<b>RAILS 1-1/2 IN</b>	I. X 5-1/2 IN. SMA	ALL RAIL
	779096	CertaGrain Ribbed Rail 1-1/2 in. x 5-1/2 in. x 96 in.
	779192	CertaGrain Ribbed Rail 1-1/2 in. x 5-1/2 in. x 192 in. (minimum order: 25 pc)
POSTS		
	72121	2 Rail Small CertaGrain Corner Post 5 in. x 5 in. x 68 in.
	72122	2 Rail Small CertaGrain Line Post 5 in. x 5 in. x 68 in.
	72123	2 Rail Small CertaGrain End Post 5 in. x 5 in. x 68 in.
	759068	CertaGrain Blank Post Heavy Wall 5 in. x 5 in. x 68 in.
CAPS		
	70459	Textured New England Cap 5 in. x 5 in.
	70444	CertaGrain Flat Top Cap Ext 5 in. x 5 in.
	60783P	Lock Rings (order 2 per rail) Qty: 24
<b>GATES 1-1/2 II</b>	N. X 5-1/2 IN. SM	ALL RAIL GATES (GATES DO NOT INCLUDE RAILS)
	70095	Aluminum 5 in. x 5 in. x 94 in. Gate Post Stiffener
	72126	CertaGrain 2 Rail Style (builds up to 6 ft. gate) hardware included
	27636	Double Drive Drop Pin Kit



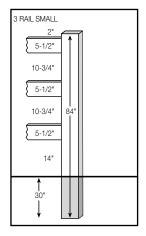


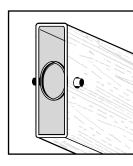
THE LOCK RING SECURES THE RAIL INSIDE THE POST.



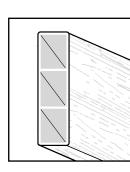
1-1/2" x 5-1/2" RIBBED ONLY.

PRODUCT			
NUMBER	DESCRIPTION		
RAILS 1-1/2 IN. X 5-1/2 IN. SMALL RAIL			
779096	CertaGrain Ribbed Rail 1-1/2 in. x 5-1/2 in. x 96 in.		
779192	CertaGrain Ribbed Rail 1-1/2 in. x 5-1/2 in. x 192 in. (minimum order: 25 pc)		
72131	3 Rail Small CertaGrain Corner Post 5 in. x 5 in. x 84 in.		
72132	3 Rail Small CertaGrain Line Post 5 in. x 5 in. x 84 in.		
72133	3 Rail Small CertaGrain End Post 5 in. x 5 in. x 84 in.		
759084	CertaGrain Blank Post 5 in. x 5 in. x 84 in.		
70459	Textured New England Cap 5 in. x 5 in.		
70444	CertaGrain Flat Top Cap Ext 5 in. x 5 in.		
60783P	Lock Rings (order 2 per rail) Qty: 24		
N. X 5-1/2 IN. SM	1ALL RAIL GATES (GATES DO NOT INCLUDE RAILS)		
70095	Aluminum 5 in. x 5 in. x 94 in. Gate Post Stiffener		
72138	CertaGrain 3 Rail Style (builds up to 8 ft. gate) hardware included		
27636	Double Drive Drop Pin Kit		
	NUMBER  N. X 5-1/2 IN. SM. 779096 779192  72131 72132 72133 759084  70459 70444 60783P  N. X 5-1/2 IN. SM. 70095 72138		



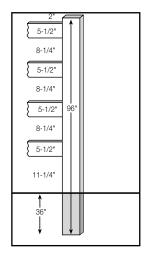


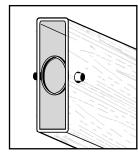
THE LOCK RING SECURES THE RAIL INSIDE THE POST.



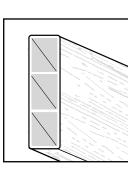
1-1/2" x 5-1/2" RIBBED ONLY.

	PRODUCT	
QUANTITY	NUMBER	DESCRIPTION
<b>RAILS 1-1/2 IN</b>	. X 5-1/2 IN. SMA	ALL RAIL
	779096	CertaGrain Ribbed Rail 1-1/2 in. x 5-1/2 in. x 96 in.
	779192	CertaGrain Ribbed Rail 1-1/2 in. x 5-1/2 in. x 192 in. (minimum order: 25 pc)
POSTS		
	72141	4 Rail Small CertaGrain Corner Post 5 in. x 5 in. x 96 in.
	72142	4 Rail Small CertaGrain Line Post 5 in. x 5 in. x 96 in.
	72143	4 Rail Small CertaGrain End Post 5 in. x 5 in. x 96 in.
	759096	CertaGrain Blank Post Heavy Wall 5 in. x 5 in. x 96 in.
CAPS		
	70459	Textured New England Cap 5 in. x 5 in.
	70444	CertaGrain Flat Top Cap Ext 5 in. x 5 in.
	60783P	Lock Rings (order 2 per rail) Qty: 24
<b>GATES 1-1/2 II</b>	N. X 5-1/2 IN. SM.	ALL RAIL GATES (GATES DO NOT INCLUDE RAILS)
	70095	Aluminum 5 in. x 5 in. x 94 in. Gate Post Stiffener
	72148	CertaGrain 4 Rail Style (builds up to 8 ft. gate) hardware included
	27636	Double Drive Drop Pin Kit

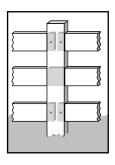




THE LOCK RING SECURES THE RAIL INSIDE THE POST.



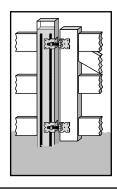
1-1/2" x 5-1/2" RIBBED



RAIL ENDS ARE ALTERNATED
BETWEEN POSTS TO INCREASE
STRENGTH AND DURABILITY.

8' RAILS ARE AVAILABLE FOR GATES
AND SHORT SECTIONS.

LOCK RING SECURES RAIL INSIDE POST.



GATE POSTS AND END POSTS ARE FILLED WITH CONCRETE AND REBAR TO ENSURE STABILITY OF THE GATE. ALL POSTS ARE NORMALLY SET IN CONCRETE.

For current full truckload pricing of Post & Rail products, contact your Bufftech Sales Representative.

#### TRUCKLOAD CALCULATION\*

TRUCKLOAD CALCULATIONS FIGURED IN LINEAL FEET AND ARE BASED ON 8' POST CENTERS

1-1/2" x 5-1/2" RAILS 2" x 6" RAILS
-------------------------------------

**2 RAIL** 9152' — **3 RAIL** 6656' 4928' **4 RAIL** 5408' 4032'

\*APPROXIMATE AMOUNT OF MATERIAL PER TRUCKLOAD INCLUDING RAILS, POSTS, GATES, CAPS, AND OTHER MISCELLANEOUS MATERIAL.

		For colors, add color letters to item number: Almond (AL), Clay (C).
0	PRODUCT	D TO OD IOT IO I
QUANTITY		DESCRIPTION
POSTS - BI	649038	X 4 IN. POSTS  Blank Post 4 x 4 x 38
	649044	Blank Post 4 in x 4 in, x 44 in.
	649048	Blank Post 4 in. x 4 in. x 48 in.  Blank Post 4 in. x 4 in. x 48 in.
	649051	Blank Post 4 in. x 4 in. x 51-1/2 in.
	649064	Blank Post 4 in. x 4 in. x 64 in.  Blank Post 4 in. x 4 in. x 64 in.
	649075	Blank Post 4 in. x 4 in. x 75 in.
	649075	Blank Post 4 in. x 4 in. x 84 in.  Blank Post 4 in. x 4 in. x 84 in.
	649084	Blank Post 4 in. x 4 in. x 90 in.  Blank Post 4 in. x 4 in. x 90 in.
	649144	
DOSTS - PI		Blank Post 4 in. x 4 in. x 144 in. (min.quantity 60)  AR WALL 5 IN, X 5 IN. POSTS
FO313 - BI	539068	Blank Post 5 in. x 5 in. x 68 in.
	539072	Blank Post 5 in. x 5 in. x 72 in.
	539078	Blank Post 5 in. x 5 in. x 78 in.
	539084	Blank Post 5 in. x 5 in. x 84 in.
	539090	Blank Post 5 in. x 5 in. x 90 in.
	539096	Blank Post 5 in. x 5 in. x 96 in.
	539108	Blank Post 5 in. x 5 in. x 107 in.
POSTS - BI		WALL 5 IN. X 5 IN. POSTS
10010 0	679096	Blank Post Heavy Wall 5 in. x 5 in. x 96 in.
	679108	Blank Post Heavy Wall 5 in. x 5 in. x 107 in.
	679132	Blank Post Heavy Wall 5 in. x 5 in. x 132 in.
FENCE PIC	KETS: 7/8 IN	. X 1-1/2 IN. UNDRILLED PICKETS
	319048	Picket 7/8 in. x 1-1/2 in. x 48 in.
	319060	Picket 7/8 in. x 1-1/2 in. x 59-5/8 in.
	319072	Picket 7/8 in. x 1-1/2 in. x 71-5/8 in.
	319096	Picket 7/8 in. x 1-1/2 in. x 96 in.
FENCE PIC	KETS: 7/8 IN.	X 3 IN UNDRILLED PICKETS
	349048	Picket 7/8 in. x 3 in. x 48 in.
	349060	Picket 7/8 in. x 3 in. x 59-5/8 in.
	349072	Picket 7/8 in. x 3 in. x 71-5/8 in.
	349096	Picket 7/8 in. x 3 in. x 96 in.
FENCE PIC	•	. X 6 IN. RIBBED PICKET
	359051	Picket 7/8 in. x 6 in. x 51-5/8 in. Ribbed
	359063	Picket 7/8 in. x 6 in. x 63-5/8 in. Ribbed
	359071	Picket 7/8 in. x 6 in. x 71-1/2 in. Ribbed
	359096	Picket 7/8 in. x 6 in. x 96 in. Ribbed

#### Extruded

Select one of the available colors
■ Almond ■ Clay ■ White

For colors, add color letters to item number: Almond (AL), Clay (C).

	DDODLIGT	For colors, add color letters to	item num	ber: Almoni	d (AL), Clay (C).
QUANTITY	PRODUCT NUMBER	DESCRIPTION			
RAILS - BLA		DECOM! HOW			
	289072	2 in. x 4 in. Blank (actual size 1-3/4 in. x 3-1/2 in.) x 71-1/	′2 in.		
	289096	2 in. x 4 in. Blank (actual size 1-3/4 in. x 3-1/2 in.) x 95-1,	/2 in.		
POST CAPS	AND COVERS				
	70401	Post Base Trim Cover 4 in. x 4 in. (2 pc)			
	70450	Textured Finish Decorative Post Trim 4 in. x 4 in.			Of ming
	70484	Decorative New England Post Trim Cover 5 x 5			Wan E
	70480	Porch Post 4 in. x 4 in. Trim (4 pc)			
	70407	Porch Post 5 in. x 5 in. Trim (4 pc)	Decorative	e Base Trim	Tie-Down Trim
	70409	Gothic Cap Ext 4 in. x 4 in.			
	70411	Flat Cap Int 4 in. x 4 in.			
	70492	Ball Cap 4 in. x 4 in.			
	70414	Flat Cap Ext 4 in. x 4 in.		Ext	Int Ball
	70426	New England Cap 4 in. x 4 in.		Flat Cap	Flat Cap Cap
	70493	Ball Cap 5 in. x 5 in.			$\wedge$
	70416	Gothic Cap Ext 5 in. x 5 in.		<b>&lt;</b>	. 512
	70417	Flat Cap Int 5 in. x 5 in.			$\forall$
	70418	Flat Cap Ext 5 in. x 5 in.		New England	Gothic
	70427	New England Cap Ext 5 in. x 5 in.		Cap	Сар
MISCELLAN	EOUS HARDW.				
	60783P	Lock Rings (order 2 per rail) Qty: 24			
	70776P	5/16 in. x 3/4 in. Hex Washer Head Screw Qty: 100			
	70822P	3/4 in. Rail Plug Qty: 25			
	70798P	Bullet Clips Qty: 100		Danaaca (B	
	70787P	#8 x 1-1/2 in. Stainless Steel Screw Qty: 100		<b>3</b>	
	70791P	#8 x 3/4 in. Stainless Steel Screw Qty: 100		\$	
	70792P	Snap Cap Washer Qty: 100	Snap Cap	Screw	Snap Cap
	70793P	Snap Cap Qty: 100			Washer
	70814	12 Picket Hardware Bag			
	71100P	Rebar Separator Clip (4 pair/bag)			
REINFORCE	MENT CHANNI				
	70074	Aluminum Channel (1-1/4 in.) 2 in. x 4 in. x 71 in.			
	70075	Aluminum Channel (1-1/4 in.) 2 in. x 4 in. x 95 in.	D. 'I		
	70192	Aluminum Reinforcement Channel x 92 in. for 3-1/2 in. S			
	70292	Aluminum Reinforcement Channel x 92 in. or 2 in. x 4 in			\A/' 1 <b>7</b>
	70092	Steel Reinforcement Channel x 92 in. for 2 in. x 4 in. (re system)	quired for	top rail of	Wind∠one
	70090	Steel Reinforcement Channel x 92 in. for 2 in. x 6 in. Rai	I		
	70093F	Steel Reinforcement Channel x 90-3/4 in. for 1-1/2 in. $x$	5-1/2 in. R	ail	
	70094	Steel Reinforcement Channel 92 in. Length for 2 in. x 6			Mid Rail
Note: Reinfor	cement channel	for routed rails: refer to appropriate fence style or railing	style for a	application.	

	omponents Post Caps	Extruded
	PRODUCT	
QUANTITY	NUMBER	DESCRIPTION
5 IN. SOLAR	CAP WITH 4	N. ADAPTER
	840031	Solar Post Cap with 4 in. Adapter (White)
	840032	Solar Post Cap with 4 in. Adapter (Black)



Components

5 in. Solar Post Cap with 4 in. Adapter

### Components Mounting Brackets

#### Extruded

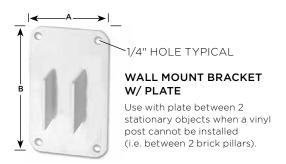
,		
	PRODUCT	
QUANTITY	NUMBER	DESCRIPTION
MOUNTING I	BRACKETS (FO	OR ALTERNATE INSTALLATION METHODS)
	71313	Wall Mount (7/8 in.) with Plate 2 in. x 4 in.
	71314	Wall Mount (7/8 in.) No Plate 2 in. x 4 in.
	71316	Wall Mount (1-1/4 in.) No Plate 2 in. x 4 in.
	71317	Wall Mount with Plate 2 in. x 6 in.
	71318	Wall Mount No Plate 2 in. x 6 in.
	71319	Wall Mount with Plate 1-1/2 in. x 5-1/2 in.
	71320	Wall Mount No Plate 1-1/2 in.
	71321	Wall Mount with Plate 1-1/2 in. x 1-1/2 in.

#### Components Mounting Brackets

#### Extruded

#### WALL MOUNTING BRACKETS

PRODUCT		DIMENSIONS					
NUMBER	DESCRIPTION & USAGE	Α	В	С	D	E	
71313	Wall mount w/ plate (7/8") for 2 x 4 for use in all 2 x 4 rails that accept 7/8" pickets. Use also for traditional picket styles w/ $2 \times 4$ rails.	3"	5"	1-1/2"	1-1/2"	1-1/2"	
71314	Wall mount w/ no plate $(7/8")$ for 2 x 4 (same as above.)	-	-	1-1/2"	1-1/2"	1-1/2"	
71316	Wall mount w/ no plate (1-1/4") for 2 x 4 for use in all 2 x 4 rails that accept 1-1/4" pickets.	-	-	1-1/4"	1-1/4"	2"	
71317	Wall mount w/ plate for 2 x 6 use for 2 x 6 applications.	3"	7"	1-3/4"	1-3/4"	1-3/4"	
71318	Wall mount w/ no plate for 2 x 6 (same as above)	-		1-3/4"	1-3/4"	1-3/4"	
71319	Wall mount w/ plate 1-1/2" x 5-1/2" use with 1-1/2" x 5-1/2" rails.	2-1/2"	6-1/2"	1-1/4"	1-1/4"	1-1/8"	
71320	Wall mount w/ no plate for 1-1/2" use with 1-1/2" $\times$ 5-1/2" or for 1-1/2" $\times$ 1-1/2" accent fence rails.	_	_	1-1/4"	1-1/4"	1-1/8"	
71321	Wall mount w/ plate for 1-1/2" x 1-1/2" use for 1-1/2" x 1-1/2" accent rails.	2-1/2"	2-1/2"	1-1/4"	1-1/4"	1-1/8"	





## WALL MOUNT BRACKET W/ NO PLATE

Use wall mount bracket with no plate when attaching fence or railing to a wall and running into a vinyl post.

#### Extruded

	PRODUCT	
QUANTITY	NUMBER	DESCRIPTION
BLANK RAILS		N. D. J. J. (D. 1) 0' 4' 711/0' D. ("J. 0) 170
	289072P	Non-Routed (Blank) 2 in. x 4 in. x 71-1/2 in. Profile Qty: 138
	289096P	Non-Routed (Blank) 2 in. x 4 in. x 95-1/2 in. Profile Qty: 138
	289192P	Non-Routed (Blank) 2 in. x 4 in. x 192 in. Profile Qty: 138
	290095P	Lattice Accent Rail (Blank) 2 in. x 3-1/2 in. x 95 in. Qty: 120
	290144P	Non-Routed (Blank) 2 in. x 3-1/2 in. x 144 in. Profile Qty: 120
	290192P	Non-Routed (Blank) 2 in. x 3-1/2 in. x 192 in. Profile Qty: 120
	219074P	Non-Routed (Blank) 2-1/2 in. x 4 in. x 74-1/2 in. Profile Qty: 80
	569192NP	Non-Drilled (Blank) 1-1/2 in. x 5-1/2 in. x 192 in. Profile Qty: 104
	589192NP	Non-Drilled (Blank) 2 in. x 6 in. x 192 in. Profile Qty: 84
BLANK RAILS		New Devited (Disply 2 in 4 in OF 1/2 in Colort Codes Dustile Ot 170
	909096P	Non-Routed (Blank) 2 in. x 4 in. x 95-1/2 in. Select Cedar Profile Qty: 138
	729095P	Non-Routed (Blank) 2 in. x 3-1/2 in. x 94-1/2 in. CertaGrain Profile Qty: 120
DICKETS SMO	719074P	Non-Routed (Blank) 2-1/2 in. x 4 in. x 74-1/2 in. CertaGrain Profile Qty: 80
PICKETS SMO	319096P	7/8 in. x 1-1/2 in. x 96 in. Picket Qty: 506
·	319144P	7/8 in. x 1-1/2 in. x 30 in. Picket Qty: 500
	319192P	7/8 in. x 1-1/2 in. x 192 in. Picket Qty: 506
	349096P	7/8 in. x 3 in. x 96 in. Picket Qty: 276
·	349144P	7/8 in. x 3 in. x 144 in. Picket Qty: 276
·	349192P	7/8 in. x 3 in. x 192 in. Picket Qty: 276
	359144P	7/8 in. x 6 in. x 144 in. Picket Qty: 196
	359192P	7/8 in. x 6 in. x 192 in. Picket Qty: 196
	469126P	7/8 in. x 7 in. x 125-5/8 in. Tongue and Groove Picket Qty: 138
	469120P 469192P	7/8 in. x 7 in. x 192 in. Torigue and Groove Picket Qty: 138
	479192P	
	389144P	5/8 in. x 11-3/8 in. x 192 in. Tongue and Groove Picket Qty: 128
PICKETS TEXT		1-1/2 in. x 1-1/2 in. x 144 in. TW Picket Qty: 378
FICKLIS ILX	769126P	7/8 in. x 7 in. x 125-5/8 in. Tongue and Groove CertaGrain Picket Qty: 138
	929072P	7/8 in. x 3 in. x 71-5/8 in. Select Cedar Picket Qty: 480
POSTS SMOO		-,
	649075P	4 in. x 4 in. x 75 in. Post Qty: 60
	649084P	4 in. x 4 in. x 84 in. Post Qty: 60
	649090P	4 in. x 4 in. x 90 in. Post Qty: 60
	649096P	4 in. x 4 in. x 96 in. Post Qty: 60
	649144P	4 in. x 4 in. x 144 in. Post (White only) Qty: 60
	649192P	4 in. x 4 in. x 192 in. Post Qty: 60
	539078P	Regular Wall 5 in. x 5 in. x 78 in. Post Qty: 48
	539084P	Regular Wall 5 in. x 5 in. x 84 in. Post Qty: 48
	539096P	Regular Wall 5 in. x 5 in. x 96 in. Post Qty: 48
	539108P	Regular Wall 5 in. x 5 in. x 107 in. Post Qty: 48
	539192P	Regular Wall 5 in. x 5 in. x 192 in. Post Qty: 48
	679096P	Heavy Wall 5 in. x 5 in. x 96 in. Post Qty: 48
	679108P	Heavy Wall 5 in. x 5 in. x 107 in. Post Qty: 48
	679132P	Blank Post Heavy Wall 5 in. x 5 in. x 132 in. Qty: 48
POSTS TEXTU	JRED	
	759096P	CertaGrain Privacy 5 ft. Blank Post 5 in. x 5 in. x 96 in. Qty: 48
	759108P	CertaGrain Privacy 6 ft. Blank Post 5 in. x 5 in. x 107 in. Qty: 48
END CHANNE		
	17961P	End Channel 5/8 in. x 1 in. x 60-7/8 in. Qty: 768
	17991P	Lattice Channel 5/8 in. x 1 in. x 90-3/4 in. Qty: 768
	16959P	End Channel 7/8 in. x 1 in. x 59-7/8 in. Qty: 768
END CHANNE		T + 15 10 17/0' 1' 50 7/0' 0' 700
	26960P	Textured End Channel 7/8 in. x 1 in. x 59 7/8 in. Qty: 768

26960P Textured End Channel 7/8 in. x 1 in. x 59 7/8 in. Qty: 768

Note: Not all profiles are available in all colors. Call for color availability and order requirements.

The routing template is primarily for use in the field. The kits contain a number of templates that allow the installer to rout a variety of holes that will accept the fence or railing profiles.

This system is ideal for situations which require stepping or racking, as well as transitions from one height or style to another.

In addition to the template kit, either a fixed base or a plunge router is required. The plunge router will require a 5/8" router template guide (purchase from your local tool dealer).

The fixed base router will require a 5/8" bearing (supplied in the template kit).

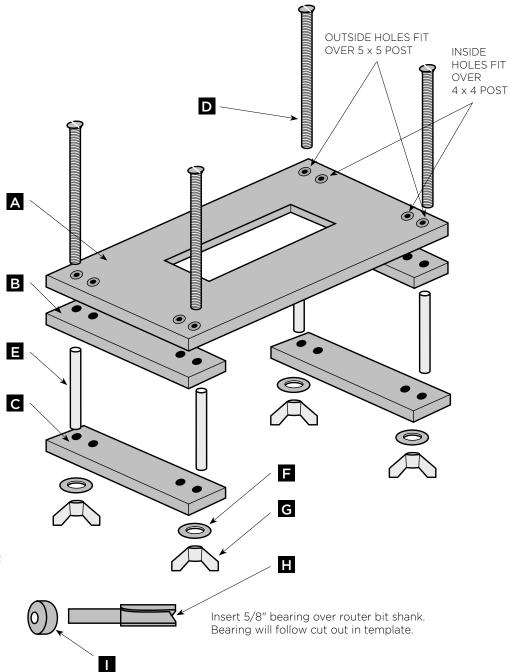
#### **CAUTION!**

Follow manufacturer's recommendations for safe operating procedures.

#### Important!

Routing templates have been specifically designed to be used with either a 5/8" bearing (fixed base router), or a 5/8" template guide (plunge router) and a 3/8" router blade with a 1/4" shank.

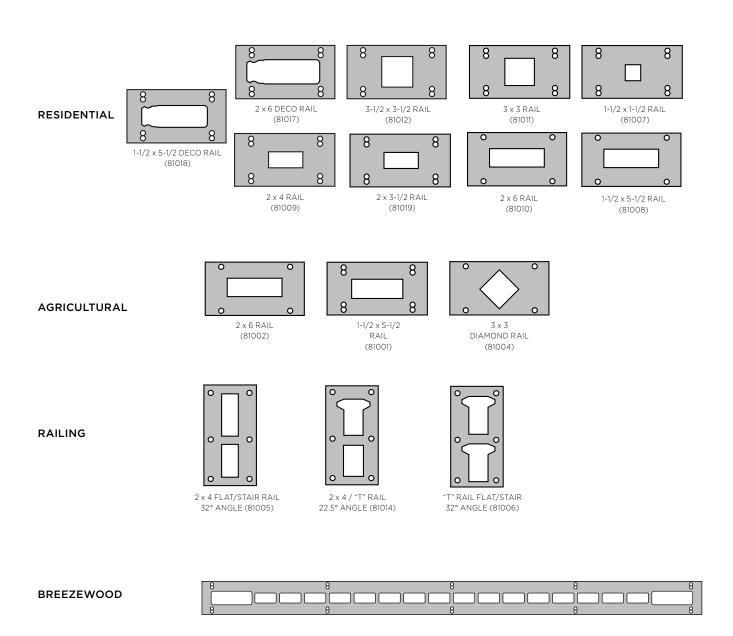
Any substitutions may result in an improper hole size or corner radius that could adversely affect the fit between the rail and post.



- A ROUTING TEMPLATE
- B 1-1/8" TEMPLATE SPACER PLATE
- C 1-1/2" TEMPLATE SPACER PLATE
- D 1/4" -20 x 6" BOLTS
- **E** 3/8" OD PLEXI TUBE
- 1/4" FLAT WASHER
- G 1/4" -20 WING NUT
- H 3/8" ROUTER BIT W/ 1/4" SHANK
- 5/8" BEARING W/ 1/4" ID OPENING

	OLIANITITY/	PRODUCT	DECCRIPTION
_	QUANTITY	NUMBER	DESCRIPTION
		81041	Complete Routing Kit Package
		81044	Residential Routing Kit (9 black templates)
		81042	Agricultural Routing Kit (4 white templates)
		81063	Breezewood Template Kit (1 black template)

Note: Each template cut is designed to be 1/8 in. larger than the finished cut. This is to allow the template guide or bearing to follow the shape of the cut. Each kit comes in a carrying case suitable for field use.



Each template cut out is designed to be 1/8" larger than the finished cut. This is to allow the template guide or bearing to follow the shape of the cut out.

Each kit comes in a carrying case suitable for field use

## Before You Begin Make Sure You Have All the Pieces You Need

## POST SUPPORT KITS IN CONCRETE AND WOOD OPTIONS

#### screw alling plate railing plate support plate support plate EZ set bracket EZ set bracket wall mount bracket wall mount bracket EZ set bracket EZ set bracket - concrete anchors deck concrete surface substructure


#### POST SUPPORT HEIGHT

CONCRETE

Railing system	Flat	Stair
3' Wood	43-1/2"	54"
3' Concrete	37-1/2"	48"
3-1/2' Wood	49-1/2"	54"
3-1/2' Concrete	43-1/2"	48"

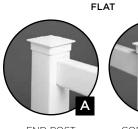
#### YOUR POST SUPPORT KIT SHOULD INCLUDE: (WOOD POST

SUPPORT KIT SHOWN FOR ILLUSTRATION)



WOOD

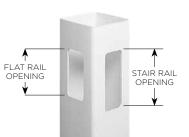
### **POSTS**




END POST CORNER POST



LINE POST 45° LINE POST



FLAT TO STAIR CORNER LEFT



STAIR

FLAT TO STAIR LINE POST



FLAT TO STAIR CORNER RIGHT



END POST STAIR



LINE POST STAIR

STAIR POSTS HAVE WIDENED **OPENINGS** TO ACCEPT STAIR ANGLES SEE POST PHOTO BELOW FOR DETAIL.





"T"- RAII (FLAT)

KINGSTON

(45°)



"T"- RAII (STAIR)

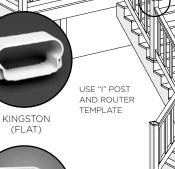


T"- RAII (ROUND COLUMN)



"T"- RAIL TRIM (45°)





KINGSTON STAIR (FIELD CUT)



KINGSTON (22-1/2° LEFT)



KINGSTON (22-1/2° RIGHT)



KINGSTON COLUMN

POST CENTERS

4 x 4 = 72" (6' WIDE) 4 x 4 = 96" (8' WIDE)

4 x 4 = 120" (10' WIDE)

**PRODUCT** QUANTITY NUMBER DESCRIPTION RAILING BOXED SECTION (includes A,B,C,D, E) Posts and caps sold separately. 3 ft. x 6 ft. Kingston (Flat) Boxed Kit, Square Balusters 285006 3 ft. x 6 ft. Kingston (Flat) Boxed Kit, Traditional Balusters 285206 285008 3 ft. x 8 ft. Kingston (Flat) Boxed Kit, Square Balusters 285208 3 ft. x 8 ft. Kingston (Flat) Boxed Kit, Traditional Balusters 285010 3 ft. x 10 ft. Kingston (Flat) Boxed Kit, Square Balusters 285210 3 ft. x 10 ft. Kingston (Flat) Boxed Kit, Traditional Balusters Note: Traditional balusters are only available in White and Almond. ROUND ALUMINUM BALUSTER RAIL COMPONENT PACKS - For use with Round Aluminum Balusters (sold separately). Top and bottom rail only (hardware packs sold separately). 286395 6 ft. Kingston Rail Pack - Use with Round Aluminum Balusters 288395 8 ft. Kingston Rail Pack - Use with Round Aluminum Balusters ROUND ALUMINUM BALUSTER COMPONENT PACKS - For use with Round Aluminum Baluster Rail Component Packs (sold separately). Includes 20-3/4 in. Round Aluminum Balusters (15 balusters/6 ft. section and 20 balusters/8 ft section). 33 in. Aluminum Baluster 3/4 in. Pack (20/pack), Round (Flat sections) 362033 4 IN. X 4 IN. POSTS 649538 Blank Post 4 x 4 x 38 POST CAPS (not available in all colors) 70409 Gothic Cap Ext 4 in. x 4 in. 70411 Flat Cap Int 4 in. x 4 in. Ball Cap 4 in. x 4 in. 70492 Flat Cap Ext 4 in. x 4 in. 70414 70426 New England Cap 4 in. x 4 in. **GATES** (hardware included) 3 ft. Kingston Gate Kit, Square Balusters 631011 631012 3 ft. Kingston Gate Kit, Traditional Balusters 631025 3 ft. Gate Kit for Round Aluminum Balusters (Balusters sold separately) Note: Gate kits include (2) 2-1/2 in. x 4 in. up-rights, rails, balusters (Aluminum Balusters sold separately. 60 in. wide gate uses 11 balusters), caps, screws, hinges and latch. POST SUPPORT KITS 71450 Post Support Kit (Concrete), Flat 37-1/2 in. Height Bracketed Post Support Kit (Concrete), Flat (37-1/2 in. actual height) 714610 714615 Mount 36 in. height (includes 4 in. molded PVC guides) Mount Mounting Hardware for Wood and Composite Applications (includes: (4) 5/16-18x1 in 714617 bolts; (4) 5/16-18x6 in. bolts; (8) flat SAE washers; (4) #10x3/4 in. self-drilling screws; (1) post mount leveling plate; (4) 5/16-18 hex nuts; (1) bag of (16) #10x1.000 self-drilling screws (1) instruction sheet) 714618 Mount Mounting Hardware for Concrete Applications (includes: (4) 5/16-18x1" bolts; (8) flat SAE washers; (4) #10x3/4" self-drilling screws; (1) post mount leveling plate; (1) bag of (16) #10x1.000 self-drilling screws) 71455 Post Support Kit (Wood), Flat 42-1/2 in. Height Note: Kits include welded pipe and plate, E-Z Set brackets, railing plate and lock screws, concrete anchors (concrete mount) or bolts (wood mount), nuts and washers. OPTIONAL/EXTRA MATERIAL 704132 Kingston Rail Mount Bracket Pack, Flat 704147 Kingston Rail Mount Bracket Pack, Column 704145 Kingston Rail Mount Bracket Pack, 45 Degrees 704143 Kingston Rail Mount Bracket Pack, 22-1/2 Degrees 70401 Post Base Trim Cover 4 in. x 4 in. (2 pc) 70450 Textured Finish Decorative Post Trim 4 in. x 4 in. VINYL POSTS TO BE SLEEVED OVER STRUCTURAL 4 x 4 WOOD POSTS **TOP RAIL** 3-1/4" × 1-5/8" × 68-1/2" C BOTTOM RAIL 3-1/4" x 1-5/8" x 68-1/2" (6' wide) (6' wide) D 3-7/16 3-1/4" × 1-5/8" × 92-1/2" 3-1/4" x 1-5/8" x 92-1/2" Α (8' wide) (8' wide) 3-1/4" x 1-5/8" x 116-1/2" 3-1/4" x 1-5/8" x 116-1/2" F (10' wide) (10' wide) with aluminum channel. with aluminum channel. В B PICKETS RAIL MOUNT BRACKETS 30-19/32 13 pickets of 4 per section 1-1/2" × 1-1/2" × 33-1/4" **CRUSH BLOCK** С per 6' section. 1 per section 18 pickets of 1-1/2 Ε 1-1/2" x 1-1/2" x 33-1/4" (packed with brackets). 2-7/16" per 8' section. **POST** 23 pickets of

4" x 4" x 38"

1-1/2" × 1-1/2" × 33-1/4"

per 10' section.

	PRODUCT	
QUANTITY	NUMBER	DESCRIPTION
STAIR BOXE	SECTION (inclu	ides A,B,C,D) Posts and caps sold separately.
	286006	3 ft. x 6 ft. Kingston (Stair) Boxed Kit, Square Balusters
	286206	3 ft. x 6 ft. Kingston (Stair) Boxed Kit, Traditional Balusters
	286008	3 ft. x 8 ft. Kingston (Stair) Boxed Kit, Square Balusters
	286208	3 ft. x 8 ft. Kingston (Stair) Boxed Kit, Traditional Balusters
		R RAIL COMPONENT PACKS - For use with Round Aluminum Balusters (sold separately).  dware packs sold separately).
	286396	6 ft. Kingston Rail Pack - Use with Round Aluminum Balusters
	288396	8 ft. Kingston Rail Pack - Use with Round Aluminum Balusters
		R COMPONENT PACKS - For use with Round Aluminum Baluster Rail Component Packs -3/4 in. Round Aluminum Balusters (15 balusters/6 ft. section and 20 balusters/8 ft. section. 31 in. Aluminum Baluster 3/4 in. Pack (20/pack), Round (Stair sections)
4 IN. X 4 IN. F	POSTS	
	649538	Blank Post 4 x 4 x 38
	649544	Blank Post 4 in. x 4 in. x 44 in.
POST CAPS (	not available in a	·
	70409	Gothic Cap Ext 4 in. x 4 in.
	70411	Flat Cap Int 4 in. x 4 in.
	70492	Ball Cap 4 in. x 4 in.
	70414	Flat Cap Ext 4 in. x 4 in.
	70426	New England Cap 4 in. x 4 in.
POST SUPPO		
	71452	Post Support Kit (Concrete), Stair 48 in. Height
	71457	Post Support Kit (Wood), Stair 54 in. Height
		e and plate, E-Z Set brackets, railing plate and lock screws, concrete anchors (concrete ), nuts and washers.
OPTIONAL/E	XTRA MATERIAL	
	704246	Kingston Rail Mount Bracket Pack, Stair/Steep Stair
	389218F	Square Baluster Replacement Pack, 39-1/4" (18 pc)
	371018F	Traditional Baluster Replacement Pack, 33-1/4" (18 pc)
	70401	Post Base Trim Cover 4 in. x 4 in. (2 pc)
	70450	Textured Finish Decorative Post Trim 4 in. x 4 in.

A TOP RAIL

 $3-1/4" \times 1-5/8" \times 68-1/2"$  (6' wide)  $3-1/4" \times 1-5/8" \times 92-1/2"$  (8' wide) with aluminum channel.

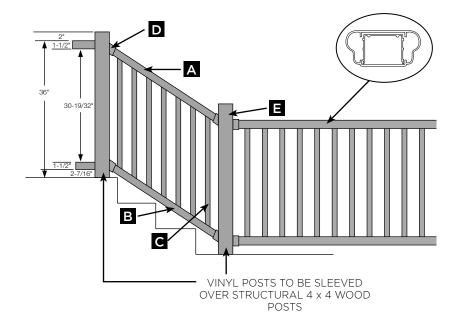
B BOTTOM RAIL

 $3\text{-}1/4" \times 1\text{-}5/8" \times 68\text{-}1/2" \text{ (6' wide)} \\ 3\text{-}1/4" \times 1\text{-}5/8" \times 92\text{-}1/2" \text{ (8' wide)} \\ \text{with aluminum channel.}$ 

PICKETS 32-1/2" BALUSTERS 33-1/4"
10 pieces of 1-1/2" x 1-1/2" x 33-1/4"
per 6' section.
14 pieces of 1-1/2" x 1-1/2" x 33-1/4"
per 8' section.

STAIR RAIL MOUNT BRACKETS
4 per section.

POST
4" × 4" × 44"



**PRODUCT** QUANTITY NUMBER DESCRIPTION RAILING BOXED SECTION (includes A. B. C. D. E) Posts and caps sold separately. 285016 3-1/2 ft. x 6 ft. Kingston (Flat) Boxed Kit, Square Balusters 3-1/2 ft. x 8 ft. Kingston (Flat) Boxed Kit, Square Balusters 285018 3-1/2 ft. x 10 ft. Kingston (Flat) Boxed Kit, Square Balusters 285020 ROUND ALUMINUM BALUSTER RAIL COMPONENT PACKS - For use with Round Aluminum Balusters (sold separately). Top and bottom rail only (hardware packs sold separately). 286395 6 ft. Kingston Rail Pack - Use with Round Aluminum Balusters 288395 8 ft. Kingston Rail Pack - Use with Round Aluminum Balusters ROUND ALUMINUM BALUSTER COMPONENT PACKS - For use with Round Aluminum Baluster Rail Component Packs (sold separately). Includes 20-3/4 in. Round Aluminum Balusters (15 balusters/6 ft. section and 20 balusters/8 ft. section. 39 in. Aluminum Baluster 3/4 in. Pack (20/pack), Round (Flat sections) 362039 4 IN. X 4 IN. POSTS 649544 Blank Post 4 in. x 4 in. x 44 in. POST CAPS (not available in all colors) Gothic Cap Ext 4 in. x 4 in. 70409 Flat Cap Int 4 in. x 4 in. 70411 Ball Cap 4 in. x 4 in. 70492 70414 Flat Cap Ext 4 in. x 4 in. 70426 New England Cap 4 in. x 4 in. **GATES (hardware included)** 631013 3-1/2 ft. Kingston Gate Kit, Square Balusters 3-1/2 ft. Gate Kit for Round Aluminum Balusters (Balusters sold separately) Note: Gate kits include (2) 2-1/2 in x 4 in. up-rights, rails, balusters (Aluminum Balusters sold separately. 60 in. wide gate uses 11 balusters), caps, screws, hinges and latch. POST SUPPORT KITS Post Support Kit (Concrete), Flat 43-1/2 in. Height 71451 714611 Bracketed Post Support Kit (Concrete), Flat (43-1/2 in. actual height) Post Support Kit (Wood), Flat 49-1/2 in. Height 71456 714616 Mount 42 in. height (includes 4" molded PVC guides) 714617 Mount Mounting Hardware for Wood and Composite Applications (includes: (4) 5/16-18x1 in. bolts; (4) 5/16-18x6 in. bolts; (8) flat SAE washers; (4) #10x3/4 in. self-drilling screws; (1) post mount leveling plate; (4) 5/16-18 hex nuts; (1) bag of (16) #10x1.000 self-drilling screws; (1) instruction sheet) Mount Mounting Hardware for Concrete Applications (includes: (4) 5/16-18x1" bolts; (8) flat 714618 SAE washers; (4) #10x3/4" self-drilling screws; (1) post mount leveling plate; (1) bag of (16) #10x1.000 self-drilling screws) Note: Kits include welded pipe and plate, E-Z Set brackets, railing plate and lock screws, concrete anchors (concrete mount) or bolts (wood mount), nuts and washers. OPTIONAL/EXTRA MATERIAL 704132 Kingston Rail Mount Bracket Pack, Flat 704147 Kingston Rail Mount Bracket Pack, Column 704145 Kingston Rail Mount Bracket Pack, 45 Degrees 704143 Kingston Rail Mount Bracket Pack, 22-1/2 Degrees 70401 Post Base Trim Cover 4 in. x 4 in. (2 pc) 70450 Textured Finish Decorative Post Trim 4 in. x 4 in.

TOP RAIL

3-1/4" x 1-5/8" x 68-1/2" (6' wide) 3-1/4" x 1-5/8" x 92-1/2" (8' wide)

with aluminum channel.

**B** PICKETS

13 pickets of 1-1/2" x 1-1/2" x 39-1/4" per 6' section. 18 pickets of 1-1/2" × 1-1/2" × 39-1/4" per 8' section.

**BOTTOM RAIL** 

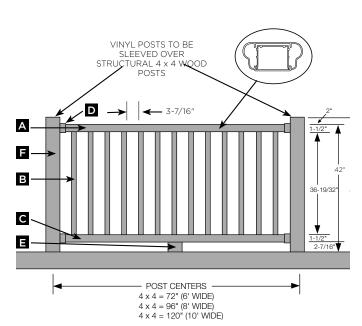
3-1/4" x 1-5/8" x 68-1/2" (6' wide) 3-1/4" x 1-5/8" x 92-1/2" (8' wide) with aluminum channel.

**RAIL MOUNT BRACKETS** 4 per section

**CRUSH BLOCK** 

1 per section (packed with brackets)

**POST** 4" × 4" × 44"



	PRODUCT	
QUANTITY	NUMBER	DESCRIPTION
STAIR BOXED		des A,B,C,D) Posts and caps sold separately.
	286306	3-1/2 ft. x 6 ft. Kingston (Stair) Boxed Kit, Square Balusters
	286308	3-1/2 ft. x 8 ft. Kingston (Stair) Boxed Kit, Square Balusters
		R RAIL COMPONENT PACKS - For use with Round Aluminum Balusters (sold separately).  Iware packs sold separately).
·	286396	6 ft. Kingston Rail Pack - Use with Round Aluminum Balusters
	288396	8 ft. Kingston Rail Pack - Use with Round Aluminum Balusters
		R COMPONENT PACKS - For use with Round Aluminum Baluster Rail Component Packs 3/4 in. Round Aluminum Balusters (15 balusters/6 ft. section and 20 balusters/8 ft. section.
	362037	37 in. Aluminum Baluster 3/4 in. Pack (20/pack), Round (Stair sections)
4 IN. X 4 IN. P		
	649548	Blank Post 4 x 4 x 48
	649544	Blank Post 4 in. x 4 in. x 44 in.
POST CAPS (r	not available in al	•
	70409	Gothic Cap Ext 4 in. x 4 in.
	70411	Flat Cap Int 4 in. x 4 in.
	70492	Ball Cap 4 in. x 4 in.
	70414	Flat Cap Ext 4 in. x 4 in.
	70426	New England Cap 4 in. x 4 in.
POST SUPPOR	RT KITS	
	71452	Post Support Kit (Concrete), Stair 48 in. Height
	71457	Post Support Kit (Wood), Stair 54 in. Height
mount) or bol	ts (wood mount)	and plate, E-Z Set brackets, railing plate and lock screws, concrete anchors (concrete ), nuts and washers.
OPTIONAL/EX	KTRA MATERIAL	
	704246	Kingston Rail Mount Bracket Pack, Stair/Steep Stair
	389218F	Square Baluster Replacement Pack, 39-1/4" (18 pc)
	70401	Post Base Trim Cover 4 in. x 4 in. (2 pc)
	70450	Textured Finish Decorative Post Trim 4 in. x 4 in.

A TOP RAIL

3-1/4" x 1-5/8" x 68-1/2" (6' wide) 3-1/4" x 1-5/8" x 92-1/2" (8' wide) with aluminum channel.

B BOTTOM RAIL

 $3-1/4" \times 1-5/8" \times 68-1/2"$  (6' wide) 3-1/4" x 1-5/8" x 92-1/2" (8' wide) with aluminum channel.

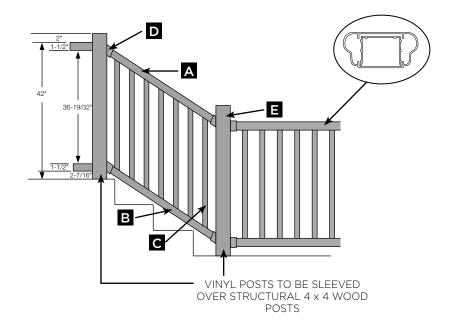
**C PICKETS** 39-1/4"

10 pickets of 1-1/2"  $\times$  1-1/2"  $\times$  39-1/4" per 6' section.

14 pickets of 1-1/2" x 1-1/2" x 39-1/4" per 8' section.

D STAIR RAIL MOUNT BRACKETS 4 per section.

POST 4" × 4" × 44"



QUANTITY	PRODUCT NUMBER	DESCRIPTION
		ncludes A,B, C) Brackets, posts and caps sold separately.
IVAILING BOX	20970	3 ft. x 6 ft. Oxford (Flat) Boxed Kit, Square Balusters
	20472	3 ft. x 6 ft. Oxford (Flat) Boxed Kit, Classic Balusters
	20978	3 ft. x 8 ft. Oxford (Flat) Boxed Kit, Square Balusters
	20480	3 ft. x 8 ft. Oxford (Flat) Boxed Kit, Classic Balusters
	20986	3 ft. x 10 ft. Oxford (Flat) Boxed Kit, Square Balusters (White only)
	20488	3 ft. x 10 ft. Oxford (Flat) Boxed Kit, Classic Balusters (White only)
Note: Classic I		y available in White and Almond.
<b>ROUND ALUM</b>	IINUM BALUSTE	R RAIL COMPONENT PACKS - For use with Round Aluminum Balusters (sold separately).
Top and botto		Iware packs sold separately).
	28614	6 ft. Oxford Rail Pack, Flat
	28814	8 ft. Oxford Rail Pack, Flat
		d Aluminum Balusters R COMPONENT PACKS - For use with Round Aluminum Baluster Rail Component Packs
		3/4 in. Round Aluminum Balusters (15 balusters/6 ft. section and 20 balusters/8 ft. section.)
	362033	33 in. Aluminum Baluster 3/4 in. Pack (20/pack), Round (Flat sections)
4 IN. X 4 IN, P		
	66151	Oxford Corner Post Flat 4 in. x 4 in. x 38 in.
	66152	Oxford Line Post Flat 4 in. x 4 in. x 38 in.
	66153	Oxford End Post Flat 4 in. x 4 in. x 38 in.
	649538	Blank Post 4 x 4 x 38
	66156	Oxford Line Post 45-Degree Line Post 4 in. x 4 in. x 38 in.
POST CAPS (r	not available in al	
	70409	Gothic Cap Ext 4 in. x 4 in.
	70411	Flat Cap Int 4 in. x 4 in.
	70492	Ball Cap 4 in. x 4 in.
	70414	Flat Cap Ext 4 in. x 4 in.
	70426	New England Cap 4 in. x 4 in.
GATES (gates		n. top rails, hardware included)
	631021	3 ft. Oxford Gate Kit, Square Balusters
	631042	3 ft. Oxford Gate Kit, Classic Balusters
Natar Cata liit	631025	3 ft. Gate Kit for Round Aluminum Balusters (Balusters sold separately)
		'2 in. x 4 in. up-rights, rails, balusters (Aluminum Balusters sold separately. 60 in. wide gate s, hinges and latch.
POST SUPPOR		, filliges and lateri.
	71450	Post Support Kit (Concrete), Flat 37-1/2 in. Height
	714610	Bracketed Post Support Kit (Concrete), Flat (37-1/2 in. actual height)
	71455	Post Support Kit (Wood), Flat 42-1/2 in. Height
	714615	Mount 36 in. height (includes 4 in. molded PVC guides)
	714617	Mount Mounting Hardware for Wood and Composite Applications (includes: (4) 5/16-18x1 in.
		bolts; (4) 5/16-18x6 in. bolts; (8) flat SAE washers; (4) #10x3/4 in. self-drilling screws; (1) post mount leveling plate; (4) 5/16-18 hex nuts; (1) bag of (16) #10x1.000 self-drilling screws;
		(1) instruction sheet)
	714618	Mount Mounting Hardware for Concrete Applications (includes: (4) 5/16-18x1" bolts; (8) flat SAE washers; (4) #10x3/4" self-drilling screws; (1) post mount leveling plate; (1) bag of (16)
		#10x1.000 self-drilling screws)
OPTIONAL/EX	XTRA MATERIAL	
	71343	Oxford T-Rail Rail Mount Bracket 4-Pack, 45 Degree
	71344	Oxford T-Rail Rail Mount Bracket 2-Pack, Column
	71348	Oxford T-Rail Rail Mount Bracket 4-Pack, Flat/Line/Level
	70401	Post Base Trim Cover 4 in. x 4 in. (2 pc)
	70450	Textured Finish Decorative Post Trim 4 in. x 4 in.
<b>∆</b> TOP RAIL		
"T" rail x 71-1,	/2" (6' wide)	A
	1/2" (8' wide)	3-1/2"

"T" rail x 119-1/2" (10' wide)

with aluminum channel.

### B PICKETS

14 pickets of 1-1/4" x 1-1/4" x 33-1/4" per 6' section. 19 pickets of 1-1/4" x 1-1/4" x 33-1/4" per 8' section. 24 pickets of 1-1/4" x 1-1/4" x 33-1/4" per 10' section.

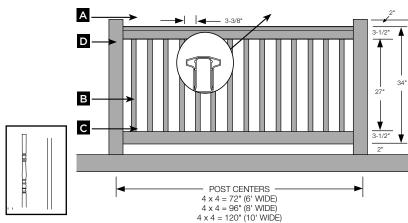
## C BOTTOM RAIL

2 x 4 x 71-1/2" (6' wide) 2 x 4 x 95-1/2" (8' wide)

 $2 \times 4 \times 119$ -1/2" (10' wide) with aluminum channel.

### D POST

4" × 4" × 38"



	PRODUCT	
QUANTITY	NUMBER	DESCRIPTION
RAILING BO		S (includes A, B, C) Brackets, posts and caps sold separately.
	20971	3 ft. x 6 ft. Oxford (Stair) Boxed Kit, Square Balusters
	20473	3 ft. x 6 ft. Oxford (Stair) Boxed Kit, Classic Balusters
	20979	3 ft. x 8 ft. Oxford (Stair) Boxed Kit, Square Balusters
	20481	3 ft. x 8 ft. Oxford (Stair) Boxed Kit, Classic Balusters
		v available in White and Almond.
		TER RAIL COMPONENT PACKS - For use with Round Aluminum Balusters (sold om rail only (hardware packs sold separately).
separatery).	28617	6 ft. Oxford Rail Pack, Stair
	28818	8 ft. Oxford Rail Pack, Stair
ROUND ALL		TER RAIL COMPONENT PACKS - For use with Round Aluminum Balusters (sold
		om rail only (hardware packs sold separately).
·	362031	31 in. Aluminum Baluster 3/4 in. Pack (20/pack), Round (Stair sections)
STEEP STAIR	R (WILL RACK	UP TO 42 DEGREE ANGLE)
	28393	Oxford 6 ft. Rail Pack, Steep Stair
·	28394	Oxford 8 ft. Rail Pack, Steep Stair
·	37159F	Square Baluster 6 ft. Pack, 37-3/4 in.
	37161F	Square Baluster 8 ft. Pack, 37-3/4 in.
4 IN. X 4 IN.		
	66252	Oxford Line Post Stair 4 in. x 4 in. x 48 in.
	66253	Oxford End Post Stair 4 in. x 4 in. x 48 in.
	66558	Oxford End Post Stair (inground) 4 in. x 4 in. x 75 in.
	649548	Blank Post 4 x 4 x 48
	64631L	Oxford Flat to Stair Corner Post Left 4 x 4 x 38
	64631R	Oxford Flat to Stair Corner Post Right 4 x 4 x 38
·	64632	Oxford Flat to Stair Line Post 4 x 4 x 38
POST CAPS	(not available	
	70409	Gothic Cap Ext 4 in. x 4 in.
	70411	Flat Cap Int 4 in. x 4 in.
	70492	Ball Cap 4 in. x 4 in.
	70414	Flat Cap Ext 4 in. x 4 in.
·	70426	New England Cap 4 in. x 4 in.
POST SUPPO		
	71452	Post Support Kit (Concrete), Stair 48 in. Height
	71457	Post Support Kit (Wood), Stair 54 in. Height
OPTIONAL/E	EXTRA MATERI	
	70401	Post Base Trim Cover 4 in. x 4 in. (2 pc)
	71349	Oxford T-Rail Rail Mount Bracket 4-Pack, Stair
	70450	Textured Finish Decorative Post Trim 4 in. x 4 in.

**TOP RAIL** 2" × 4" × 71-1/2" (6' wide)

2" x 4" x 95-1/2" (8' wide) with aluminum channel.

**BOTTOM RAIL** 2" × 4" × 71-1/2" (6' wic

2" x 4" x 71-1/2" (6' wide) 2" x 4" x 95-1/2" (8' wide) with aluminum channel.

PICKETS
11 pieces of 1-1/4" x 1-1/4" x 31-3/4" per 6' section.

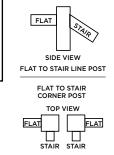
15 pieces of 1-1/4"  $\times$  1-1/4"  $\times$  31-3/4" per 8' section.

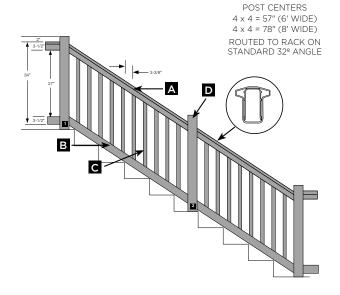
D POST

4" × 4" × 48"

1 FLAT TO STAIR - line post, corner post.

2 STAIR/STEP - line post, end post.

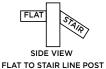




	DDCDUCT	For colors, add color letters to item number: Almond (AL), Clay (C).
QUANTITY	PRODUCT NUMBER	DESCRIPTION
		includes A, B, C) Brackets, posts and caps sold separately.
	20974	3-1/2 ft. x 6 ft. Oxford (Flat) Boxed Kit, Square Balusters
	20476	3-1/2 ft. x 6 ft. Oxford (Flat) Boxed Kit, Classic Balusters
	20982	3-1/2 ft. x 8 ft. Oxford (Flat) Boxed Kit, Square Balusters
	20484	3-1/2 ft. x 8 ft. Oxford (Flat) Boxed Kit, Classic Balusters
	20990	3-1/2 ft. x 10 ft. Oxford (Flat) Boxed Kit, Square Balusters (White only)
		ly available in White and Almond. ER RAIL COMPONENT PACKS - For use with Round Aluminum Balusters (sold separately).
		dware packs sold separately).
	28614	6 ft. Oxford Rail Pack, Flat
	28814	8 ft. Oxford Rail Pack, Flat
		ER COMPONENT PACKS - For use with Round Aluminum Baluster Rail Component Packs
(sold separat		-3/4 in. Round Aluminum Balusters (15 balusters/6 ft. section and 20 balusters/8 ft. section).
GLASS BALLI	362039 ISTER RAILING	39 in. Aluminum Baluster 3/4 in. Pack (20/pack), Round (Flat sections)
OLASS BALO	28513	Oxford 6 ft. Glass Rail Pack, Flat
	71370F	Glass Baluster 6 ft. Pack, 4 in. x 3/8 in. x 38-1/4 in., Flat and Stair (clear)
4 IN. X 4 IN. F	POSTS	, , , , , , , , , , , , , , , , , , , ,
	66161	Oxford Corner Post 4 in. x 4 in. x 44 in.
	66162	Oxford Line Post 4 in. x 4 in. x 44 in.
	66163	Oxford End Post 4 in. x 4 in. x 44 in.
	649544	Blank Post 4 in. x 4 in. x 44 in.
2007.0:5	66166	Oxford Line Post 45-Degree Line Post 4 in. x 4 in. x 44 in.
POST CAPS (	(not available in a	
	70409 70411	Gothic Cap Ext 4 in. x 4 in. Flat Cap Int 4 in. x 4 in.
	70411	Ball Cap 4 in. x 4 in.
	70492 70414	Flat Cap Ext 4 in. x 4 in.
	70426	New England Cap 4 in. x 4 in.
POST SUPPO		New England Cap 4 III. X 4 III.
	71451	Post Support Kit (Concrete), Flat 43-1/2 in. Height
	714611	Bracketed Post Support Kit (Concrete), Flat (43-1/2 in. actual height)
	71456	Post Support Kit (Wood), Flat 49-1/2 in. Height
	714616	Mount 42 in. height (includes 4" molded PVC guides)
	714617	Mount Mounting Hardware for Wood and Composite Applications (includes: (4) 5/16-18x1 in. bolts; (4) 5/16-18x6 in. bolts; (8) flat SAE washers; (4) #10x3/4 in. self-drilling screws; (1) post mount leveling plate; (4) 5/16-18 hex nuts; (1) bag of (16) #10x1.000 self-drilling screws; (1) instruction sheet)
	714618	Mount Mounting Hardware for Concrete Applications (includes: (4) 5/16-18x1" bolts; (8) flat SAE washers; (4) #10x3/4" self-drilling screws; (1) post mount leveling plate; (1) bag of (16) #10x1.000 self-drilling screws)
GATES (gate	s utilize 2 in. x 4	in. top rails, hardware included)
	631023	3-1/2 ft. Oxford Gate Kit, Square Balusters
	631044	3-1/2 ft. Oxford Gate Kit, Classic Balusters
	631026	3-1/2 ft. Gate Kit for Round Aluminum Balusters (Balusters sold separately)
uses 11 balust	ers), caps, screw XTRA MATERIA	
	70401	Post Base Trim Cover 4 in. x 4 in. (2 pc) Output T Pail Mount Proglet 4 Pools Flot (Line (Level
	71348	Oxford T-Rail Rail Mount Bracket 4-Pack, Flat/Line/Level Oxford T-Rail Rail Mount Bracket 4-Pack, 45 Degree
	71343 71344	Oxford 1-kall Rail Mount Bracket 4-Pack, 45 Degree Oxford T-Rail Rail Mount Bracket 2-Pack, Column
	70450	Textured Finish Decorative Post Trim 4 in. x 4 in.
	70430	Textured Fillish Decorative Post Trilli 4 III. X 4 III.
Λ TOP RAIL	i	BOTTOM RAIL
<b>A</b>	1-1/2" (6' wide)	2 x 4 x 95-1/2" (8' wide)
	5-1/2" (8' wide)	2 x 4 x 119-1/2" (10' wide)
"T" rail x 11	9-1/2" (10' wide	with aluminum channel.
with alumi	num channel.	D POST
B PICKETS	ı	4" × 4" × 44" B——>
	of 1-1/4" x 1-1/4" x	
39-1/4"per	6′ section.	3-1/2° V
•	of 1-1/4" x 1-1/4" x	2°
	r 8' section.	
•	of 1-1/4" x 1-1/4" x	POST CENTERS —
39-1/4" pe	r 10' section.	$4 \times 4 = 72^{\circ}$ (6' WIDE)
4		$4 \times 4 = 96"$ (8' WIDE) $4 \times 4 = 120"$ (10' WIDE)
-		777 - 120 (10 WIDL)

**PRODUCT** QUANTITY NUMBER **DESCRIPTION** RAILING BOXED SECTIONS (includes A, B, C) Brackets, posts and caps sold separately. 20975 3-1/2 ft. x 6 ft. Oxford (Stair) Boxed Kit, Square Balusters 20983 3-1/2 ft. x 8 ft. Oxford (Stair) Boxed Kit, Square Balusters Note: Colonial balusters are only available in White and Almond. ROUND ALUMINUM BALUSTER RAIL COMPONENT PACKS - For use with Round Aluminum Balusters (sold separately). Top and bottom rail only (hardware packs sold separately). 28617 6 ft. Oxford Rail Pack, Stair 8 ft. Oxford Rail Pack, Stair 28818 ROUND ALUMINUM BALUSTER COMPONENT PACKS - For use with Round Aluminum Baluster Rail Component Packs (sold separately). Includes 20-3/4 in. Round Aluminum Balusters (15 balusters/6 ft. section and 20 balusters/8 ft. section). 362037 37 in. Aluminum Baluster 3/4 in. Pack (20/pack), Round (Stair sections) **GLASS BALUSTER RAILING** Oxford 6 ft. Rail Pack 28517 71370F Glass Baluster 6 ft. Pack, 4 in. x 3/8 in. x 38-1/4 in., Flat and Stair (clear) STEEP STAIR (WILL RACK UP TO 42 DEGREE ANGLE) Oxford 6 ft. Rail Pack, Steep Stair 28393 28394 Oxford 8 ft. Rail Pack, Steep Stair 37159F Square Baluster 6 ft. Pack, 37-3/4 in. 37161F Square Baluster 8 ft. Pack, 37-3/4 in. 4 IN. X 4 IN. POSTS 66462 Oxford Line Post Stair 4 in. x 4 in. x 51-1/2 in. Oxford End Post Stair 4 in. x 4 in. x 51-1/2 in. 66463 66568 Oxford Inground End Post Stair 4 in. x 4 in. x 75 in. 649552 Blank Post 4 x 4 x 52 Oxford Flat to Stair Corner Post Left 4 x 4 x 44 64641L 64641R Oxford Flat to Stair Corner Post Right 4 x 4 x 44 64642 Oxford Flat to Stair Line Post 4 x 4 x 44 POST CAPS (not available in all colors) 70409 Gothic Cap Ext 4 in. x 4 in. 70411 Flat Cap Int 4 in. x 4 in. 70492 Ball Cap 4 in. x 4 in. 70414 Flat Cap Ext 4 in. x 4 in. 70426 New England Cap 4 in. x 4 in. POST SUPPORT KITS Post Support Kit (Concrete), Stair 48 in. Height 71452 71457 Post Support Kit (Wood), Stair 54 in. Height OPTIONAL/EXTRA MATERIAL 70401 Post Base Trim Cover 4 in. x 4 in. (2 pc) 71349 Oxford T-Rail Rail Mount Bracket 4-Pack, Stair 70450 Textured Finish Decorative Post Trim 4 in. x 4 in.

TRANSITION POST OPTIONS



FLAT TO STAIR CORNER POST TOP VIEW



TOP RAIL

2" x 4" x 71-1/2" (6' WIDE) 2" x 4" x 95-1/2" (8' WIDE) with aluminum channel.

BOTTOM RAIL

2" x 4" x 71-1/2" (6' WIDE) 2" x 4" x 95-1/2" (8' WIDE) with aluminum channel.

PICKETS

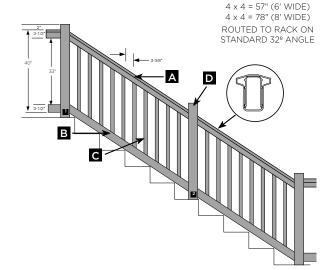
11 pieces of 1-1/4" x 1-1/4" x 37-3/4" per 6' section. 15 pieces of 1-1/4" x 1-1/4" x 37-3/4" per 8' section.

D POST

4" x 4" x 51-1/2"

1 FLAT TO STAIR - line post, corner post.

2 STAIR/STEP - line post, end post.




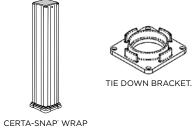
POST CENTERS

		For colors, add color letters to item number: Almond (AL), Clay (C).
OLIANITIES (	PRODUCT	DECORIDATION
QUANTITY		DESCRIPTION
COLONIAL 4		CH POST (White, Almond)
COLLABE E INI	73020	Colonial Porch Post 4 in. x 4 in. x 108 in.
SQUARE 5 IN		POST (White, Almond, Clay)
COLONIAL	73019	Square Porch Post 5 in. x 5 in. x 108 in.
COLUMIAL 5	73017	Colonial Porch Post 5 in. x 5 in. x 108 in.
ACCESSORIE		Colonial Forch Fost 3 III. X 3 III. X 100 III.
ACCESSORIE	70480	Porch Post 4 in. x 4 in. Trim (4 pc)
	70407	Porch Post 5 in. x 5 in. Trim (4 pc)
CERTA-SNAP		udes 4 post wrap panels and 4 corner trims) White only
OLIVITY OF U	239001	Certa-SnapWrap 4 in. x 4 in. x 120 in. Kit (price is per kit) Box Qty 4 Kits
	239002	Certa-SnapWrap 6 in. x 6 in. x 120 in. Kit (price is per kit) Box Qty 2 Kits
Note: 4 in. x 4		in. kits must be purchased in full box quantities.
CERTA-SNAP	WRAP BASE TR	IMS - SOLD SEPARATELY FROM KITS
	70489	Certa-Snap Wrap 4 in. x 4 in. Trim Box Qty 80
	70497	Certa-Snap Wrap 6 in. x 6 in. Trim Box Qty: 40
8in. TAPERED	PORCH COLUN	1N
·	73030	8 in. x 108 in. Round Column Tapered with Mounting Plates (White only)
	73035	Cap/Base Trim Set with Hardware - 8 in. Round Column Tapered (White only)
Note: For con	nplete post, orde	er both Column and Trim set.
10 IN TARE	DED DODGU C	OL LIMAL
IO IN. TAPE	RED PORCH C 73031	
	73031	10 in. x 108 in. Round Column Tapered with Mounting Plates (White only)
Noto, For con		Cap/Base Trim Set with Hardware - 10 in. Round Column Tapered (White only)
	D PORCH COL	er both Column and Trim set.
O III. KOOIII	73032	8 in. x 108 in. Round Column Non-Tapered with Mounting Plates (White only)
	73036	Cap/Base Trim Set with Hardware - 8 in. Round Column Non-Tapered (White only)
Note: For con		er both Column and Trim set.
	RE PORCH CO	
	73033	8 in. x 8 in. x 108 in. Square Column with Mounting Plates (White only)
	73038	Cap/Base Trim Set with Hardware - 8 in. Square Column (White only)
Note: For con	nplete post, orde	er both Column and Trim set.
DECORATIV	'E POST SLEE'	√E
	73046	Decorative Porch Post Cover 6 in. x 6 in. x 120 in.
	73047	Pyramid Post Cap 6 in. x 6 in.
	73048	4 Piece Post Sleeve Trim 6 in. x 6 in. (required when using post surface mount, requires field



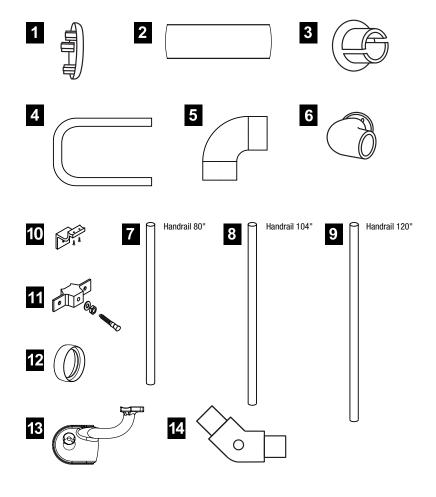
cutting)





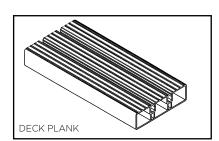
For Black, add (BK) to item number.

	PRODUCT	
QUANTITY	NUMBER	DESCRIPTION
	74028	RLG Handrail Bracket ASSY (10)
	74029	RLG Handrail EZ Post Attach (11)
	74083	RLG Handrail 180-Degree End Loop (4)
	74084	RLG Handrail 90-Degree CR (5)
	74085	RLG Handrail 90-Degree Post Return (6)
	74080	80 in. Aluminum Handrail (7)
	74104	104 in. Aluminum Handrail (8)
	74120	120 in. Aluminum Handrail (9)
	74089	End Cap (1)
	74081	Straight Wall Return (3)
	74070	Handrail Straight Joiner (2)
	74069	Handrail Joint Ring (12)
	74071	Handrail Inside Corner Bracket (13)
	74088	RLG Aluminum External Joiner (14)

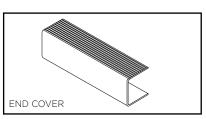


SPACING OF BRACKETS SHOULD BE A MAXIMUM OF 6' ON CENTER

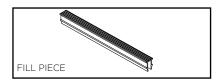
		Tor colors, and color letters to item number. Almond (AL), Grey (O).
	PRODUCT	
QUANTITY	NUMBER	DESCRIPTION
DECK PLAN	K 1-1/2 IN. X 5	-1/2 IN.
	119145	Deck Plank x 145 in. (12 ft.)
	119193	Deck Plank x 193 in. (16 ft.) Minimum order quantity of 25
	119241	Deck Plank x 241 in. (20 ft.)
	70781P	Deck Screw #8 x 2-1/2 in. (order approx. 15 per 10 ft. of lineal plank) Qty: 100
	70783P	Deck Screw #8 x 2-1/2 in. Stainless Steel Qty: 100
FILL PIECE		
	129145	Fill Piece x 145 in. (12 ft.)
	129193	Fill Piece x 193 in. (16 ft.)
	129241	Fill Piece x 241 in. (20 ft.)
END COVER	(C-SHAPED)	
	139144	End Cover x 144 in. (12 ft.)
	70820P	End Cover Fastener (25 pc) order approx. 1 per lineal foot
FASCIA PRO	DUCTS	
	359096	Picket 7/8 in. x 6 in. x 96 in. Ribbed
	349096	Picket 7/8 in. x 3 in. x 96 in.
	319096	Picket 7/8 in. x 1-1/2 in. x 96 in.
	70787P	#8 x 1-1/2 in. Stainless Steel Screw Qty: 100
	70792P	Snap Cap Washer Qty: 100
	70793P	Snap Cap Qty: 100
	70822P	3/4 in. Rail Plug Qty: 25



20' deck plank available in pallet quantity only as part of a full or 1/2 truckload of Bufftech products.



Can be scored & cut to form L-channel for trim



### Estimated Material Cost Per Lineal Foot

You Should Know

This is a guideline only. It should be used as a reference and as an aid in selling CertainTeed EverNew Decking.

Formula

- 1. Calculate square footage of surface to cover with deck plank.
- 2. Multiply square footage x 2.18 to determine linear feet of **deck plank** required.
- 3. Multiply linear feet of plank x 2 to determine linear feet of **fill piece** required.
- 4. Measure linear footage of open ended plank to determine linear feet of **end cover** required.

A T T L L		
AIIN.		
~: : : · ·	 	 

## Bufftech<sup>®</sup> Order Form

		_		Oraci i o								
CUSTOMER NO				BUFFTECH ORDER NO								
BILL TO				SHIP TO								
PHONE				PHONE								
FAX				TAG JOB NAME								
ORDER DATE				CUSTOMER P.O. N	O							
CUSTOMER CONTA	ACT			PLEASE DE	LIVER ORDER UW	ILL PICK UP ORDER						
SHIP INSTRUCTION	IS											
SHIP WITH												
STYLE		HEIGHT		POST CAP	COLOF	8						
OPT. STEEL IN TOP												
DOUBLE DRIVE GA												
OPT. ALUMINUM:	Y	N										
ITEM NO.	COLOR	QTY	ITEM	DESCRIPTION	UNIT PRICE	EXT. AMOUNT						
					ORDER TOTAL							
COMMENTS:												
			LTLS		CSPU PAYMENT TERM FREIGHT TERMS: PPA							

ATTN:									

TOTAL FOOTAGE \_\_\_\_

## Request for Material Estimate

QUOTATI	ON DATE_		CC	MPANY					
CONTAC	Γ						STATE		ZIP CODE
PHONE _				FAX					
FENCE:									
RESIDEN	TIAL:								
STYLE			HEI	GHT	COLOR		P(	OST CAP_	
		GATE KIT	PI	REASSEMBLE					
		L	3 RAIL	4 R/					
	RAILS:	1-1/2 x 5-1/2 _		2 x 6	COLOR				
	GATES:	SINGLE	DOU	BLE					
RAILING:	STYLE			HEIGHT	(				
	POST CAF	o	POST TRIM _						
	BALUSTE	R STYLE	BRAC	KETED	ROU	TED			
	MOUNTIN	IG METHOD: S	LEEVE OVER W	/OOD	CONCI	RETE	WC	OOD	
					OUT				
				LAI	OUT				

ATTN:									

## Request for Deck Estimate

DATE	COMPANY		
CONTACT		STATE	ZIP CODE
PHONE	FAX		
REQUIRED INFORMATION			
1. COLOR OF DECKING: WHITE	GREY ALMOND (CIRCLE CHOICE)		
2. DIRECTION OF FLOOR JOIST	<b>S</b> (PLEASE DEMONSTRATE WITH ARROWS ON	YOUR SKETCH)	
3. ANY STEPS? Y N (CIRCLE	CHOICE) HOW MANY? WIDTH OF STI	EP	

4. RELATIONSHIP OF ATTACHED BUILDINGS TO THE DECK (IF ANY, PLEASE DEMONSTRATE)

5. IS FASCIA COVER REQUIRED? Y N (CIRCLE CHOICE)

6. HEIGHT OF REQUIRED FASCIA BOARD \_\_\_\_\_

#### **DECK LAYOUT**

#### **SPECIAL NOTES**

- For quote purposes only, 12' or 16' planks are used.
- Decking must be laid in the opposite direction or diagonally to the direction of the joists.
- Deck screws required approx. 1-1/2 per linear foot and are sold in 100/pack.
- Standard deck screws are galvanized. Please specify if stainless are desired.
- Fill pieces required are 2 per length plank.
- End covers are quoted for exposed cut edges only.
- End cover fasteners required are 1 per linear foot of end cover.

# Bufftech®

Extruded Products 800-333-0569 Molded Products 866-648-9336 www.bufftech.com





