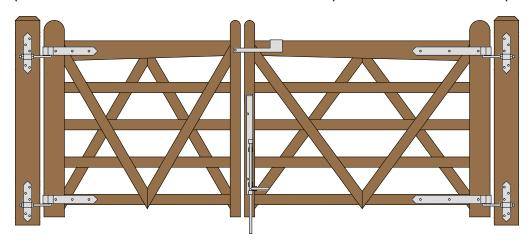
DOUBLE "V" RAIL GATE PLANDouble Gate Configuration - Tapered Top Rail

(4' & 5' FOOT WIDE 48" HIGH GATES) REAR EYE HINGES (Product Codes #8324) GATE HUNG BETWEEN POSTS



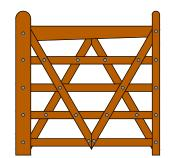
Distance between gate and hinge post	Α
Width of Left Gate	В
Distance between gates	С
Width of Right Gate	D
Distance between gate and hinge post	Е
Total distance between posts	F

Hardware Required										
	Galvanized Finish	Black Powder Coat over Galvanized Finish	R	Rear Eye Hinge Advantages						
Hinge Sets	1 of 8324-S122 and 1 of 8324-S182	1 of 8324-S12P and 1 of 8324-S18P		Opens 180 degrees						
Fasteners included with double strap	Two Sets Includes			Incredible amount of adjustment						
hinges - Mounting plate fasteners sold	two 12" double strap (8324-122 or 8324-12SP) & two 18" double strap(8324-182 or 8324-18SP)				Easy operation & Very Strong					
seperately**	four mounting plate with 8" adjustable threaded pins(8256-342 or 8256-34P)			Minimal distance between						
Cane Bolt (Vertical)	1 or 2 of 5000-242*	1 or 2 of 5000-24SP*		gate and post						
Fasteners included with latches	Central Latch Options		Dimensions (feet and inches)							
		Central Laten Options		В	С	D	Е	F		
Throw Over Gate Loop	4200-032	4200-03SP	1"	4'	1"	5'	1"	9' 3"		
Slide Bolt Latch (Flush/ Jamb Mount)	5002-L122	5002-L12SP	1"	4'	1"	5'	1"	9' 3"		
Lumber Required										
Posts	2 of 8' x 6" x6" (usually dressed out at									
Rails, Stiles (uprig	hts) and Diagonals made from full 1" th	hick by 5.5" wide lumber (commonly stocked decking materi	al or ro	ough c	ut lun	nber)				
Top Rails (tapered)	3 of 10' x 1" x 5.5" (cut to 3 x 5.5" x 4' and 3 x 5.5" x 5')									
Rails	2 of 10' x 1" x 5.5" (cut to 4 x 2.5" x 4' and 4 x 2.5" x 5')									
Stiles	3 of 8' x 1" x 5.5" (4 x 5" x 4' for hinge sides and 4 x 2.5" x 4' for latch sides)									
Diagonals	2 of 8' x 1" x 5.5" (cut to 2.5" x 4')									
Filler blocks for bottom hinge	use off cuts from other pieces for all fil	ller blocks								
		Fasteners Required								
2 of FP-DoubleV- Fastener Pack	for Double V Gate Build (One pack inc	cludes: 14 of 3.5" and 15 of 2.5" Carriage bolts, washers and	l nut &	40 of	1.75"	wood	screw	rs)		
**Mounting Plate Fasteners - 20	of 3/8" carriage bolts that are 1" longer	than thickness of gate post (preferred) or 20 of 3/8" lag bolt	s (min	imum	of 4" I	ong)				
*One 24" Cane Bolt (5000-242 or	5000-24SP) is required for central state	bility. Two are needed if you require a means of keeping th	e gate	s ope	n.					

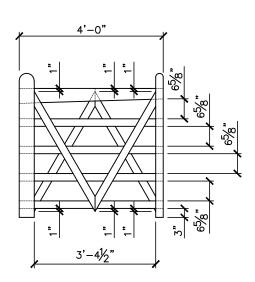
SNUG COTTAGE HARDWARE

Download includes this materials list, component cutting and layout sheet, tips on installing gate posts, and detailed instructions.

For a complete listing of our free gate plans and gate layouts visit hooverfence.com.



4' DOUBLE 'V' GATE



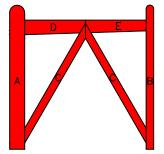
GATE DIMENSIONS

PROPERTY OF:

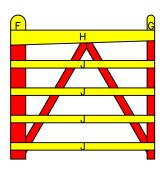
SNUG COTTAGE HARDWARE LLC MARYSVILLE MI. 48040 PRODUCT DESCRIPTION:

4' DOUBLE 'V' GATE

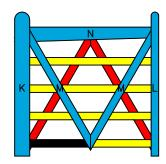
ALL DIMENSIONS ±0.125"



FIRST LAYER

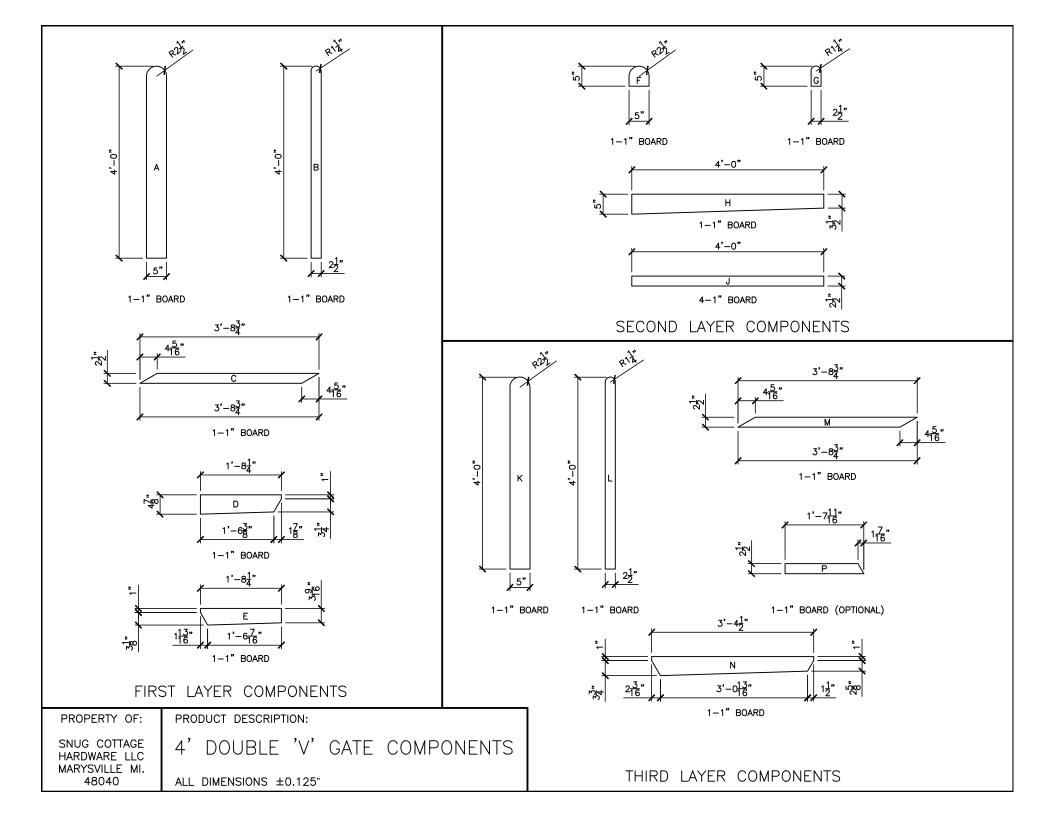


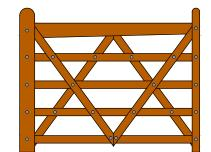
SECOND LAYER



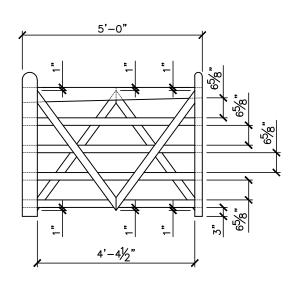
THIRD LAYER

BUILDING STEPS





5' DOUBLE 'V' GATE



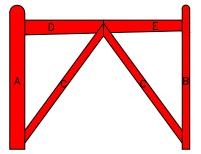
GATE DIMENSIONS

PROPERTY OF:

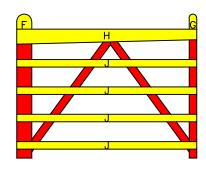
SNUG COTTAGE HARDWARE LLC MARYSVILLE MI. 48040 PRODUCT DESCRIPTION:

5' DOUBLE 'V' GATE

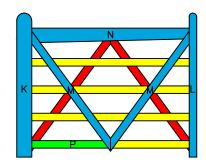
ALL DIMENSIONS ±0.125"



FIRST LAYER



SECOND LAYER



THIRD LAYER

BUILDING STEPS

