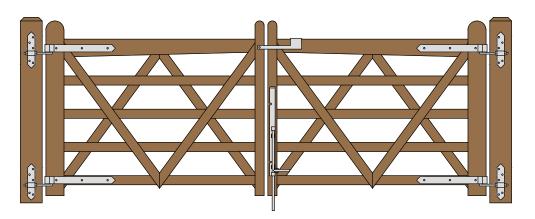
## DOUBLE "V" RAIL GATE PLAN Double Gate Configuration - Tapered Top Rail

(5' & 5' FOOT WIDE 48" HIGH GATES) **REAR EYE HINGES** (Product Codes #8324) **GATE HUNG BETWEEN POSTS** 



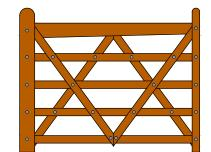
Distance between gate and hinge post	Α
Width of Left Gate	В
Distance between gates	С
Width of Right Gate	D
Distance between gate and hinge post	E
Total distance between posts	F

		Hardware Required							
	Galvanized Finish	Black Powder Coat over Galvanized Finish	R	Rear Eye Hinge Advantages					
Hinge Sets	2 of 8324-S182	2 of 8324-S18P		Opens 180 degrees					
Fasteners included with double strap	Two Sets Includes			Incredible amount of adjustment					
hinges - Mounting plate fasteners sold	four 18" double strap (8324-182 or 8324-18SP)			Easy operation & Very Strong					
seperately**	four mounting plate with 8" adjustable threaded pins(8256-342 or 8256-34P)			Minimal distance between					
Cane Bolt (Vertical)	1 or 2 of 5000-242*	1 or 2 of 5000-24SP*		gate and post					
Fasteners included with latches	Central Latch Options		Dimensions (feet and inches)						
		Central Later Options		В	C	D	Е	F	
Throw Over Gate Loop	4200-032	4200-03SP	1"	5'	1"	5'	1"	10' 3"	
Slide Bolt Latch (Flush/ Jamb Mount)	5002-L122	5002-L12SP	1"	5'	1"	5'	1"	10' 3"	
Lumber Required									
Posts 2 of 8' x 6" x6" (usually dressed out at 5.5" x 5.5")									
Rails, Stiles (uprig	, ,	ick by 5.5" wide lumber (commonly stocked decking mater	ial or re	ough c	ut lun	nber)			
Top Rails (tapered)	3 of 10' x 1" x 5.5" (cut to 5.5" x 5')								
Rails	2 of 10' x 1" x 5.5" (cut to 2.5" x 5')								
Stiles	3 of 8' x 1" x 5.5" (4 x 5" x 4' for hinge sides and 4 x 2.5" x 4' for latch sides)								
Diagonals	2 of 8' x 1" x 5.5" (cut to 2.5" x 4')								
Filler blocks for bottom hinge	use off cuts from other pieces for all fill	er blocks							
		Fasteners Required							
2 of FP-DoubleV Fastener Pack	for Double V Gate Build (One pack inclu	udes: 14 of 3.5" & 15 of 2.5" carriage bolts with washers an	d nuts	& 40 c	f 1.75	oow "ö	d scre	ŧws)	
•		than thickness of gate post (preferred) or 20 of 3/8" lag bolt				ong)			
*One 24" Cane Bolt (5000-242 or	r 5000-24SP) is required for central stab	pility. Two are needed if you require a means of keeping the	ne gate	s oper	າ.				

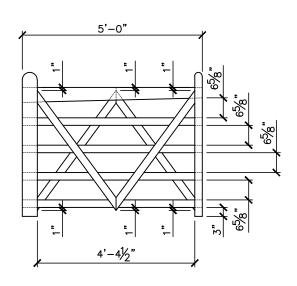
## **SNUG COTTAGE HARDWARE**

Download includes this materials list, component cutting and layout sheet, tips on installing gate posts, and detailed instructions.

For a complete listing of our free gate plans and gate layouts visit hooverfence.com.



5' DOUBLE 'V' GATE



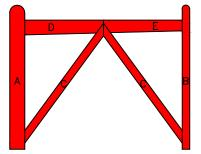
GATE DIMENSIONS

PROPERTY OF:

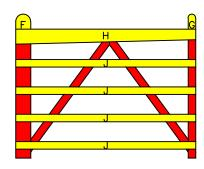
SNUG COTTAGE HARDWARE LLC MARYSVILLE MI. 48040 PRODUCT DESCRIPTION:

5' DOUBLE 'V' GATE

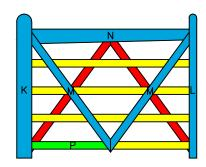
ALL DIMENSIONS ±0.125"



FIRST LAYER



SECOND LAYER



THIRD LAYER

BUILDING STEPS

