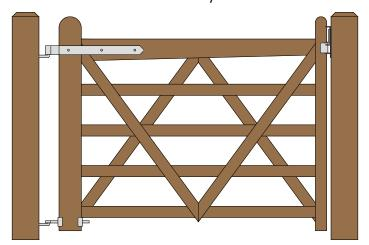
DOUBLE "V" RAIL GATE PLANSingle Gate Configuration - Tapered Top Rail

(5 FOOT WIDE 48" HIGH GATES) CENTRAL EYE HINGES (Product Codes #8312) GATE HUNG BETWEEN POSTS



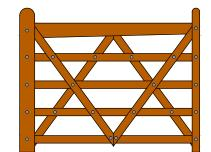
Distance between latch post and gate	Α
Width of Gate	В
Distance between gate and hinge post	С
Total distance between posts	D

		Hardware Required						
	Galvanized Finish	Black Powder Coat over Galvanized Finish	Centr	Central Eye Hinge Advantages				
Hinge Set	8312-S182	8312-S18P						
-	Set Includes			Opens both ways 100 degrees				
All fasteners are included	one 18 inch double strap (8312-482 or 8312-48SP)			Incredible amount of adjustment				
with the hardware sets	one adjustable bottom gate fitting (8250-002 or 8250-00P)		Easy operation					
	two 12" adjustable gate pin (8800-122 or 8800-12P)		Very strong					
	Central Latch Options		Dimensions (feet and inches)					
			Α	В	С	D		
Quick Catch (shown above)	4100-3SS	4100-3BSS	1.5"	5'	4.5"	5'-6"		
Spring Latch	8327-002	8327-00P	4"	5'	4.5"	5'-8.5"		
Slide Bolt Latch (Flush / Jamb Mount	5002-L122	5002-L12SP	1"	5'	4.5"	5'-5.5"		
		Lumber Required						
Posts	2 of 8' x 6" x6" (usually dressed out	at 5.5" x 5.5")						
Rails, Stiles(uprights) a	and Diagonal Braces made from full	1" thick by 5.5" wide lumber (commonly stocked decking n	naterial or	rough cı	ut lumbei	.)		
we then cut down wha	t we needed to the 2.5" width dimens	ion for most of the gate and in the process removed any p	refinished	, rounde	ed corner	S		
Top Rail(tapered)	3 of 5' x 1" x 5.5"							
Rails	1 of 10' x 1" x 5.5" (cut to 2.5" x 5')							
Stiles	3 of 4' x 1" x 5.5" (2 x 5" wide for the	e hinge side and 2 x 2.5" wide for the latch side)						
Diagonals	1 of 8' x 1" x 5.5" (cut to 2.5" x 4')							
Filler Pieces	use off cuts from other pieces for all	I filler pieces						
		Fasteners Required						
FP-DoubleV- Fastener Pack for D	Double V Gate Build (Includes 14 of 3	3.5" and 15 of 2.5" carriage bolts with nuts and washers &	40 of 1.75	" wood s	screws)			
Optional Hold Back - Use a 12"	Cabin Hook (4270-122 or 4270-12SI	P) if you require a means of keeping the gate open						

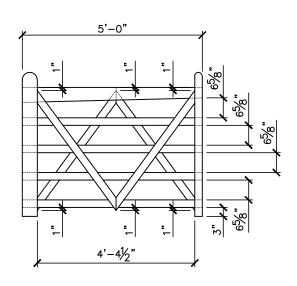
SNUG COTTAGE HARDWARE

Download includes this materials list, component cutting and layout sheet, tips on installing gate posts, and detailed instructions.

For a complete listing of our free gate plans and gate layouts visit hooverfence.com.



5' DOUBLE 'V' GATE



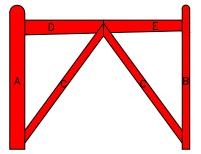
GATE DIMENSIONS

PROPERTY OF:

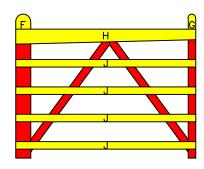
SNUG COTTAGE HARDWARE LLC MARYSVILLE MI. 48040 PRODUCT DESCRIPTION:

5' DOUBLE 'V' GATE

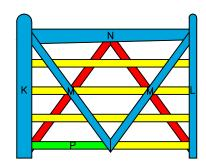
ALL DIMENSIONS ±0.125"



FIRST LAYER



SECOND LAYER



THIRD LAYER

BUILDING STEPS

