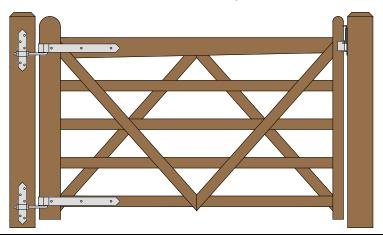
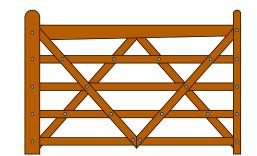
DOUBLE "V" RAIL GATE PLANSingle Gate Configuration - Tapered Top Rail

(6 FOOT WIDE 48" HIGH GATES) REAR EYE HINGES (Product Codes #8324) GATE HUNG BETWEEN POSTS

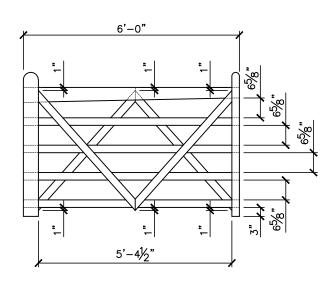


Distance between latch post and gate	Α
Width of Gate	В
Distance between gate and hinge post	С
Total distance between posts	D

		Hardware Required						
	Galvanized Finish	Black Powder Coat over Galvanized Finish	Rea	Rear Eye Hinge Advantages				
Hinge Set	8324-S182	8324-S18P		Opens 180 degrees				
	Hinge Set Includes		Incredible amount of adjustment					
	two 18 inch double strap (8324-182 or 8324-18SP)		Easy operation & very strong					
	two mounting plate with 8" adjustable threaded pins (8256-342 or 8256-34P)		Minimal space between gate and post					
Fasteners included with latches	Latch Options		Dimensions (feet and inches)					
			Α	В	C	D		
Quick Catch (shown above)	4100-3SS	4100-3BSS	1.5"	6'	1"	6' 2.5"		
Spring Latch	8327-002	8327-00P	4"	6'	1"	6' 5"		
Slide Bolt Latch (Flush/ Jamb Mount)	5002-L122	5002-L12SP	1"	6'	1"	6' 2"		
		Lumber Required	•	•	•			
Posts	2 of 8' x 6" x 6" (usually dressed ou	ıt at 5.5" x 5.5")						
Rails, Stiles (uprights) and Diago	onal Braces made from full 1" thick b	by 5.5" wide lumber (commonly stocked decking material	or rough cu	ıt lumbeı	r). We th	en cut down		
what we ne	ed to the 2.5" width dimension for me	ost of the gate and in the process remove any prefinished	d, rounded	corners.				
Top Rail (tapered)	3 of 6' x 1" x 5.5"							
Rails	1 of 12' x 1" x 5.5" (cut to 2.5" x 6')							
Stiles	3 of 4' x 1" x 5.5" (2 x 5" for hinge side and 2 x 2.5" for latch side)							
Diagonals	1 of 10' x 1" x 5.5" (cut to 2.5" x 5')							
Filler Blocks	use off cuts from other pieces for al	I filler pieces						
		Fasteners Required						
FP-DoubleV- Fastener Pack for D	Double V Gate Build (Includes 14 of 3	3.5" and 15 of 2.5" carriage bolts with nuts and washers 8	& 40 of 1.75	" wood s	screws)			
**Mounting Plate Fasteners - 10 c	of 3/8" carriage bolts that are 1" long	er than thickness of gate post (preferred) or 10 of 3/8" lag	g bolts (min	imum of	4" long)			
Optional Gate Hold Back - Use	a 12" Cabin Hook (4270-122 or 4270	0-12SP) if you require a means of keeping the gate open						
	<u> </u>	UIC COTTACE HARDWARE	_					



6' DOUBLE 'V' GATE



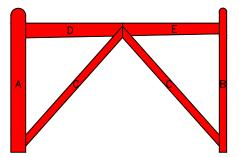
GATE DIMENSIONS

PROPERTY OF:

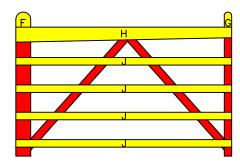
SNUG COTTAGE HARDWARE LLC MARYSVILLE MI. 48040 PRODUCT DESCRIPTION:

6' DOUBLE 'V' GATE

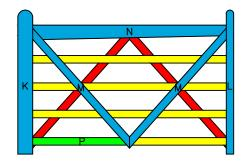
ALL DIMENSIONS ±0.125"



FIRST LAYER



SECOND LAYER



THIRD LAYER

BUILDING STEPS

