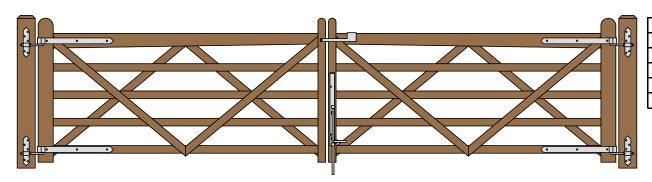
DOUBLE "V" RAIL GATE PLAN Double Gate Configuration - Tapered Top Rail

(8' & 8' FOOT WIDE 48" HIGH GATES) REAR EYE HINGES (Product Codes #8324) GATE HUNG BETWEEN POSTS



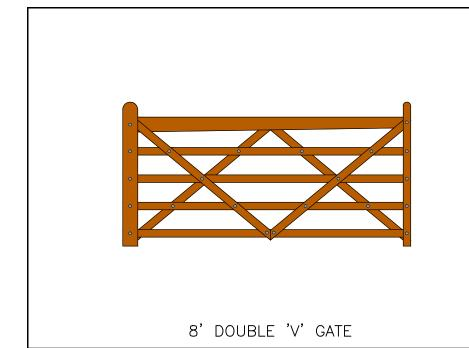
Distance between gate and hinge post	Α
Width of Left Gate	В
Distance between gates	С
Width of Right Gate	D
Distance between gate and hinge post	E
Total distance between posts	F

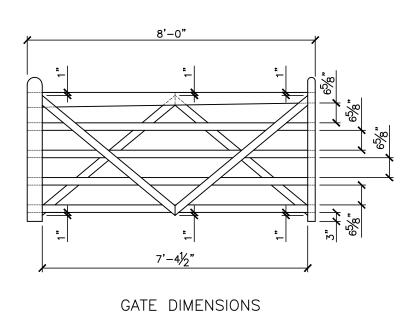
		Hardware Required							
	Galvanized Finish	Black Powder Coat over Galvanized Finish	R	Rear Eye Hinge Advantages					
Hinge Sets	2 of 8324-S242	2 of 8324-S24P		Opens 180 degrees					
Fasteners included with double strap	Two Sets Includes			Incredible amount of adjustment					
hinges - Mounting plate fasteners sold	four 24" double strap (8324-242 or 8324-24SP)			Easy operation & Very Strong					
seperately**	four mounting plate with 8" adjustable threaded pins(8256-342 or 8256-34P)			Minimal distance between					
Cane Bolt (Vertical)	1 or 2 of 5000-242*	1 or 2 of 5000-24SP*		gate and post					
Fasteners included with latches	Control Latab Ontions		Dimensions (feet and inches)						
		Central Latch Options		В	С	D	Е	F	
Throw Over Gate Loop	4200-032	4200-03SP	1"	8'	1"	8'	1"	16' 3"	
Slide Bolt Latch (Flush/ Jamb Mount	5002-L122	5002-L12SP	1"	8'	1"	8'	1"	16' 3"	
		Lumber Required							
Posts 2 of 8' x 6" x6" (usually dressed out at 5.5" x 5.5")									
Rails, Stiles (uprig	ghts) and Diagonals made from full 1" t	hick by 5.5" wide lumber (commonly stocked decking mater	ial or r	ough c	ut lun	nber)			
Top Rails (tapered)	6 of 8' x 1" x 5.5" (cut to 5.5" x 8')								
Rails	4 of 8' x 1" x 5.5" (cut to 2.5" x 8')								
Stiles	3 of 8' x 1" x 5.5" (4 x 5" x 4' for hinge sides and 4 x 2.5" x 4' for latch sides)								
Diagonals	2 of 10' x 1" x 5.5" (cut to 2.5" x 5')								
Filler blocks for bottom hinge	use off cuts from other pieces for all filler blocks								
		Fasteners Required							
2 of FP-DoubleV Fastener Pack	for Double V Gate Build (One pack inc	ludes: 14 of 3.5" & 15 of 2.5" carriage bolts with washers an	d nuts	& 40 (of 1.7	5" woo	d scre	:ws)	
		than thickness of gate post (preferred) or 20 of 3/8" lag bold				long)			
*One 24" Cane Bolt (5000-242 o	r 5000-24SP) is required for central sta	ability. Two are needed if you require a means of keeping the	ne gate	es ope	n.				

SNUG COTTAGE HARDWARE

Download includes this materials list, component cutting and layout sheet, tips on installing gate posts, and detailed instructions.

For a complete listing of our free gate plans and gate layouts visit hooverfence.com.



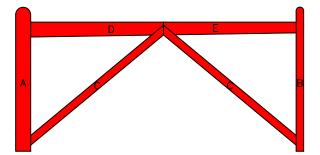


PROPERTY OF:

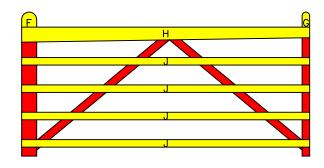
SNUG COTTAGE HARDWARE LLC MARYSVILLE MI. 48040 PRODUCT DESCRIPTION:

8' DOUBLE 'V' GATE

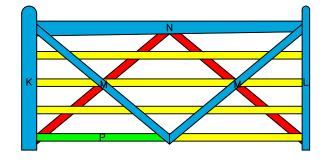
ALL DIMENSIONS ±0.125"



FIRST LAYER



SECOND LAYER



THIRD LAYER

BUILDING STEPS

