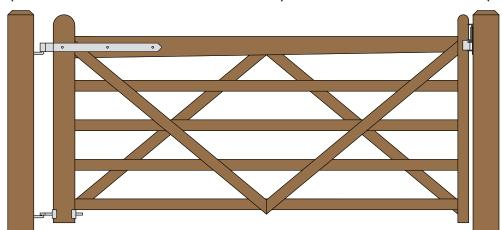
DOUBLE "V" RAIL GATE PLANSingle Gate Configuration - Tapered Top Rail

(8 FOOT WIDE 48" HIGH GATES) CENTRAL EYE HINGES (Product Codes #8312) GATE HUNG BETWEEN POSTS



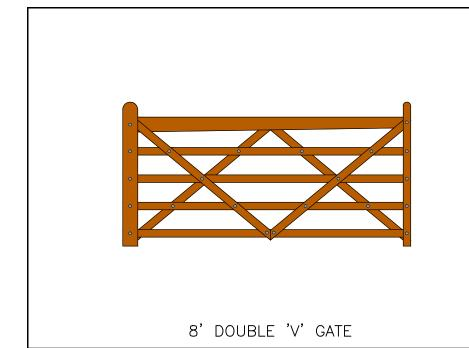
Distance between latch post and gate	Α
Width of Gate	В
Distance between gate and hinge post	С
Total distance between posts	D

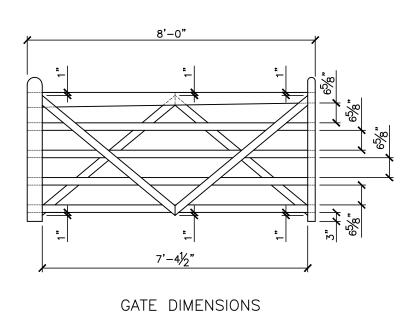
		Hardware Required					
	Galvanized Finish	Black Powder Coat over Galvanized Finish	Central Eye Hinge Advantages				
Hinge Set	8312-S242	8312-S24P		1			
	Set Includes		Opens both ways 100 degrees				
All fasteners are included	one 24 inch double strap (8312-542 or 8312-54SP)			Incredible amount of adjustment			
with the hardware sets	one adjustable bottom gate fitting (8250-002 or 8250-00P)		Easy operation				
	two 12" adjustable gate pin (8800-12		Very strong				
	Central Latch Options		Dimensions (feet and inches)				
			Α	В	С	D	
Quick Catch (shown above)	4100-3SS	4100-3BSS	1.5"	8'	4.5"	8'-6"	
Spring Latch	8327-002	8327-00P	4"	8'	4.5"	8'-8.5"	
Slide Bolt Latch (Flush/ Jamb Mount)	5002-L122	5002-L12SP	1"	8'	4.5"	8'-5.5"	
***Irish Gate Latch	8328-002	8328-00SP	1"	8'	4.5"	8'-5.5"	
		Lumber Required					
Posts	2 of 8' x 6" x6" (usually dressed out	at 5.5" x 5.5")					
Rails, Stiles(uprights)	and Diagonal Braces made from full	1" thick by 5.5" wide lumber (commonly stocked decking	material or	rough c	ut lumber	.)	
we then cut down wha	t we needed to the 2.5" width dimens	sion for most of the gate and in the process removed any	prefinished	, rounde	d corner	s	
Top Rail(tapered)	3 of 8' x 1" x 5.5"						
Rails	2 of 8' x 1" x 5.5" (cut to 2.5" x 8')						
Stiles	3 of 4' x 1" x 5.5" (2 x 5" wide for the	e hinge side and 2 x 2.5" wide for the latch side)					
Diagonals	1 of 10' x 1" x 5.5" (cut to 2.5" x 5')						
Filler Pieces	use off cuts from other pieces for all	I filler pieces					
		Fasteners Required					
		3.5" and 15 of 2.5" carriage bolts with nuts and washers 8	k 40 of 1.75	" wood :	screws)		
Optional Hold Back - Use a 12"	Cabin Hook (4270-122 or 4270-12SI	P) if you require a means of keeping the gate open					
*** - In order to use the Irish Gate	Latch on this gate with its 2.5" stile	you will need to cut 2" off the latch bolt - a great option bu	t extra work	for the	gate buil	der	

SNUG COTTAGE HARDWARE

Download includes this materials list, component cutting and layout sheet, tips on installing gate posts, and detailed instructions.

For a complete listing of our free gate plans and gate layouts visit hooverfence.com.



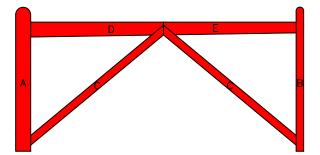


PROPERTY OF:

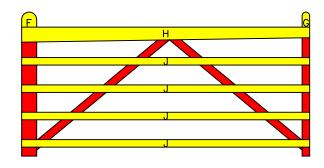
SNUG COTTAGE HARDWARE LLC MARYSVILLE MI. 48040 PRODUCT DESCRIPTION:

8' DOUBLE 'V' GATE

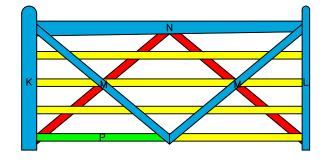
ALL DIMENSIONS ±0.125"



FIRST LAYER



SECOND LAYER



THIRD LAYER

BUILDING STEPS

