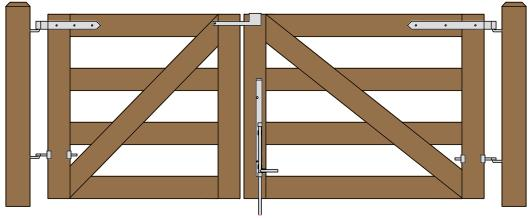
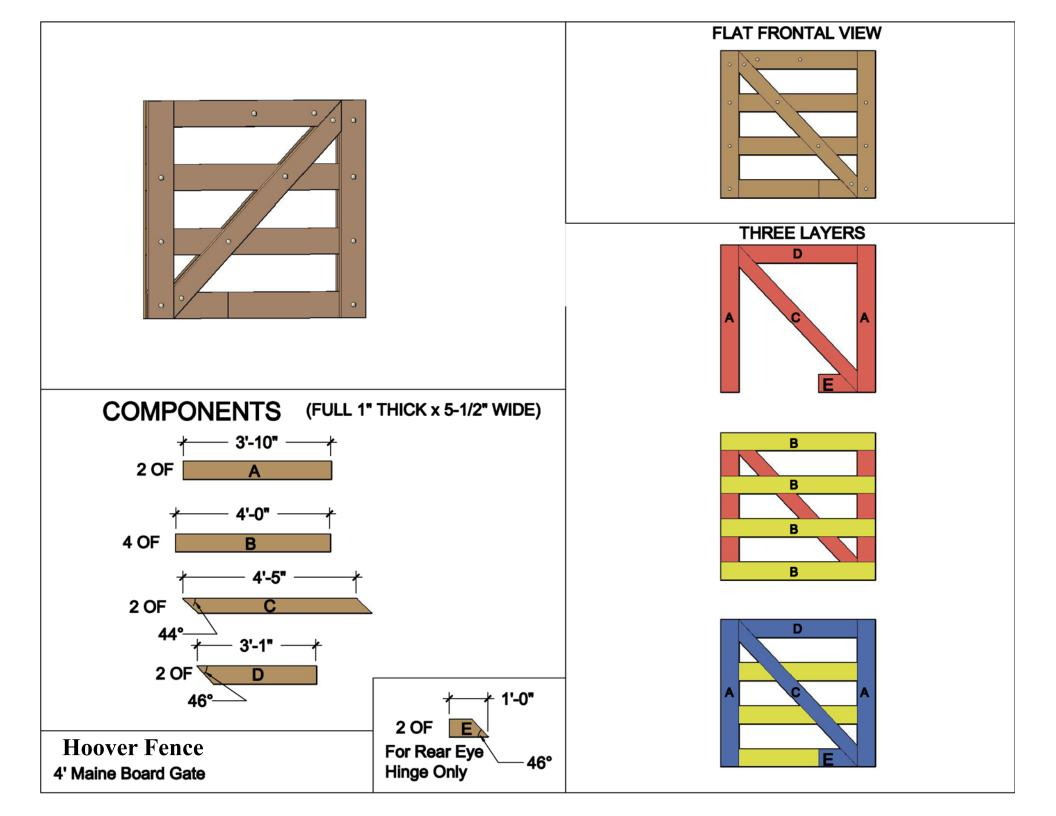
DOUBLE MAINE BOARD RAIL GATE (4 FOOT & 5 FOOT WIDE 46" HIGH GATES) CENTRAL EYE HINGES (Product Codes #8312) GATE HUNG BETWEEN POSTS

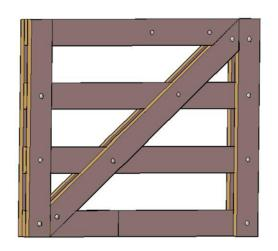


Distance between gate and hinge post	А
Width of Left Gate	В
Distance between gates	С
Width of Right Gate	D
Distance between gate and hinge post	Е
Total distance between posts	F

		Hardware Required						
	Galvanized Finish	Black Powder Coat over Galvanized Finish	Central Eye Hinge Advantages					
Hinge Sets	1 of 8312-S122 and 1 of 8312-S182	1 of 8312-S12P and 1 of 8312-S18P						
fasteners included		Two Sets Includes	Opens both ways 100 degrees					
with hardware	one 12" double strap (8312-422 or 831	12-42SP) & 1 one 18" double stap (8312-482 or 8312-48SP)	Inci	Incredible amount of adjustment				
	two adjustable bottom gate fitting (8250-002 or 8250-00P)			Easy operation Very strong				
	four 12" adjustable gate pin (8800-122 or 8800-12P)							
Cane Bolt (Vertical)	1 or 2 of 5000-242*	1 or 2 of 5000-24SP*						
Central Latch Options		Dimensions (feet and inches)						
		А	В	С	D	Е	F	
Throw Over Gate Loop	4200-032	4200-03SP	4.5"	4'	1"	5'	4.5"	9' 10"
Cane Bolt and Keep	5000-122 plus 5000-002	5000-12SP plus 5000-00SP	4.5"	4'	1"	5'	4.5"	9' 10"
		Lumber Required						
Posts	2 of 8' x 6" x6" (usually dressed out at	,						
Rails, Stiles	<u> </u>	II 1" thick by 5.5" wide lumber (commonly stocked decking ma	terial or r	ougl	n cut l	umbe	r)	
Rails	3 of 8' x 1" x 5.5" and 3 of 10' x 1" x 5.5"							
Stiles	4 of 8' x 1" x 5.5"							
Diagonals	1 of 10' x 1" x 5.5" and 1 of 12' x 1" x 5							
		Fasteners Required						
	x #8 wood screws (stainless preferred)							
	olts (hot dipped galvanized or stainless							
*One 24" Cane	Bolt (5000-242 or 5000-24SP) is requir	ed for central stability. Two are needed if you require a mear	ns of kee	ping	the ga	ates o	pen.	

Hoover Fence Company

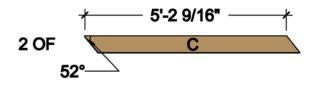


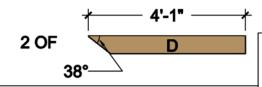


COMPONENTS (FULL 1" THICK x 5-1/2" WIDE)

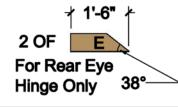




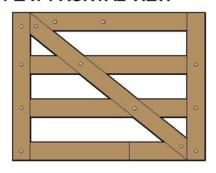




Hoover Fence Company 5' Maine Board Gate



FLAT FRONTAL VIEW



THREE LAYERS

