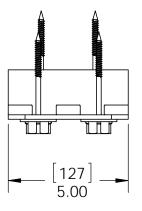
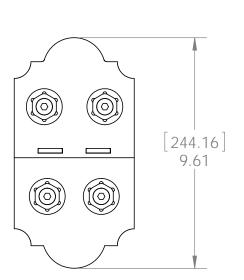
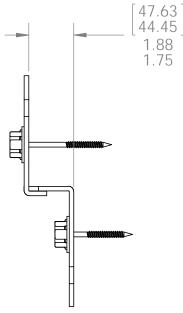


Product & Packaging Specs 6" Post to Beam

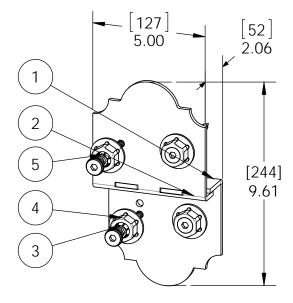
Item #: 56635







ITEM NO.	QTY.	PART NUMBER	DESCRIPTION
1	1	56610-11	Ledge, Post to Beam
2	1	56635-11	Plate, Top 6" Post to Beam
3	0.08	56626	OWT Timber Screw 2-3/4" 1 1/2" Hex
4	4	56621	1 1/2" Hex Cap Nut
5	2	56627	OWT Timber Screw 3-3/4"



kit contains 2 assemblies

Weight: 3.03 LBS

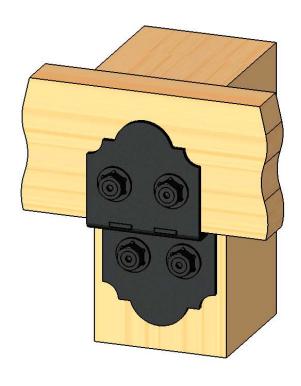
Scale: 1:4

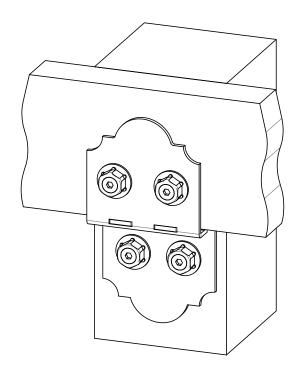
Last updated: 7/13/2015



Product & Packaging Specs 6" Post to Beam

Item #: Typical Installation & Basic Assembly





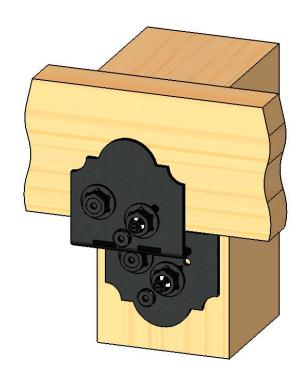
Scale: 1:4

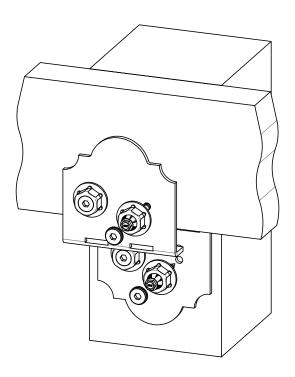
Last updated: 7/13/2015



Product & Packaging Specs 6" Post to Beam

Item #: Typical Installation & Basic Assembly





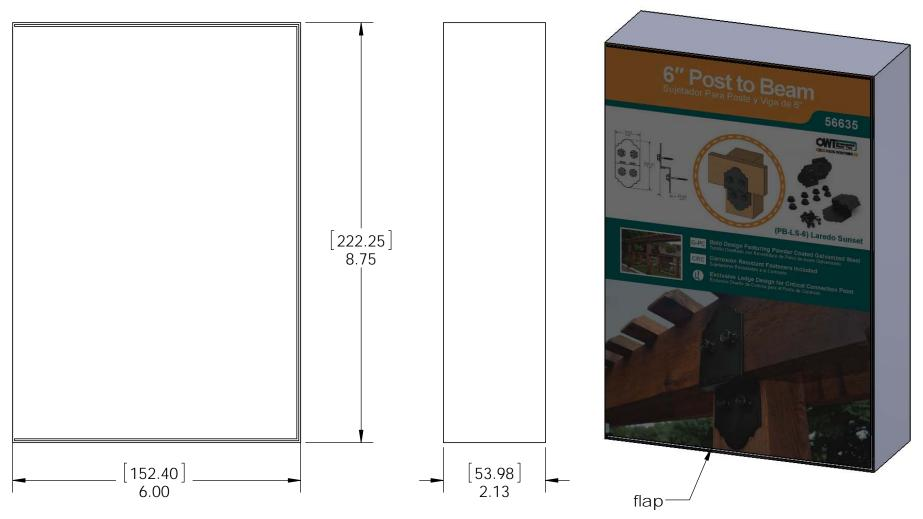
Scale: 1:4

Last updated: 7/13/2015



Box, Post to Beam

Item #: 56635 Box



Material: Corrugated Paper

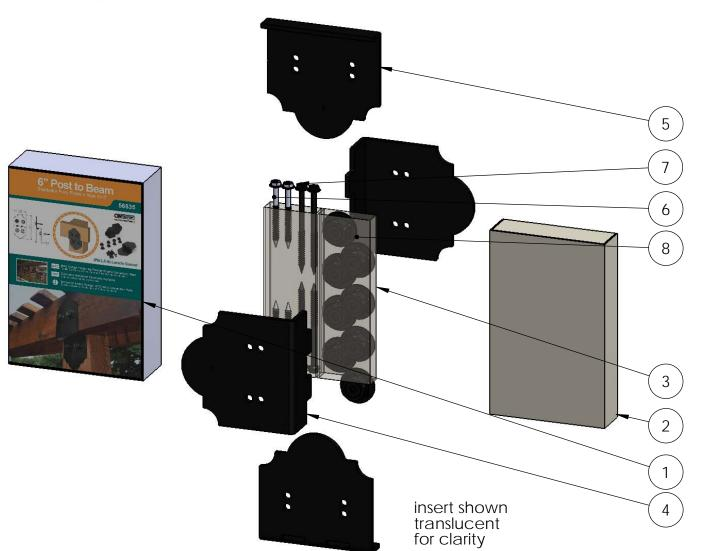
Finish: See Artwork Weight: 0.04 LBS

Scale: 1:2

Last updated: 7/13/2015



Product & Packaging Specs 56635 Packing Item #: Box packing



ITE	M D.	QTY.	PART NUMBFR	DESCRIPTION
1		1	56635 Box	Box, Post to Beam
2)	1	56637 Inner	Box, 56637 Inner
3	}	1	Box 56637 Inner Box Sleeve	Sleeve, Post to Beam Inner Box
4		2	56610-11	Ledge, Post to Beam
5		2	56635-11	Plate, Top 6" Post to Beam
6)	4	56626-10	OWT Timber Screw 2- 3/4 (70mm)
7	,	4	56627-10	OWI Timber Screw 3- 3/4 (95mm)
8	3	8	56621	1 1/2" ´ Hex Cap Nut

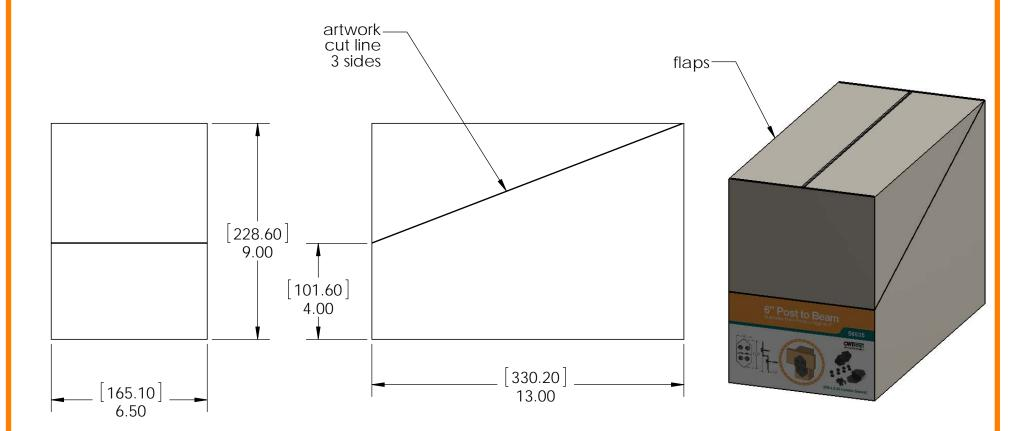
Weight: 6.03 LBS

Scale: 1:4

Last updated: 7/13/2015



Case, Post to Beam Box Item #: Case, Post to Beam Box



Material: Corrugated Paper

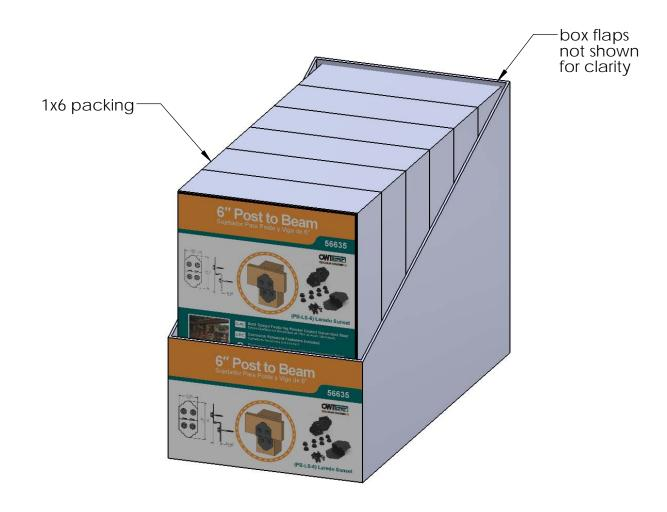
Finish: See artwork Weight: 0.19 LBS

Scale: 1:4

Last updated: 7/13/2015



56635 Packing
Item #: Case packing



Weight: 6.11 LBS

Scale: 1:3

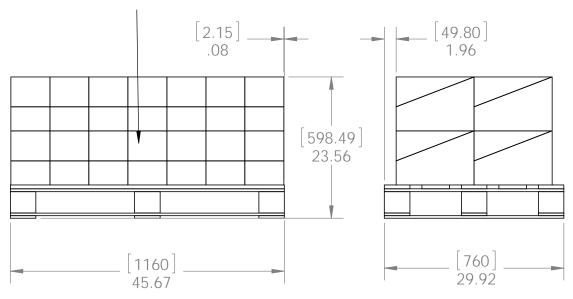
Last updated: 7/13/2015

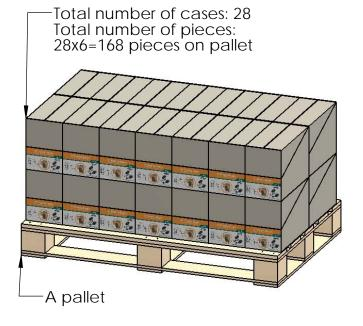


56635 Packing

Item #: Pallet packing









additional pallet packing instructions plywood on top layer strap to pallet

- clear wrap around boxes

Weight: 1187 LBS Scale: 1:16

Last updated: 7/13/2015