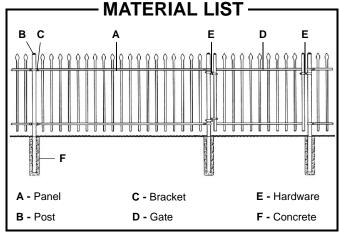

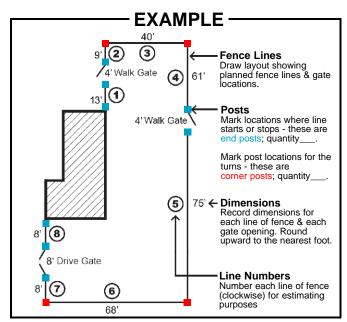
AMERISTAR MONTAGE ATF MATERIALS WORKSHEET

1-1 SKETCH FENCE PLAN

After reviewing the Material List and Example, sketch your fence plan and dimension the fence lines & gates on the Site Plan grid below.







1-2 ESTIMATE QUANTITIES NEEDED

PANEL CALCULATION

(Note: Round panel quantities up to nearest whole number)

Line Number	Length (In Feet)	Panel Quantity (Per Line)
EXAMPLE Fence Line 1 Above	13	÷8= 2
1		÷8=
2		÷ 8=
3		÷ 8=
4		÷ 8=
5		÷ 8=
6		÷ 8=
7		÷8=
8		÷ 8=
9		÷8=
10		÷ 8=
TO	ΓAL	

ITEM	ESTIMATING ACTIVITY	TOTALS
PANELS	Copy Total From Panel Calculation Above	
POSTS	Add Total Number of Panels + Total Number of Gates +1	
UNIVERSAL BRACKETS (sold individually)	Total Number of Corner Posts x 4 + Total Number of End Posts x 2 (Corner Posts x 6, End Posts x 3 for 3-Rail Style Fence)	
LINE BRACKETS (2 halves = 1 bracket)	Total Number of Panels x 2 (Panels x 3 for 3-Rail Style Fence)	
SINGLE GATES	Add Number of Single Gates	
DOUBLE GATES	Add Number of Double Gates	
HARDWARE KITS (for Single Gates)	Add Number of Single Gates	
HARDWARE KITS (for Single Gates)	Add Number of Double Gates	
CONCRETE MIX	Figure 1 Bag Per 2 Posts	
ZINC PRIMER	Figure 1 Can for Every 24 Panels	
TOUCH-UP	Figure 1 Can for Every 12 Panels	